

OBERDORFER PUMPS

A Gardner Denver Product

CENTRIFUGAL PUMPS

PLASTIC CENTRIFUGAL PUMP

CENTRIFUGAL PUMPS SERIES 142

PERFORMANCE



FEATURES

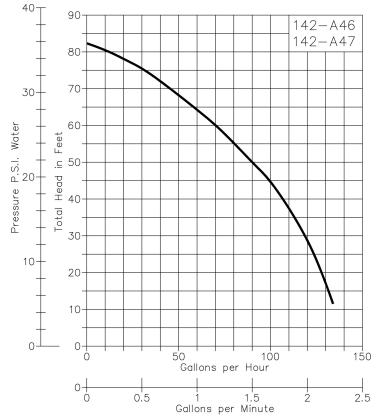
- Chemical resistant construction
- Body and Adapter made of non-metallic glass reinforced Nylon 6/6
- Impeller made of non-metallic glass reinforced PPS
- Mechanical Seal Type 6A carbon/ceramic faces, fluoroelastomer elastomers
- Barbed -Hose Connections
- Static Nitrile O-Ring body/adapter seal
- · Integrated Air Vent prevents loss of prime
- Compact and Lightweight
- Installation/Mounting Versatility port orientation
- Universal Open Drip Proof Motors with internal fan cooling, UL, CSA
- No 18 Wire leads 25" long
- Low amperage 120VAC, 240VAC (Optional: double insulation) and 12VDC versions.

DRIVE

One of the outstanding features of this pump is its compact A.C. or D.C. motor size. The motors are ODP with an internal cooling fan and are UL listed and is rated for continuous duty. Rotation is clockwise from shaft. 50 Hz is permitted. There is a #6-32 tapped hole ground connection provided on the end of metal framed motors.

LIQUIDS AND TEMPERATURE

Maximum fluid temperature is 200°F. Fluids must be compatible with fluoroelastomer seal elastomer. To promote long product life, assure that ambient air can circulate around the unit to prevent over-heating. Ground metal frame motors. There is a #6-32 tapped hole ground connection provided on the end of metal framed motors.



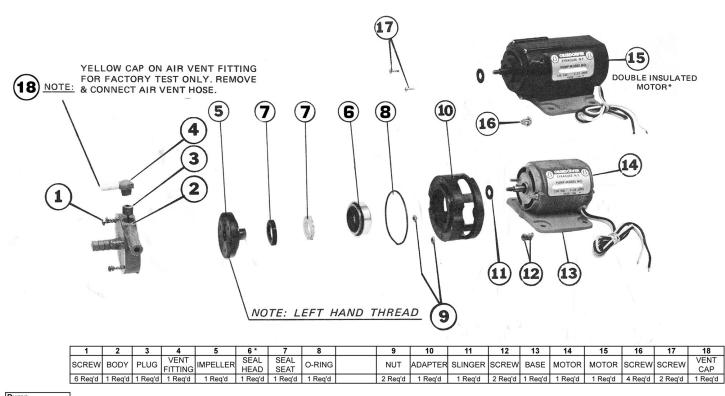
SUCTION LIFT

Prevent air trapping in plumbing lines by avoiding loops. Use air vent fitting connection to purge air. Though capable of pulling slight vacuum, the pump performs best under flooded suction conditions when located for gravity feed.

An optional air vent fitting prevents loss of prime that can occur due to entrapped air. It is factory installed with a disposable vent cap. Entrapped air can be encountered in applications where the liquid in the supply tank is completely exhausted. Air can be introduced to the system before the next tank filling.

For best results, configure and install pump with air vent near the top.

EXPLODED VIEW AND PARTS LIST



ump																		
42-	7819	7752	7835		9407	8174	807901	7818		8255	6651		8367					
42- 01 42- 02 42- 08 42- 12 42- 56	7819	7752	-	7799	9407	8174	807901	7818		8255	6651		8367					7879
42- 10	7819	7752		7799	9407	8174	807901	7818		8255	6651							7879
Moto	or																	
A44	l I								7823			7821		8370				
A46	6														8516	8450	9200	
A47	'														8517	8450	9200	
A91															2057	8450	9200	
A91															2057	8450	9200	

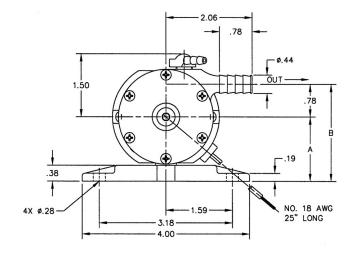
*adhesive used to mount seal head to adapter

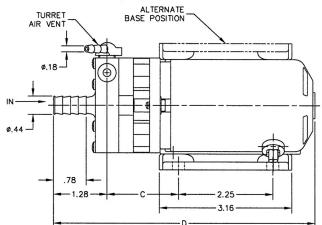
Adapter Kit * Impeller Kit

Repair Kits:	Kit #	
Complete Pump Repair Kit (less motor) *	11227	incl
Body Kit	11337	incl

Repair Kit (less motor) *	11227	includes items
	11337	includes items
	11228	includes items
	11178	includes items

1,2,3,4,5,6,7,8,9,10,11,17,18 1,2,3,4,8,18 1,6,8,9,10,11,17 5.7.8





	DIMENSIONS							
PUMP	A	В	С	D				
142-01A44	1.54	2.32	1.71	6.25				
142-01A46	1.67	2.45	2.74	7.16				
142-01A47	1.67	2.45	2.74	7.16				
142-01A91	1.67	2.45	2.74	7.16				

ADDITIONAL

