

Technical Data Sheet

CR.GC2.S.RCL

Glass Chiller - Double Door **Sliding Lid**

LH Service Compartment



- Adjustable runners to hold 14" x 17" or 14" x 14" glass baskets. (baskets not
- Aluminum framed, low energy, double glazed, toughened glass doors, are selfclosing and self-sealing to ensure ease of operation
- Full height, ergonomic door handle
- Full length, refrigeration system mounted on rear wall provides even, fan forced cooling and effective air temperature control
- Digital temperature controller for accurate and easy to read display
- Robust construction from 304 grade stainless steel with a No.4 finish
- Right hand or left hand service compartment options
- Lift off or sliding lid options
- Supplied with a service compartment for connection to a remote condenser unit to be supplied separately and connected by a qualified refrigeration contractor and electrician
- Condensate is to be plumbed to waste



Product Code:

CR = Culinaire Refrigerated GC2

= Glass Chiller - Double

Door

s = Sliding Lid RCL

= Remote Service Compartment - Left

Hand

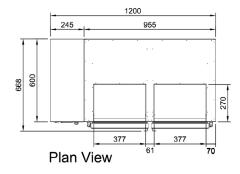
Technical Data:

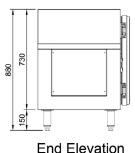
Dimensions: W x D x H: 1200 x 668 x 880 Cutout Dimensions: 2 x 377 x 270 * Remote Refrigeration 750 Watts -10°C SST Load: Refrigerant Type: R507 or 404A

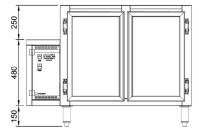
Pipe Connection Inlet 1/2" 1/4" Pipe Connection Outlet Total Connected Load: 0.9kW

Electrical Connection: 240V 1Ø + N + E

Note: Refrigeration load is calculated at the cabinet







Front Elevation



Due to continuous product research and development, the information contained herein is subject to change without notice



Tom Stoddart Pty Ltd. ABN 16 009690251 39 Forest Way, Karawatha 4117 Queensland Australia Tel: +61 7 3440 7600 Fax: +61 7 33441000 Web site: www.stoddart.com.au

