

Technical Data Sheet

CR.GC1.L.RCL.L

Glass Chiller - Single Door Lift Off Lid

LH Service Compartment - LH Hinged door

Product Information:

- Adjustable runners to hold 14" x 17" or 14" x 14" glass baskets. (baskets not included)
- Aluminum framed, low energy, double glazed, toughened glass doors, are selfclosing and self-sealing to ensure ease of operation
- Full height, ergonomic door handle
- Full length, refrigeration system mounted on rear wall provides even, fan forced cooling and effective air temperature control
- Digital temperature controller for accurate and easy to read display
- Robust construction from 304 grade stainless steel with a No.4 finish
- Right hand or left hand service compartment options
- · Right hand or left hand hinged door
- Lift off or sliding lid options
- Supplied with a service compartment for connection to a remote condenser unit to be supplied separately and connected by a qualified refrigeration contractor and electrician
- Condensate is to be plumbed to waste



Product Code:

RCL

CR = Culinaire Refrigerated
GC1 = Glass Chiller - Single

Glass Chiller - Single Door

= Lift off Lid

= Remote Service Compartment - Left

Hand

L = Left Hand Hinged

Technical Data:

Dimensions: W x D x H: 760 x 668 x 880

Cutout Dimensions: 375 x 437

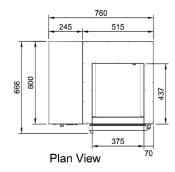
* Remote Refrigeration Load: -10°C SST

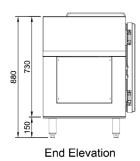
Refrigerant Type: R507 or 404A

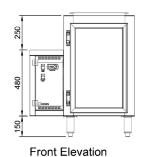
Pipe Connection Inlet 1/2"
Pipe Connection Outlet 1/4"
Total Connected Load: 0.4kW

Electrical Connection: 240V 1Ø + N + E

Note: Refrigeration load is calculated at the cabinet









Due to continuous product research and development, the information contained herein is subject to change without notice

