

Technical Data Sheet

CH.HCP.I.GDD.5

888888888888

Horizontal Pass Through Hot Cupboard

Heated

Island with 2 Tier Heated Gantry



- Unit comes complete with CH.HCP.U hot cupboard plus island bench top and 2 tier overhead heated gantry fully fitted and wired. Gantry is welded to bench top
- Adjustable digital temperature controller allows food to be held between +65°C to +90°C (food must be heated above 65°C before being placed in the hot cupboard)
- Hot cupboard features a fan forced heating system which offers energy efficiency, faster heat up times and even heat distribution
- Double skinned air insulated on all sides to minimise heat to external panels
- Supplied with 1 chrome plated steel wire shelf per door
- Top mounted easy glide doors to both sides that do not sit in a bottom track, eliminates dirt trap
- Gantry constructed from 304 grade stainless steel with a No.4 finish
- 2 tier overhead gantry comes in either single heated (GDB heat lamps to bottom level or GDT - heat lamps to top level) or double heated (GDD - heat lamps to top and bottom levels)
- · Overhead Quartz IR heat lamps provide heat and illumination to the product below
- Individual On/Off switches to operate bain marie and overhead gantry heat lamps
- Overhead heat lamps are fully adjustable via a solid-state voltage controller for accurate temperature selection
- Stainless steel work shelf fitted to fold down brackets can be added as an optional extra at the time of ordering. This item is factory fitted at the time of manufacture



Product Code:

CH = Culinaire Heated

HCP = Hot Cupboard - Pass Through

I = Island

GDD = Double Shelf Gantry -

2 Tier Heated

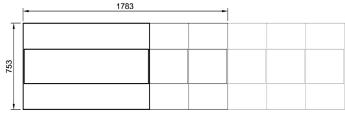
3 Modules

Optional Extras: Left Hand Controls

- Add .L to code (If Required, must be nominated at time of order) CH.HCP.I.GDD.L

Work Shelf

- Factory Fitted (If Required, must be nominated at time of order) CA.WS.5



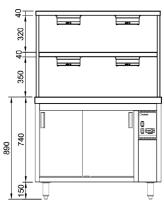
Plan View

Technical Data:

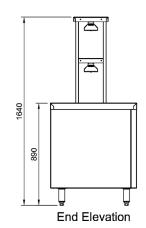
Dimensions: W x D x H: 1783 x 753 x 1640

Total Connected Load: 4.6kW

Electrical Connection: 240V 1Ø + N + E



Front Elevation





Due to continuous product research and development, the information contained herein is subject to change without notice

Manufactured By:

