Main Building: Total Exterior Area Above Grade 1263.09 sq ft



PREPARED: 2022/01/21

BEDROOM 14'9" x 8'8" 115 sq ft

PRIMARY 14'9" x 10'11" 153 sq ft

CLO

CLO



N

Main Building: Total Exterior Area Above Grade 1263.09 sq ft



Lower Level (Below Grade)

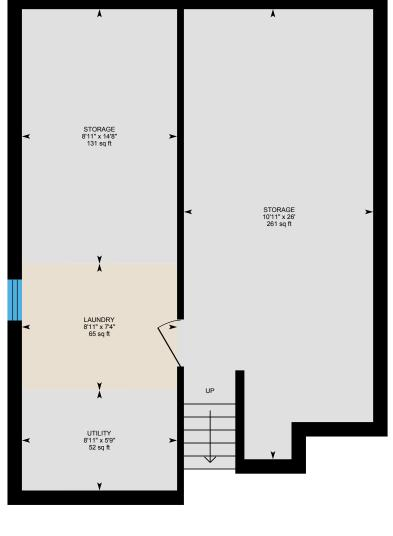
Exterior Area 511.00 sq ft

6

∎ ft

0


3





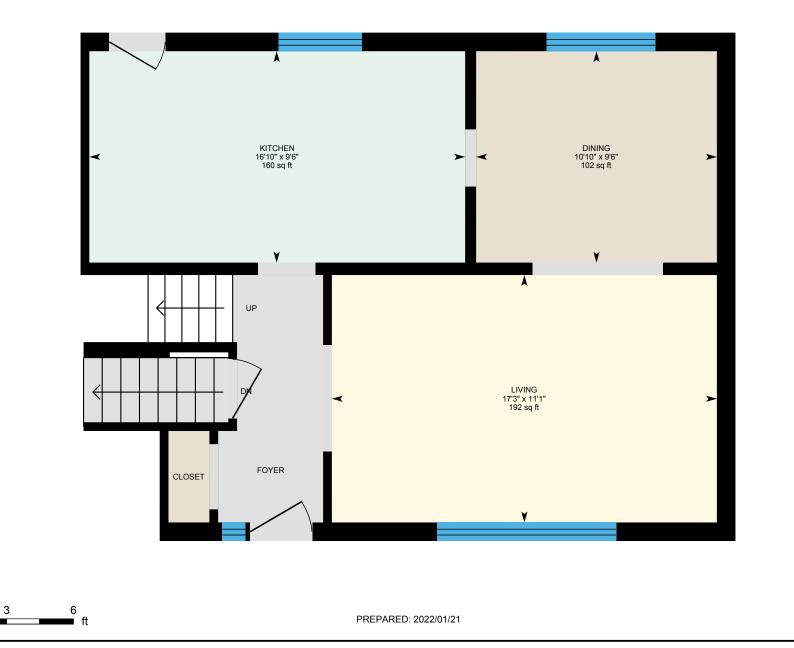
Lower Level 1 (Below Grade) Exterior Area 617.64 sq ft

PREPARED: 2022/01/21



⊡iGUIDE

Main FloorTotal Exterior Area 635.66 sq ftTotal Interior Area 557.56 sq ft





0

Upper Level Total Exterior Area 627.42 sq ft Total Interior Area 539.17 sq ft

DN CLO BEDROOM 14'9" x 8'8" 115 sq ft ٨ 4PC BATH 9'7" x 4'10" HALL 47 sq ft > CLO BEDROOM 9'7" x 11'1" 106 sq ft PRIMARY 14'9" x 10'11" 153 sq ft CLO CLO

0 2 4

PREPARED: 2022/01/21

Lower Level Total Exterior Area 511.00 sq ft Total Interior Area 452.85 sq ft





PREPARED: 2022/01/21

0

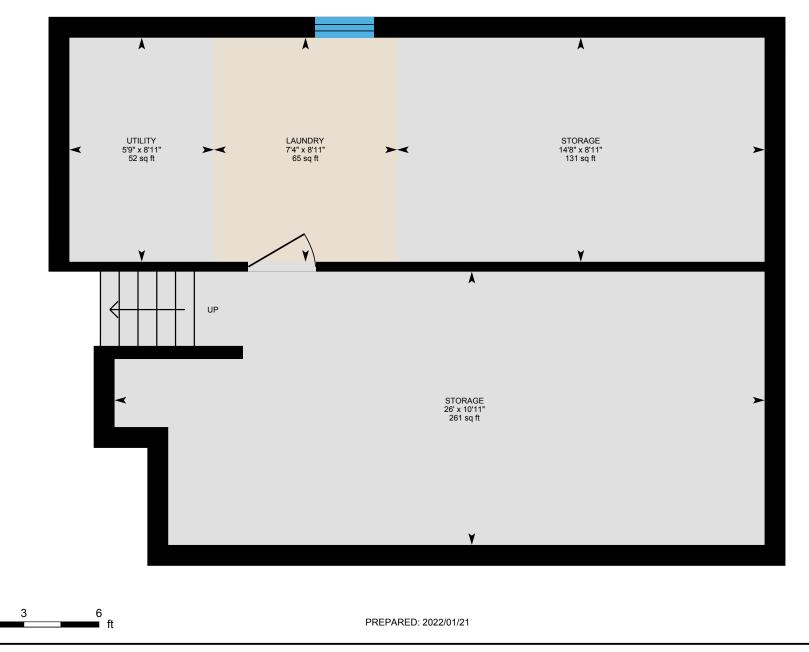
2

4

∎ ft

Lower Level 1 Total Exterior Area 617.64 sq ft

Total Interior Area 534.50 sq ft



0



Property Details

Room Measurements

Only major rooms are listed. Some listed rooms may be excluded from total interior floor area (e.g. garage). Room dimensions are largest length and width; parts of room may be smaller. Room area is not always equal to product of length and width.

Main Building

MAIN FLOOR Dining: 9'6" x 10'10" | 102 sq ft Kitchen: 9'6" x 16'10" | 160 sq ft Living: 11'1" x 17'3" | 192 sq ft

UPPER LEVEL

4pc Bath: 9'7" x 4'10" | 47 sq ft Bedroom: 9'7" x 11'1" | 106 sq ft Bedroom: 14'9" x 8'8" | 115 sq ft Primary: 14'9" x 10'11" | 153 sq ft

LOWER LEVEL

4pc Bath: 8'3" x 5'2" | 40 sq ft Bedroom: 12'7" x 10'2" | 112 sq ft Family: 12' x 18'11" | 221 sq ft

LOWER LEVEL 1

Laundry: 8'11" x 7'4" | 65 sq ft Storage: 10'11" x 26' | 261 sq ft Storage: 8'11" x 14'8" | 131 sq ft Utility: 8'11" x 5'9" | 52 sq ft

Floor Area Information

Floor areas include footprint area of interior walls. All displayed floor areas are rounded to two decimal places. Total area is computed before rounding and may not equal to sum of displayed floor areas.

Main Building

MAIN FLOOR Interior Area: 557.56 sq ft Perimeter Wall Length: 94 ft Perimeter Wall Thickness: 10.0 in Exterior Area: 635.66 sq ft

UPPER LEVEL

Interior Area: 539.17 sq ft Perimeter Wall Length: 106 ft Perimeter Wall Thickness: 10.0 in Exterior Area: 627.42 sq ft

- LOWER LEVEL (Below Grade) Interior Area: 452.85 sq ft Perimeter Wall Length: 70 ft Perimeter Wall Thickness: 10.0 in Exterior Area: 511.00 sq ft
- LOWER LEVEL 1 (Below Grade) Interior Area: 534.50 sq ft Perimeter Wall Length: 100 ft Perimeter Wall Thickness: 10.0 in Exterior Area: 617.64 sq ft

Total Above Grade Floor Area Main Building Interior: 1096.73 sq ft



Property Details

Room Measurements

Floor Area Information

Main Building Exterior: 1263.09 sq ft



iGUIDE Method of Measurement

Definitions

Interior Area is a per floor calculation, made by measuring to the inside surface of the exterior walls.

Excluded Area is a sum of interior areas of all rooms (measured to the inside surface of room walls) that are excluded from the Interior Area for a floor. Prescribed area exclusions can vary from region to region. Examples of exclusions are spaces open to below, garages, cold cellars, crawl and reduced height spaces, non-enclosed open spaces, such as decks and balconies.

The footprint of all interior walls and staircases is typically included in the reported Interior Area for a floor. The iGUIDE PDF floor plans use color to highlight all included areas. All excluded areas are shown white.

Exterior Area is a per floor calculation, made by measuring to the outside surface of the exterior walls, see below for calculation details.

Grade is the ground level at the perimeter of the exterior finished surface of a house. A floor is considered to be above grade if its floor level is everywhere above grade.

Total Interior Area is the sum of all Interior Areas.

Total Excluded Area is the sum of all Excluded Areas.

Total Exterior Area is the sum of all Exterior Areas.

Unfinished Area is the sum of interior areas of all unfinished rooms (measured to the inside surface of room walls).

Finished Area is Exterior Area minus Unfinished Area. Finished Area includes the footprint of interior and exterior walls.

iGUIDE Exterior Area Calculation

Exterior Area = [Perimeter Wall Thickness] x [Perimeter Wall Length] + [Interior Area]

Notes

A. Perimeter Wall Thickness is an independent measurement taken from the property, typically, at the main entrance. Considerations are not made for varying wall thickness around the perimeter.

B. Perimeter Wall Length is the sum of lengths of all exterior wall segments on a particular floor. When used to calculate Total Exterior Area Above Grade based on Total Interior Area Above Grade, it is the sum of perimeter wall lengths of all floors above grade.

Disclaimer

All dimensions and floor areas must be considered approximate and are subject to independent verification.

