612 Perry Street Whitby, ON L1N 4C7

Total Exterior Area Above Grade 215 m²

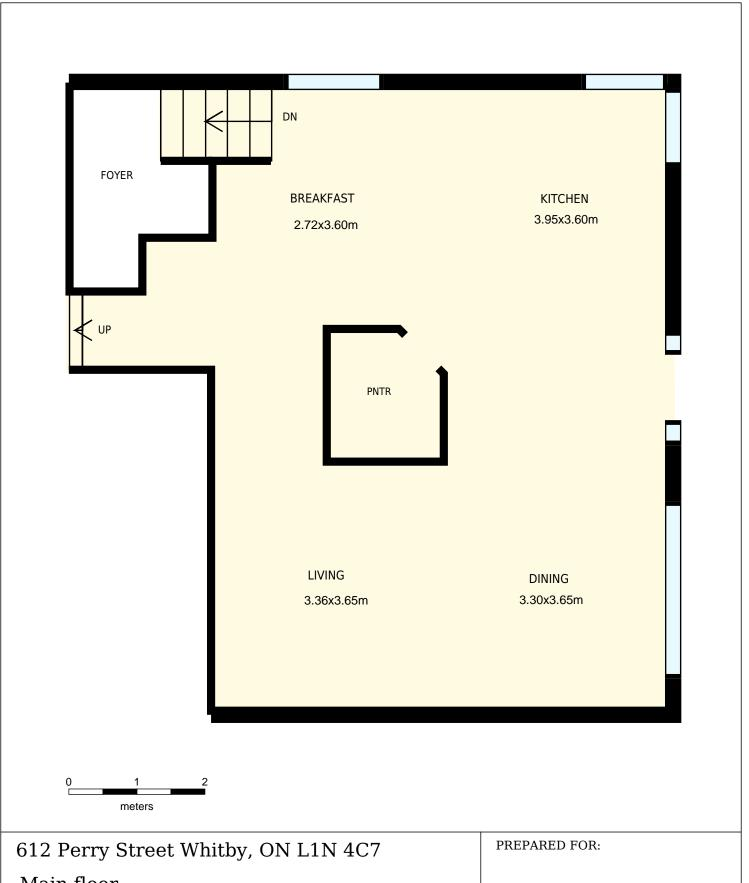




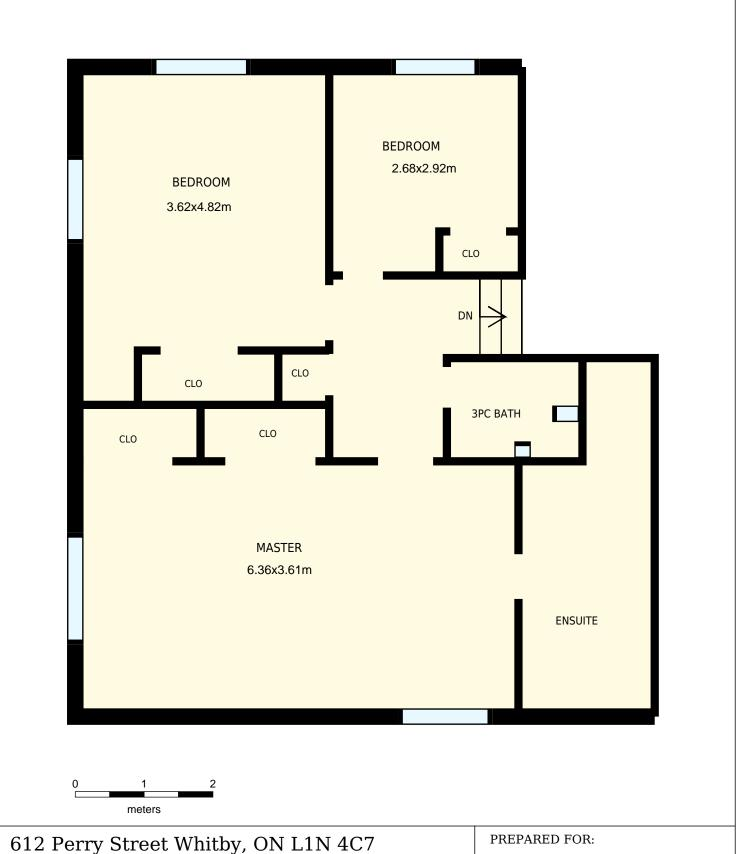




Main floor Exterior Area 74 m² **2nd floor** Exterior Area 77 m² **Lower main** Exterior Area 63 m² Subfloor



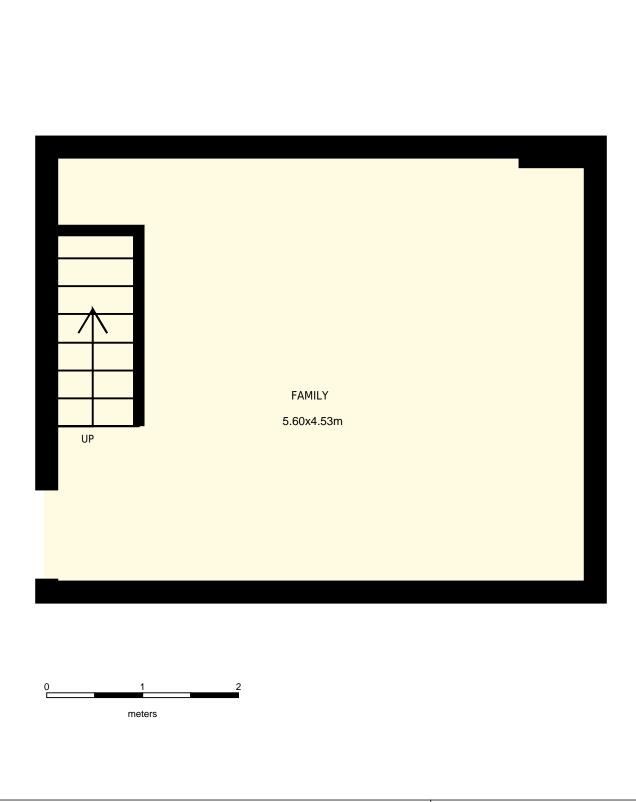
| 612 Perry St | reet Whitby | PREPARED FOR: | |
|-----------------------------------------------------------|----------------|----------------------------------------------------------------------|---------------------------|
| Main floor | | | |
| Interior Area Exterior Area | 66 m² 74 m² | Included Area | PREPARED ON: Mar, 2017 |
| All room dimensions and floo For method of measurement | | pproximate and are subject to independent verification.com/measure/. | |



| 612 Perry St | reet Whitby | PREPARED FOR: | |
|------------------------------------------------------------|----------------|---------------------------------------------------------------------|---------------------------|
| 2nd floor | | | |
| Interior Area Exterior Area | 69 m² 77 m² | Included Area | PREPARED ON: Mar, 2017 |
| All room dimensions and floor For method of measurement | | pproximate and are subject to independent verificationcom/measure/. | |



| 612 Perry St | reet Whitby | PREPARED FOR: | |
|--------------------------------------------------------------------------------------------------------------------------------------------------------------------------------------------------------------------------------------|----------------|---------------|---------------------------|
| Lower main | | | |
| Interior Area Exterior Area | 52 m² 63 m² | Included Area | PREPARED ON: Mar, 2017 |
| All room dimensions and floor areas must be considered approximate and are subject to independent verification. For method of measurement please see https://youriguide.com/measure/ . | | | |



| 612 Perry Street Whitby, ON L1N 4C7 | | | PREPARED FOR: |
|--------------------------------------------------------------------------------------------------------------------------------------------------------------------------------------------------------------------------------------|-------|---------------|---------------------------|
| Subfloor | | | |
| Interior Area Exterior Area | 26 m² | Included Area | PREPARED ON: Mar, 2017 |
| All room dimensions and floor areas must be considered approximate and are subject to independent verification. For method of measurement please see https://youriguide.com/measure/ . | | | |

