LED..B..M Series Backlights



Datasheet

Visible red or infrared backlights in 2 sizes, for use with PresencePLUS® P4 sensors



• Diffused backlight for PresencePLUS[®] P4 sensors. See Banner's website at www.bannerengineering.com for a complete lighting tutorial.

- Continuous light and strobed operation, selectable via sensor software
- · Solid-state LED matrix, in two sizes.
- Direct connection to PresencePLUS P4 sensor (if sensor is powered by 24V dc)
- Two sizes available; see models table.
- Bracket option(s) available for all models.

Models

Model	LED Color	Wave Length	Active Area
LEDI B70X70M	Infrared	940 nm	71 x 71 mm (2.8" x 2.8")
LEDRB70X70M	Visible Red	660 nm	
LEDI B85X220M	Infrared	940 nm	85 x 220 mm (3.35" x 8.67")
LEDRB85X220M	Visible Red	660 nm	

To order the 9 m (30 ft) integral cable model, add the suffix "W/30" to the model number (for example, LEDIB70X70M W/30).

Specifications

Light Source

LED; see models table for wavelengths

Illumination

Diffused for use in applications needing a backlit light source.

Supply Voltage and Current

70 X 70 mm models: 24 V dc at 250 mA max.

85 x 220 mm models: 24 V dc at 500 mA max.

Voltage supplied by PresencePLUS P4 sensors, if operating at 24 V dc (see sensor manual).

Connections

2 m (6.5 ft) or 9 m (30 ft) attached PVC pigtail with 3-wire, 8 mm male Pico-style connector

Construction

Low-carbon steel with black zinc plating, acrylic window

Useful Life

10,000 hours (LED ON time). When operated within specifications, output will decrease less than 30% after 10,000 hours and less than 40% after 20,000 hours.

Operating Conditions

0 °C to 50 °C (32 °F to 122 °F) 90% at 50 °C (non-condensing) max. relative humidity

Cleaning Instructions

- Regularly remove any dust, dirt, or fingerprints from the light source.
- · Blow off dust using anti-static compressed air.
- If necessary, use a lens cloth and lens cleaner or window cleaner to wipe off remaining debris. Do not use any other chemicals for cleaning.

Dimensions

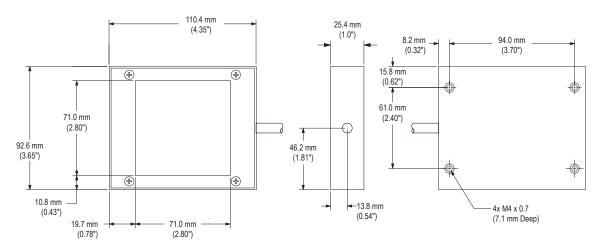


Figure 1. Backlight, 70x70 mm model

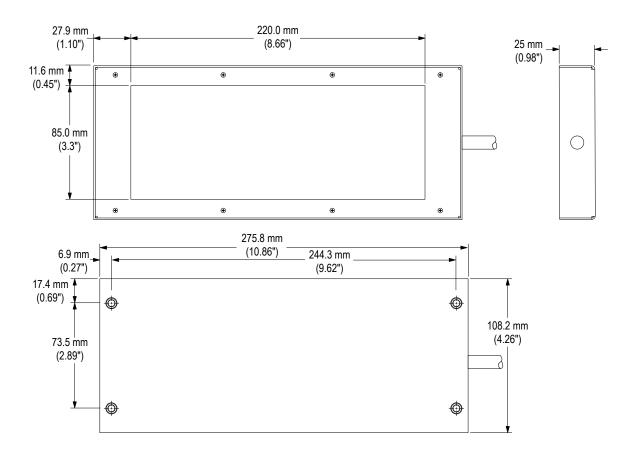
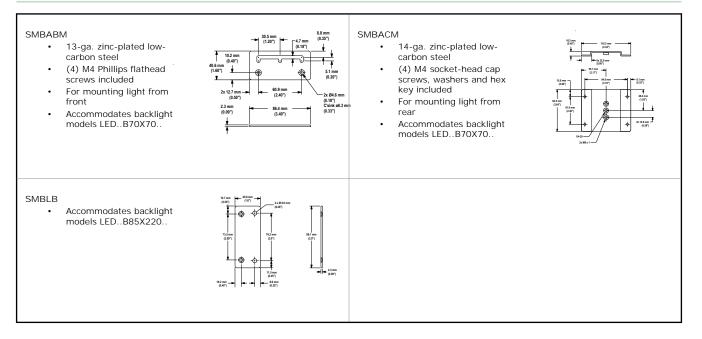


Figure 2. Backlight, 85x220 mm model

Accessory Mounting Brackets



Banner Engineering Corp Limited Warranty

Banner Engineering Corp. warrants its products to be free from defects in material and workmanship for one year following the date of shipment. Banner Engineering Corp. will repair or replace, free of charge, any product of its manufacture which, at the time it is returned to the factory, is found to have been defective during the warranty period. This warranty does not cover damage or liability for misuse, abuse, or the improper application or installation of the Banner product.

THIS LIMITED WARRANTY IS EXCLUSIVE AND IN LIEU OF ALL OTHER WARRANTIES WHETHER EXPRESS OR IMPLIED (INCLUDING, WITHOUT LIMITATION, ANY WARRANTY OF MERCHANTABILITY OR FITNESS FOR A PARTICULAR PURPOSE), AND WHETHER ARISING UNDER COURSE OF PERFORMANCE, COURSE OF DEALING OR TRADE USAGE.

This Warranty is exclusive and limited to repair or, at the discretion of Banner Engineering Corp., replacement. IN NO EVENT SHALL BANNER ENGINEERING CORP. BE LIABLE TO BUYER OR ANY OTHER PERSON OR ENTITY FOR ANY EXTRA COSTS, EXPENSES, LOSSES, LOSS OF PROFITS, OR ANY INCIDENTAL, CONSEQUENTIAL OR SPECIAL DAMAGES RESULTING FROM ANY PRODUCT DEFECT OR FROM THE USE OR INABILITY TO USE THE PRODUCT, WHETHER ARISING IN CONTRACT OR WARRANTY, STATUTE, TORT, STRICT LIABILITY, NEGLIGENCE, OR OTHERWISE.

Banner Engineering Corp. reserves the right to change, modify or improve the design of the product without assuming any obligations or liabilities relating to any product previously manufactured by Banner Engineering Corp.

