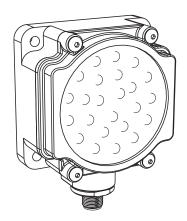
# **EZ-LIGHT® K80FDL Daylight Visible**



Large, Multicolor, Daylight Visible General Purpose Solid ON or Flashing Indicator

For the latest technical information about this product, including specifications, dimensions, and wiring, see www.BannerEngineering.com



- Multicolor, single segment
- 1-, 2-, or 3-color models available; 6 available colors
- DIP switches adjust solid ON or flashing for each color
- Two user-selectable flash rates
- 12 to 30V dc operation
- Flat-mount

## **Models**

Family	Color 1	Color 2	Color 3	Input	Connector*
K80FDL	G	Υ	R	Р	Q
MODEL KEY	G = Green R = Red Y = Yellow B = Blue W = White O = Orange X = No color in this po	osition		P = PNP	Q = 4-pin Euro QD Blank = terminal wired QP = Euro Pigtail QD

Example Model	# of LED Colors	LED Indicators	Connection
K80FDLGXXPQ	1	Green	4-pin Euro QD Connector
K80FDLRXXPQ		Red	
K80FDLGRXP	2	Green, Red	Terminal wired
K80FDLGYXP		Green, Yellow	
K80FDLGRYPQP	3	Green, Red, Yellow	Euro Pigtail QD Connector



#### WARNING: Not To Be Used for Personnel Protection

Never use this product as a sensing device for personnel protection. Doing so could lead to serious injury or death. This product does NOT include the self-checking redundant circuitry necessary to allow its use in personnel safety applications. A sensor failure or malfunction can cause either an energized or de-energized sensor output condition.

P/N 166106\_web Rev. B 12/10/2012

# **Specifications**

### **Supply Voltage and Current**

12V dc @ 140 mA max. 30V dc @ 60 mA max.

#### **Indicators**

1, 2, or 3 colors, depending on model

#### Input Response Time

10 ms max.

## **Adjustments**

6-position Program DIP switch on the back of the indicator cover

For normal operation, no adjustment should be necessary; these switches should remain all in the down position.

For alternate operation (flash functionality), see Setup for Solid ON or Flash on page 2

# **Setup for Solid ON or Flash**



**NOTE:** The Program DIP switch is located inside the cover.

Remove the four screws to remove the cover.

#### Construction

Base: polycarbonate
Translucent face: acrylic

#### Connections

Integral 4-pin Euro-style QD fitting; 150 mm (6") PVC pigtail with QD; or terminal-wired, depending on model. Optional ½-14 NPSM cord grip model BWA-CG.5-1.

#### **Environmental Rating**

IEC IP67

#### **Operating Conditions**

-40° to +50° C (-40° to +122° F)

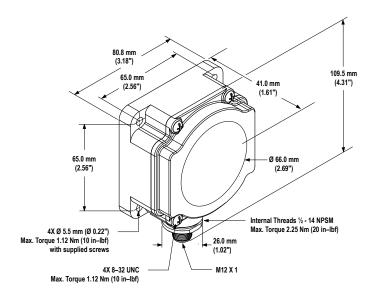
#### Certifications



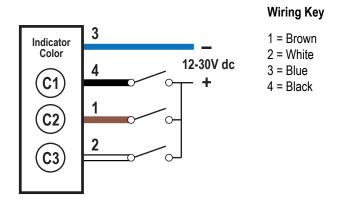


Switch Number	Position	Function		Switch Number	Position	Function
1	ON	No function		4	ON	Color 2 flash
	OFF	1 NO TUTICUOTI		4	OFF	Color 2 solid ON
2	ON	No function		5	ON	Color 3 flash
2	OFF	NO IUTICUOTI	OFF	OFF	Color 3 solid ON	
3	ON	Color 1 flash Color 1 solid ON		6	ON	Flash rate 1 Hz
	OFF				OFF	Flash rate 2 Hz

# **Dimensions**



# Hookups



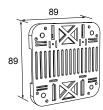
# 4-Pin Euro-Style Cordsets

4-Pin Threaded M12/Euro-Style Cordsets					
Model	Length	Style	Dimensions	Pinout	
MQDC-406	1.83 m		Ø 15 mm	2	
MQDC-415	4.57 m	Straight	(0.6")	1-	
MQDC-430	9.14 m	Straight	4		
MQDC-450	15.2 m		(1.7")	1 = Brown	
MQDC-406RA	1.83 m		38 mm max. (1.5")	2 = White	
MQDC-415RA	4.57 m		38 mm max. (1.5")	3 = Blue 4 = Black	
MQDC-430RA	9.14 m	Right-Angle			
MQDC-450RA	15.2 m		M12 x 1		
			ø 15 mm (0.6")		

### **Brackets**

#### SMBDX80DIN

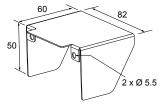
- Black reinforced thermoplastic
- Bracket for mounting on 35 mm DIN rail



## Sun Shield

#### K80DS

- Use for enhanced visibility to shade the unit from direct sunlight
- · Black painted steel



## **Banner Engineering Corp Limited Warranty**

Banner Engineering Corp. warrants its products to be free from defects in material and workmanship for one year following the date of shipment. Banner Engineering Corp. will repair or replace, free of charge, any product of its manufacture which, at the time it is returned to the factory, is found to have been defective during the warranty period. This warranty does not cover damage or liability for misuse, abuse, or the improper application or installation of the Banner product.

THIS LIMITED WARRANTY IS EXCLUSIVE AND IN LIEU OF ALL OTHER WARRANTIES WHETHER EXPRESS OR IMPLIED (IN-CLUDING, WITHOUT LIMITATION, ANY WARRANTY OF MERCHANTABILITY OR FITNESS FOR A PARTICULAR PURPOSE), AND WHETHER ARISING UNDER COURSE OF PERFORMANCE, COURSE OF DEALING OR TRADE USAGE.

This Warranty is exclusive and limited to repair or, at the discretion of Banner Engineering Corp., replacement. IN NO EVENT SHALL BANNER ENGINEERING CORP. BE LIABLE TO BUYER OR ANY OTHER PERSON OR ENTITY FOR ANY EXTRA COSTS, EXPENSES, LOSSES, LOSS OF PROFITS, OR ANY INCIDENTAL, CONSEQUENTIAL OR SPECIAL DAMAGES RESULTING FROM ANY PRODUCT DEFECT OR FROM THE USE OR INABILITY TO USE THE PRODUCT, WHETHER ARISING IN CONTRACT OR WARRANTY, STATUTE, TORT, STRICT LIABILITY, NEGLIGENCE, OR OTHERWISE.

Banner Engineering Corp. reserves the right to change, modify or improve the design of the product without assuming any obligations or liabilities relating to any product previously manufactured by Banner Engineering Corp.