Annual Report

Bitwise Funds Trust

Bitwise Bitcoin and Ether Equal Weight Strategy ETF (BTOP)
Bitwise Bitcoin Strategy Optimum Roll ETF (BITC)
Bitwise Ethereum Strategy ETF (AETH)



Bitwise Funds Trust Table of Contents

| Letter to Shareholders | 1 |
|----------------------------------------------------------------------------|----|
| Management's Discussion of Fund Performance | |
| Bitwise Bitcoin and Ether Equal Weight Strategy ETF | 2 |
| Bitwise Bitcoin Strategy Optimum Roll ETF | 4 |
| Bitwise Ethereum Strategy ETF | |
| Schedule of Investments | |
| Bitwise Bitcoin and Ether Equal Weight Strategy ETF | 8 |
| Bitwise Bitcoin Strategy Optimum Roll ETF | |
| Bitwise Ethereum Strategy ETF | |
| | |
| Consolidated Statements of Operations | 12 |
| Consolidated Statements of Changes in Net Assets | |
| Consolidated Financial Highlights | |
| Notes to Consolidated Financial Statements | |
| Report of Independent Registered Public Accounting Firm | 23 |
| Fees and Expenses | |
| Trustees and Officers | |
| Board Considerations Regarding Approval of Investment Management Agreement | 28 |
| Liquidity Risk Management | 29 |
| | |

This report is provided for the general information of shareholders and is not authorized for distribution to prospective investors unless preceded or accompanied by a current prospectus.

Bitwise Funds Trust Letter to Shareholders (Unaudited)

Dear Shareholder.

I am honored to write to you on behalf of the entire team at Bitwise Asset Management. We deeply appreciate the trust you have placed in us, and look to honor that trust every day.

For most investors, 2023's stock market performance marked a much-needed comeback as compared to a dismal 2022. Bolstered by a strong economy, better-than-expected corporate earnings, and indications that the Federal Reserve had reached the end of its rate hiking cycle, the S&P 500 Index rallied 26.29% in 2023. Technology stocks (and risk assets more broadly) saw a sustained lift, as the market began to price in expectations of multiple Federal Reserve rate cuts in 2024, and as excitement grew around advancements in artificial intelligence technologies.

The crypto and blockchain industry benefited from these macro drivers, and added on positive industry-specific developments as well: a succession of encouraging court rulings, including landmark wins by Grayscale and Ripple Labs; top financial institutions putting their weight behind crypto in an unprecedented way, highlighted by BlackRock's decision to file for spot bitcoin and Ethereum ETFs; and big gains in Layer 2 scaling solutions, which brought new speed and efficiency to blockchains. As a result, bitcoin and Ethereum had a stellar year, up 156.89% and 89.89% respectively.

As we look to 2024, the economic outlook appears stable but carries risks. Strong labor markets continue to support employment and wages, and household balance sheets and debt servicing levels remain healthy. However, consumer spending could slow down as a result of diminished excess savings, slowing wage gains, and an exhaustion of pent-up demand for goods and services. Even as inflation is expected to gradually move lower, allowing the Federal Reserve to cut interest rates, the pace of cuts remains unclear, and risks remain that inflation will be stickier than we hope.

Meanwhile, 2024 is shaping up to be a strong year for the crypto and blockchain industry. Already, we've had significant developments, as on January 11, the U.S. Securities and Exchange Commission approved the listing of spot bitcoin ETFs. The funds surged out of the gate, attracting billions in assets in the first weeks, while opening up significant swaths of the investment landscape to crypto for the first time. We believe we are in the early stages of a multi-year bull market in crypto, and are excited about additional catalysts on the horizon.

Our mission at Bitwise is to help investors gain exposure to the opportunities created by the development of crypto and public blockchains. We believe that the future opportunities for bitcoin and Ethereum remain significant.

We look forward to continuing to help you and fellow investors gain exposure to these opportunities in an efficient manner.

Best regards,

Matt Hougan

Chief Investment Officer, Bitwise Asset Management

Bitwise Bitcoin and Ether Equal Weight Strategy ETF Management's Discussion of Fund Performance

December 31, 2023 (Unaudited)

Bitwise Bitcoin and Ether Equal Weight Strategy ETF [Ticker: BTOP]

From its inception on September 29, 2023, through December 31, 2023, BTOP returned +43.70%, compared to +57.98 for bitcoin and +36.99% for Ethereum.

Over the next 6-12 months, we expect the environment to remain modestly favorable for risk assets like bitcoin and Ethereum, as the Federal Reserve begins to cut interest rates. We also see unique positive drivers for bitcoin and Ethereum as well, including inflows to spot bitcoin ETFs, broader acceptance of bitcoin by traditional financial institutions, the upcoming bitcoin "halving" which will reduce new supply of bitcoin in the market, potential progress towards a spot Ethereum ETF, and upgrades to the Ethereum blockchain that could lead to new Ethereum-based applications. We continue to see value in the bitcoin and Ethereum-linked exposure BTOP offers via regulated Futures Contracts, and believe that bitcoin and Ethereum's long-term trends of growth are intact.

At December 31, 2023, the Fund's financial statements covered a period of less than 6 months, therefore a line graph is not presented.

HISTORICAL PERFORMANCE

Total Return as of December 31, 2023

| | Cumulative Total Return* |
|---------------------------------------------------------------------|-----------------------------|
| Bitwise Bitcoin and Ether Equal Weight Strategy ETF Net Asset Value | 43.70% |
| Bitwise Bitcoin and Ether Equal Weight Strategy ETF Market Price | 44.41% |
| S&P 500 ® Index | 11.69% |

^{*} Commencement of operations was September 29, 2023.

Performance data quoted represents past performance and is no guarantee of future results. Current performance may be lower or higher than the performance data quoted. Investment return and principal value will fluctuate so that an investor's shares, when redeemed, may be worth more or less than original cost. Fund Net Asset Value ("NAV") returns are calculated using the Fund's daily 4:00 p.m. NAV. Returns shown include the reinvestment of all dividends and other distributions. Index returns do not include expenses. As stated in the current prospectus, the Fund's annual operating expense ratio (net) is 0.85%. Actual expenses can be referenced in the Financial Highlights section later in this report. Returns less than one year are not annualized. The performance table and graph do not reflect the deduction of taxes that a shareholder would pay on Fund distributions or the redemption of Fund shares. For the Fund's most recent month end performance, please call 1 (866) 880-7228.

The Fund seeks to achieve its investment objective through equally-weighted exposure to bitcoin futures contracts ("Bitcoin Futures Contracts") and ether futures contracts ("Ether Futures Contracts"). The Fund will equally weight its exposure to Bitcoin Futures Contracts and Ether Futures Contracts, meaning that it will seek 50% economic exposure to Bitcoin Futures Contracts and 50% economic exposure to Ether Futures Contracts on each portfolio rebalance. The Fund will rebalance these exposures quarterly. The Fund does not invest directly in bitcoin or ether.

The S&P 500[®] Index is a capitalization-weighted index of 500 stocks. This index is designed to measure performance of the broad domestic economy through changes in the aggregate market value of 500 stocks representing all major industries.

Investments involve risk. Principal loss is possible. Redemptions are limited and often commissions are charged on each trade. The ETF may be non-diversified, which may be more sensitive to economic, business, political or other changes affecting individual issuers or investments than a diversified fund, which may result in greater fluctuation in the value of the Fund's Shares and greater risk of loss. Unlike mutual funds, ETFs may trade at a premium or discount to their net asset value. The Fund is new and has limited operating history.

This document must be preceded or accompanied by a prospectus.

There is no guarantee or assurance that the Fund's methodology will result in the Fund achieving positive investment returns or outperforming other investment products.

The price of the Bitcoin Futures Contracts and Ether Futures Contracts in which the Fund invests should be expected to differ from the current cash price of bitcoin and ether, which is sometimes referred to as the "spot" price of bitcoin and ether. Consequently, the performance of the Fund should be expected to perform differently from the spot price of bitcoin and ether. These differences could be significant. Investors seeking direct exposure to the price of bitcoin and ether should consider an investment other than the Fund.

Shares of ETFs are bought and sold at market price (not NAV) and are not individually redeemed from the Fund. Brokerage commissions will reduce returns.

Risk of Loss. Bitcoin, ether, Bitcoin Futures Contracts, and Ether Futures Contracts are relatively new investments. They are subject to unique and substantial risks, and historically, have been subject to significant price volatility. The value of an investment in the Fund could decline significantly and without warning, including to zero. You may lose the full value of your investment within a single day. If you are not prepared to accept significant and unexpected changes in the value of the Fund and the possibility that you could lose your entire investment in the Fund you should not invest in the Fund. The market for Bitcoin Futures Contracts and Ether Futures Contracts are still developing and may be subject to periods of illiquidity. During such times it may be difficult or impossible to buy or sell a position at the

Bitwise Bitcoin and Ether Equal Weight Strategy ETF Management's Discussion of Fund Performance (Continued)

December 31, 2023 (Unaudited)

desired price. Investors in the fund should be willing to accept a high degree of volatility in the price of the Fund's shares and the possibility of significant losses. An investment in the fund involves a substantial degree of risk.

Blockchain Technology Risk: Certain of the Fund's investments may be subject to the risks associated with investing in blockchain technology. The risks associated with blockchain technology may not fully emerge until the technology is widely used. Blockchain systems could be vulnerable to fraud, particularly if a significant minority of participants colluded to defraud the rest. Because blockchain technology systems may operate across many national boundaries and regulatory jurisdictions, it is possible that blockchain technology may be subject to widespread and inconsistent regulation.

Borrowing Risk: The Fund may borrow for investment purposes using reverse repurchase agreements. The cost of borrowing may reduce the Fund's return. Borrowing may cause a Fund to liquidate positions under adverse market conditions to satisfy its repayment obligations.

Frequent Trading Risk: The Fund regularly purchases and subsequently sells (i.e., "rolls") individual futures contracts throughout the year so as to maintain a fully invested position. As the contracts near their expiration dates, the Fund rolls them over into new contracts. This frequent trading of contracts may increase the amount of commissions or mark-ups to broker-dealers that the Fund pays when it buys and sells contracts, which may detract from the Fund's performance.

Cost of Futures Investment Risk: The market for Bitcoin Futures Contracts and Ether Futures Contracts have historically experienced extended periods of contango. When a Bitcoin Futures Contract or Ether Futures Contract is in contango, this will cause the return of the contract to underperform the spot price of bitcoin or ether, as applicable. When a Bitcoin Futures Contract or Ether Futures Contract is in backwardation, this will cause the return of the contract to overperform the spot price of bitcoin or ether. Contango in the Bitcoin Futures Contracts or Ether Futures Contracts market may have a significant adverse impact on the performance of the Fund and may cause Bitcoin Futures Contracts and Ether Futures Contracts, and therefore the Fund, to underperform the spot price of bitcoin and ether. Both contango and backwardation would reduce the Fund's correlation to the spot price of bitcoin and ether and may limit or prevent the Fund from achieving its investment objective.

Leverage Risk: The Fund seeks to achieve and maintain the exposure to the spot price of bitcoin and ether by using leverage inherent in futures contracts. Therefore, the Fund is subject to leverage risk.

Non-Diversification Risk: As a non-diversified fund, the Fund may hold a smaller number of portfolio securities than many other funds. To the extent the Fund invests in a relatively small number of issuers, a decline in the market value of a particular security held by the Fund may affect its value more than if it invested in a larger number of issuers.

Bitwise Investment Manager, LLC serves as the investment advisor of the fund. The Fund is distributed by Foreside Fund Services, LLC which is not affiliated with Bitwise Investment Manager, LLC, Bitwise Asset Management, Inc., or any of its affiliates.

Bitwise Bitcoin Strategy Optimum Roll ETF Management's Discussion of Fund Performance

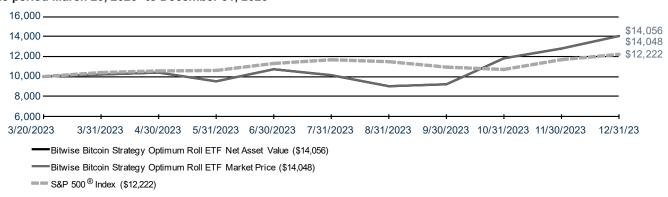
December 31, 2023 (Unaudited)

Bitwise Bitcoin Strategy Optimum Roll ETF [Ticker: BITC]

From its inception on March 20, 2023, through December 31, 2023, BITC returned +40.56%, compared to +52.56% for bitcoin. The Fund's underperformance was driven primarily by the prevalence of contango in the bitcoin futures market during this time period.

Over the next 6-12 months, we expect the environment to remain modestly favorable for risk assets like bitcoin, as the Federal Reserve begins to cut interest rates. We also see unique positive drivers for bitcoin as well, including inflows to spot bitcoin ETFs, broader acceptance of bitcoin by traditional financial institutions, and the upcoming bitcoin "halving," which will reduce new supply of bitcoin in the market. We continue to see value in the bitcoin-linked exposure BITC offers via regulated futures contracts, and believe that bitcoin's long-term trend of growth is intact.

HYPOTHETICAL GROWTH OF \$10,000 INVESTMENT For the period March 20, 2023* to December 31, 2023



HISTORICAL PERFORMANCE

Total Return as of December 31, 2023

| Return | Cumulative Total Return* |
|--------|-----------------------------|
| 30.97% | 40.56% |
| 31.00% | 40.48% |
| 8.04% | 22.22% |
| | 30.97% 31.00% |

^{*} Commencement of operations was March 20, 2023.

Performance data quoted represents past performance and is no guarantee of future results. Current performance may be lower or higher than the performance data quoted. Investment return and principal value will fluctuate so that an investor's shares, when redeemed, may be worth more or less than original cost. Fund Net Asset Value ("NAV") returns are calculated using the Fund's daily 4:00 p.m. NAV. Returns shown include the reinvestment of all dividends and other distributions. Index returns do not include expenses. As stated in the current prospectus, the Fund's annual operating expense ratio (net) is 0.85%. Actual expenses can be referenced in the Financial Highlights section later in this report. Returns less than one year are not annualized. The performance table and graph do not reflect the deduction of taxes that a shareholder would pay on Fund distributions or the redemption of Fund shares. For the Fund's most recent month end performance, please call 1 (866) 880-7228.

The Fund seeks to achieve its investment objective through managed exposure to bitcoin futures contracts ("Bitcoin Futures Contracts") and investments in short-term debt securities. The Fund will seek to invest in those Bitcoin Futures Contracts that provide the highest implied roll yield. The Fund does not invest directly in bitcoin.

The S&P 500[®] Index is a capitalization-weighted index of 500 stocks. This index is designed to measure performance of the broad domestic economy through changes in the aggregate market value of 500 stocks representing all major industries.

Investments involve risk. Principal loss is possible. Redemptions are limited and often commissions are charged on each trade. The ETF may be non-diversified, which may be more sensitive to economic, business, political or other changes affecting individual issuers or investments than a diversified fund, which may result in greater fluctuation in the value of the Fund's shares and greater risk of loss. Unlike mutual funds, ETFs may trade at a premium or discount to their net asset value. The Fund is new and has limited operating history.

This document must be preceded or accompanied by a prospectus.

Bitwise Bitcoin Strategy Optimum Roll ETF Management's Discussion of Fund Performance (Continued)

December 31, 2023 (Unaudited)

There is no guarantee or assurance that the Fund's methodology will result in the Fund achieving positive investment returns or outperforming other investment products.

The price of the Bitcoin Futures Contracts in which the Fund invests should be expected to differ from the current cash price of bitcoin, which is sometimes referred to as the "spot" price of bitcoin. Consequently, the performance of the Fund should be expected to perform differently from the spot price of bitcoin. These differences could be significant. Investors seeking direct exposure to the price of bitcoin should consider an investment other than the Fund.

Shares of ETFs are bought and sold at market price (not NAV) and are not individually redeemed from the Fund. Brokerage commissions will reduce returns.

Risk of Loss. Bitcoin and Bitcoin Futures Contracts are relatively new investments. They are subject to unique and substantial risks, and historically, have been subject to significant price volatility. The value of an investment in the Fund could decline significantly and without warning, including to zero. You may lose the full value of your investment within a single day. If you are not prepared to accept significant and unexpected changes in the value of the Fund and the possibility that you could lose your entire investment in the Fund you should not invest in the Fund. The market for Bitcoin Futures Contracts is still developing and may be subject to periods of illiquidity. During such times it may be difficult or impossible to buy or sell a position at the desired price. Investors in the fund should be willing to accept a high degree of volatility in the price of the Fund's shares and the possibility of significant losses. An investment in the fund involves a substantial degree of risk.

Blockchain Technology Risk. Certain of the Fund's investments may be subject to the risks associated with investing in blockchain technology. The risks associated with blockchain technology may not fully emerge until the technology is widely used. Blockchain systems could be vulnerable to fraud, particularly if a significant minority of participants colluded to defraud the rest. Because blockchain technology systems may operate across many national boundaries and regulatory jurisdictions, it is possible that blockchain technology may be subject to widespread and inconsistent regulation.

Borrowing Risk. The Fund may borrow for investment purposes using reverse repurchase agreements. The cost of borrowing may reduce the Fund's return. Borrowing may cause a Fund to liquidate positions under adverse market conditions to satisfy its repayment obligations.

Frequent Trading Risk. The Fund regularly purchases and subsequently sells (i.e., "rolls") individual futures contracts throughout the year so as to maintain a fully invested position. As the contracts near their expiration dates, the Fund rolls them over into new contracts. This frequent trading of contracts may increase the amount of commissions or mark-ups to broker-dealers that the Fund pays when it buys and sells contracts, which may detract from the Fund's performance.

Cost of Futures Investment Risk. When a Bitcoin Futures Contract is in contango, this will cause the return of the contract to underperform the spot price of bitcoin. When a Bitcoin Futures Contract is in backwardation, this will cause the return of the contract to overperform the spot price of bitcoin. Contango in the Bitcoin Futures Contracts market may have a significant adverse impact on the performance of the Fund and may cause Bitcoin Futures Contracts and the Fund to underperform the spot price of bitcoin. Both contango and backwardation would reduce the Fund's correlation to the spot price of bitcoin and may limit or prevent the Fund from achieving its investment objective.

Leverage Risk. The Fund seeks to achieve and maintain the exposure to the spot price of bitcoin by using leverage inherent in futures contracts. Therefore, the Fund is subject to leverage risk.

Non-Diversification Risk. As a non-diversified fund, the Fund may hold a smaller number of portfolio securities than many other funds. To the extent the Fund invests in a relatively small number of issuers, a decline in the market value of a particular security held by the Fund may affect its value more than if it invested in a larger number of issuers.

Bitwise Investment Manager, LLC serves as the investment advisor of the fund. The Fund is distributed by Foreside Fund Services, LLC which is not affiliated with Bitwise Investment Manager, LLC, Bitwise Asset Management, Inc., or any of its affiliates.

Bitwise Ethereum Strategy ETF Management's Discussion of Fund Performance

December 31, 2023 (Unaudited)

Bitwise Ethereum Strategy ETF [Ticker: AETH]

From its inception on September 29, 2023, through December 31, 2023, AETH returned +36.47%, compared to +36.99% for Ethereum. The Fund's overperformance was driven primarily by the interest earned on Treasury bills held as margin collateral.

Over the next 6-12 months, we expect the environment to remain modestly favorable for risk assets like Ethereum, as the Federal Reserve begins to cut interest rates. We continue to see value in the Ethereum-linked exposure AETH offers via regulated Futures Contracts, and believe that Ethereum's long-term trend of growth is intact.

At December 31, 2023, the Fund's financial statements covered a period of less than 6 months, therefore a line graph is not presented.

HISTORICAL PERFORMANCE

Total Return as of December 31, 2023

| | Cumulative Total Return* |
|-----------------------------------------------|-----------------------------|
| Bitwise Ethereum Strategy ETF Net Asset Value | 36.47% |
| Bitwise Ethereum Strategy ETF Market Price | 37.58% |
| S&P 500® Index | 11.69% |

^{*} Commencement of operations was September 29, 2023.

Performance data quoted represents past performance and is no guarantee of future results. Current performance may be lower or higher than the performance data quoted. Investment return and principal value will fluctuate so that an investor's shares, when redeemed, may be worth more or less than original cost. Fund Net Asset Value ("NAV") returns are calculated using the Fund's daily 4:00 p.m. NAV. Returns shown include the reinvestment of all dividends and other distributions. Index returns do not include expenses. As stated in the current prospectus, the Fund's annual operating expense ratio (net) is 0.85%. Actual expenses can be referenced in the Financial Highlights section later in this report. Returns less than one year are not annualized. The performance table and graph do not reflect the deduction of taxes that a shareholder would pay on Fund distributions or the redemption of Fund shares. For the Fund's most recent month end performance, please call 1 (866) 880-7228.

The Fund seeks to achieve its investment objective through managed exposure to ether futures contracts ("Ether Futures Contracts") and investments in short-term debt securities. The Fund generally seeks to invest in cash-settled, front-month Ether Futures Contracts. The Fund does not invest directly in ether.

The S&P 500® Index is a capitalization-weighted index of 500 stocks. This index is designed to measure performance of the broad domestic economy through changes in the aggregate market value of 500 stocks representing all major industries.

Investments involve risk. Principal loss is possible. Redemptions are limited and often commissions are charged on each trade. The ETF may be non-diversified, which may be more sensitive to economic, business, political or other changes affecting individual issuers or investments than a diversified fund, which may result in greater fluctuation in the value of the Fund's shares and greater risk of loss. Unlike mutual funds, ETFs may trade at a premium or discount to their net asset value. The Fund is new and has limited operating history.

This document must be preceded or accompanied by a prospectus.

There is no guarantee or assurance that the Fund's methodology will result in the Fund achieving positive investment returns or outperforming other investment products.

The price of the Ether Futures Contracts in which the Fund invests should be expected to differ from the current cash price of ether, which is sometimes referred to as the "spot" price of ether. Consequently, the performance of the Fund should be expected to perform differently from the spot price of ether. These differences could be significant. Investors seeking direct exposure to the price of ether should consider an investment other than the Fund.

Shares of ETFs are bought and sold at market price (not NAV) and are not individually redeemed from the Fund. Brokerage commissions will reduce returns.

Risk of Loss. Ether and Ether Futures Contracts are relatively new investments. They are subject to unique and substantial risks, and historically, have been subject to significant price volatility. The value of an investment in the Fund could decline significantly and without warning, including to zero. You may lose the full value of your investment within a single day. If you are not prepared to accept significant and unexpected changes in the value of the Fund and the possibility that you could lose your entire investment in the Fund you should not invest in the Fund. The market for Ether Futures Contracts is still developing and may be subject to periods of illiquidity. During such times it may be difficult or impossible to buy or sell a position at the desired price. Investors in the fund should be willing to accept a high degree of volatility in the price of the Fund's shares and the possibility of significant losses. An investment in the Fund involves a substantial degree of risk.

Blockchain Technology Risk. Certain of the Fund's investments may be subject to the risks associated with investing in blockchain technology. The risks associated with blockchain technology may not fully emerge until the technology is widely used. Blockchain

Bitwise Ethereum Strategy ETF Management's Discussion of Fund Performance (Continued)

December 31, 2023 (Unaudited)

systems could be vulnerable to fraud, particularly if a significant minority of participants colluded to defraud the rest. Because blockchain technology systems may operate across many national boundaries and regulatory jurisdictions, it is possible that blockchain technology may be subject to widespread and inconsistent regulation.

Borrowing Risk. The Fund may borrow for investment purposes using reverse repurchase agreements. The cost of borrowing may reduce the Fund's return. Borrowing may cause a Fund to liquidate positions under adverse market conditions to satisfy its repayment obligations.

Frequent Trading Risk. The Fund regularly purchases and subsequently sells (i.e., "rolls") individual futures contracts throughout the year so as to maintain a fully invested position. As the contracts near their expiration dates, the Fund rolls them over into new contracts. This frequent trading of contracts may increase the amount of commissions or mark-ups to broker-dealers that the Fund pays when it buys and sells contracts, which may detract from the Fund's performance.

Cost of Futures Investment Risk. When an Ether Futures Contract is in contango, this will cause the return of the contract to underperform the spot price of ether. When an Ether Futures Contract is in backwardation, this will cause the return of the contract to overperform the spot price of ether. Contango in the Ether Futures Contracts market may have a significant adverse impact on the performance of the Fund and may cause Ether Futures Contracts and the Fund to underperform the spot price of ether. Both contango and backwardation would reduce the Fund's correlation to the spot price of ether and may limit or prevent the Fund from achieving its investment objective.

Leverage Risk. The Fund seeks to achieve and maintain the exposure to the spot price of ether by using leverage inherent in futures contracts. Therefore, the Fund is subject to leverage risk.

Non-Diversification Risk. As a non-diversified fund, the Fund may hold a smaller number of portfolio securities than many other funds. To the extent the Fund invests in a relatively small number of issuers, a decline in the market value of a particular security held by the Fund may affect its value more than if it invested in a larger number of issuers.

Bitwise Investment Manager, LLC serves as the investment advisor of the fund. The Fund is distributed by Foreside Fund Services, LLC which is not affiliated with Bitwise Investment Manager, LLC, Bitwise Asset Management Inc., or any of its affiliates.

Bitwise Bitcoin and Ether Equal Weight Strategy ETF Consolidated Schedule of Investments

December 31, 2023

| | Principal | Value |
|------------------------------------------------------------------------------------------------------------------------------------------------------------------------|--------------|-----------------|
| U.S. Treasury Bills – 35.2% | • | |
| U.S. Treasury Bill, 5.29%, 1/25/2024 ^(a) | | |
| (Cost \$1,195,776) | \$ 1,200,000 | \$ 1,195,962 |
| | | |
| | Shares | |
| Money Market Funds – 44.3% | | |
| DWS Government Money Market Series Institutional, 5.30%(b) | | |
| (Cost \$1,507,422) | 1,507,422 | 1,507,422 |
| Total Investments – 79.5% | | |
| (Cost \$2,703,198) | | \$ 2,703,384 |
| Other Assets in Excess of Liabilities – 20.5% | | 695,970 |
| Net Assets – 100.0% | | \$ 3,399,354 |
| (a) Represents a zero coupon bond. Rate shown reflects the effective yield.(b) Rate shown reflects the 7-day yield as of December 31, 2023. | | |

At December 31, 2023, open Futures Contracts were as follows:

| | Number of Contracts | Notional Value | | Expiration Date | Ur App | Value/ prealized preciation preciation) |
|---------------------------------------|------------------------|-------------------|-----------|--------------------|-----------|--------------------------------------------------|
| Long position contracts: [†] | | | | | | |
| CME Ether Futures | 14 | \$ | 1,636,250 | 1/26/24 | \$ | 35,689 |
| CME Micro Ether Futures | 217 | | 50,723 | 1/26/24 | | (411) |
| CME Micro Bitcoin Futures | 2 | | 8,497 | 1/26/24 | | (422) |
| CME Bitcoin Futures | 8 | | 1,699,400 | 1/26/24 | | (66,378) |
| Total net unrealized depreciation | | | | | \$ | (31,522) |

[†] Cash in the amount of \$724,209 has been pledged as collateral for open Futures Contracts as of December 31, 2023.

Summary of Investment Type

| Industry | % of Net Assets |
|---------------------------------------|--------------------|
| U.S. Treasury Bills. | 35.2% |
| Money Market Funds | 44.3% |
| Total Investments | 79.5% |
| Other Assets in Excess of Liabilities | 20.5% |
| Net Assets | 100.0% |

Bitwise Bitcoin Strategy Optimum Roll ETF Consolidated Schedule of Investments

December 31, 2023

| | Principal | Value |
|------------------------------------------------------------------------------------------------------------------------------------------------------------------------|--------------|-----------------|
| U.S. Treasury Bills – 37.4% | | |
| U.S. Treasury Bill, 5.29%, 1/25/2024 ^(a) | | |
| (Cost \$2,491,174) | \$ 2,500,000 | \$ 2,491,586 |
| | | |
| | Shares | |
| Money Market Funds – 18.1% | | |
| DWS Government Money Market Series Institutional, 5.30%(b) | | |
| (Cost \$1,206,513) | 1,206,513 | 1,206,513 |
| Total Investments – 55.5% | | |
| (Cost \$3,697,687) | | \$ 3,698,099 |
| Other Assets in Excess of Liabilities – 44.5% | | 2,970,133 |
| Net Assets – 100.0% | | \$ 6,668,232 |
| (a) Represents a zero coupon bond. Rate shown reflects the effective yield.(b) Rate shown reflects the 7-day yield as of December 31, 2023. | | |

At December 31, 2023, open Futures Contracts were as follows:

| _ | Number of Contracts | | | Expiration Date | Ap | Value/ nrealized preciation preciation) |
|---------------------------------------|------------------------|----|-----------|--------------------|----|--------------------------------------------------|
| Long position contracts: [†] | | | | | | |
| CME Micro Bitcoin Futures | 68 | \$ | 288,898 | 1/26/24 | \$ | (6,186) |
| CME Bitcoin Futures | 30 | | 6,372,750 | 1/26/24 | | (201,084) |
| Total net unrealized depreciation | | | | | \$ | (207,270) |

[†] Cash in the amount of \$1,168,104 has been pledged as collateral for open Futures Contracts as of December 31, 2023.

Summary of Investment Type

| Industry | % of Net Assets |
|---------------------------------------|--------------------|
| U.S. Treasury Bills. | 37.4% |
| Money Market Funds | 18.1% |
| Total Investments | 55.5% |
| Other Assets in Excess of Liabilities | 44.5% |
| Net Assets | 100.0% |

Bitwise Ethereum Strategy ETF Consolidated Schedule of Investments

December 31, 2023

| | Principal | Value |
|------------------------------------------------------------------------------------------------------------------------------------------------------------------------|------------|-----------------|
| U.S. Treasury Bills – 24.9% | | |
| U.S. Treasury Bill, 5.29%, 1/25/2024 ^(a) | | |
| (Cost \$597,886) | \$ 600,000 | \$ 597,981 |
| | | |
| | Shares | |
| Money Market Funds – 57.5% | | |
| DWS Government Money Market Series Institutional, 5.30%(b) | | |
| (Cost \$1,380,368) | 1,380,368 | 1,380,368 |
| Total Investments – 82.4% | | |
| (Cost \$1,978,254) | | \$ 1,978,349 |
| Other Assets in Excess of Liabilities – 17.6% | | 421,311 |
| Net Assets – 100.0% | | \$ 2,399,660 |
| (a) Represents a zero coupon bond. Rate shown reflects the effective yield.(b) Rate shown reflects the 7-day yield as of December 31, 2023. | | |

At December 31, 2023, open Futures Contracts were as follows:

| _ | Number of Contracts | | | Expiration Date | Un App | /alue/ realized reciation reciation) |
|---------------------------------------|------------------------|----|-----------|--------------------|-----------|-----------------------------------------------|
| Long position contracts: [†] | | | | | | |
| CME Ether Futures | 20 | \$ | 2,337,500 | 1/26/24 | \$ | 26,544 |
| CME Micro Ether Futures | 242 | | 56,567 | 1/26/24 | | 841 |
| Total unrealized appreciation | | | | | \$ | 27,385 |

[†] Cash in the amount of \$391,819 has been pledged as collateral for open Futures Contracts as of December 31, 2023.

Summary of Investment Type

| Industry | % of Net Assets |
|---------------------------------------|--------------------|
| U.S. Treasury Bills | 24.9% |
| Money Market Funds | 57.5% |
| Total Investments | 82.4% |
| Other Assets in Excess of Liabilities | 17.6% |
| Net Assets | 100.0% |

Consolidated Statements of Assets and Liabilities

December 31, 2023

| | Bitwise Bitcoin and Ether Equal Weight Strategy ETF | Bitwise Bitcoin Strategy Optimum Roll ETF | Bitwise Ethereum Strategy ETF |
|----------------------------------------------------------|-----------------------------------------------------------------|-------------------------------------------------------|-------------------------------------|
| Assets | | | |
| Investments, at fair value | \$ 2,703,384 | \$ 3,698,099 | \$ 1,978,349 |
| Cash | _ | 341,118 | _ |
| Deposit at Broker for Futures Contracts | 724,209 | 1,168,104 | 391,819 |
| Unrealized appreciation on Futures Contracts | _ | _ | 27,385 |
| Receivables: | | | |
| Interest | 5,705 | 4,032 | 3,488 |
| Investment adviser | 1,685 | 3,874 | 1,562 |
| Capital shares | | 1,667,143 | |
| Total assets | 3,434,983 | 6,882,370 | 2,402,603 |
| Liabilities | | | |
| Payables: | | | |
| Unrealized depreciation on Futures Contracts | 31,522 | 207,270 | _ |
| Investment advisory fees | 2,421 | 2,994 | 1,381 |
| Due to broker | 1,685 | 3,874 | 1,562 |
| Total liabilities | 35,628 | 214,138 | 2,943 |
| Net Assets | \$ 3,399,355 | \$ 6,668,232 | \$ 2,399,660 |
| Net Assets Consist of | | | |
| Paid-in capital | \$ 3,162,801 | \$ 6,490,484 | \$ 2,180,470 |
| Distributable earnings (loss) | 236,554 | 177,748 | 219,190 |
| Net Assets | | \$ 6,668,232 | \$ 2,399,660 |
| Number of Common Shares outstanding | | 200,004 | 75,004 |
| Net Asset Value, offering and redemption price per share | | \$ 33.34 | \$ 31.99 |
| Investments, at cost | \$ 2,703,198 | \$ 3,697,687 | \$ 1,978,254 |

Bitwise Funds Trust Consolidated Statements of Operations

Period ended December 31, 2023

| | Bitwise Bitcoin and Ether Equal Weight Strategy ETF ⁽¹⁾ | Bitwise Bitcoin Strategy Optimum Roll ETF ⁽²⁾ | Bitwise Ethereum Strategy ETF ⁽¹⁾ |
|-----------------------------------------------------------------|-----------------------------------------------------------------------------------|----------------------------------------------------------------------|-------------------------------------------------------|
| Investment Income | | | |
| Dividend income | \$ 8,369 | \$ 12,293 | \$ 5,030 |
| Interest income | 9,038 | 28,764 | 5,026 |
| Total income | 17,407 | 41,057 | 10,056 |
| Expenses | | | |
| Investment advisory fees | 3,875 | 9,506 | 2,364 |
| Broker expense | 1,068 | 25,699 | 1,180 |
| Other expenses | 1,012 | 2,426 | 670 |
| Total expenses | 5,955 | 37,631 | 4,214 |
| Waiver / Reimbursement | (2,080) | (28,125) | (1,850) |
| Net expenses. | 3,875 | 9,506 | 2,364 |
| Net investment income (loss) | 13,532 | 31,551 | 7,692 |
| Realized and Unrealized Gain (Loss) | | | |
| Net realized gain (loss) from: | | | |
| Investments | (2) | 2 | (1) |
| Futures | 453,190 | 707,158 | 344,810 |
| Net realized gain (loss) | 453,188 | 707,160 | 344,809 |
| Net change in unrealized appreciation (depreciation) on: | | | |
| Investments | 186 | 412 | 95 |
| Futures | (31,522) | (207,270) | 27,385 |
| Net unrealized gain (loss) | (31,336) | (206,858) | 27,480 |
| Net realized and unrealized gain (loss) | 421,852 | 500,302 | 372,289 |
| Net Increase (Decrease) in Net Assets Resulting from Operations | \$ 435,384 | \$ 531,853 | \$ 379,981 |

⁽¹⁾ For the period September 29, 2023 (commencement of operations) through December 31, 2023.(2) For the period March 20, 2023 (commencement of operations) through December 31, 2023.

Bitwise Funds Trust Consolidated Statements of Changes in Net Assets

| | Bitwise Bitcoin and Ether Equal Weight Strategy ETF | Bitwise Bitcoin Strategy Optimum Roll ETF | Bitwise Ethereum Strategy ETF |
|-----------------------------------------------------------------|-----------------------------------------------------------------|-------------------------------------------------------|----------------------------------------------------|
| | For the period September | For the period March 20, | For the period September |
| | 29, 2023 ⁽¹⁾ to December 31, 2023 | 2023 ⁽¹⁾ to December 31, 2023 | 29, 2023 ⁽¹⁾ to December 31, 2023 |
| Increase (Decrease) in Net Assets from Operations | | | |
| Net investment income (loss) | \$ 13,532 | \$ 31,551 | \$ 7,692 |
| Net realized gain (loss) | 453,188 | 707,160 | 344,809 |
| Net change in net unrealized appreciation (depreciation) | (31,336) | (206,858) | 27,480 |
| Net increase (decrease) in net assets resulting from operations | 435,384 | 531,853 | 379,981 |
| Distributions to shareholders | (198,830) | (235,273) | (160,791) |
| Fund Shares Transactions | | | |
| Proceeds from shares sold | 3,162,801 | 8,486,548 | 2,180,470 |
| Value of shares redeemed | | <u>(2,114,896)</u> 6,371,652 | <u> </u> |
| Total net increase (decrease) in net assets | | 6,668,232 | 2,399,660 |
| Net Assets | | | |
| Beginning of period | | | |
| End of period | \$ 3,399,355 | \$ 6,668,232 | \$ 2,399,660 |
| Changes in Shares Outstanding | | | |
| Shares outstanding, beginning of period | | _ | |
| Shares sold | | 275,004 | 75,004 |
| Shares redeemed | | (75,000) | |
| Shares outstanding, end of period | 100,004 | 200,004 | 75,004 |

⁽¹⁾ Commencement of operations.

Bitwise Funds Trust Consolidated Financial Highlights

| Bitwise Bitcoin and Ether Equal Weight Strategy ETF | | eriod Ended ecember 31, |
|---------------------------------------------------------------------------------------------------------------------------------------------------------------------------------------------------------------------------------------------------------------------------------------------------------------------------------------------------------------------------------------------------|----|------------------------------------------------------------------------------------------------|
| Selected Per Share Data | | 2023 ^(a) |
| Net Asset Value, beginning of period | \$ | 25.00 |
| Net investment income (loss) ^(b) | | 0.24 |
| Net realized and unrealized gain (loss) | | 10.74 |
| Total from investment operations | | 10.98 |
| Less distributions from: | | |
| Net investment income | | |
| Total distributions | | |
| Net Asset Value, end of period | \$ | |
| Total Return (%) | | 43.70 ^(c) |
| Ratios to Average Net Assets ^(d) and Supplemental Data | _ | _ |
| Net Assets, end of period (\$ millions) | \$ | 3 |
| Ratio of expenses before fee waiver (%) | | 1.31 ^(e) |
| Ratio of expenses after fee waiver (%) | | 0.85 ^(e) |
| Ratio of net investment income (loss) (%) | | 2.97 ^(e) |
| Portfolio turnover rate (%) ^(f) | | O(c) |
| Bitwise Bitcoin Strategy Optimum Roll ETF Selected Per Share Data | | eriod Ended ecember 31, 2023 ^(g) |
| Net Asset Value, beginning of period | \$ | 25.00 |
| | | |
| Income (loss) from investment operations: | | |
| Income (loss) from investment operations: Net investment income (loss) ^(b) | | 0.61 |
| | | |
| Net investment income (loss) ^(b) | | 9.61 |
| Net investment income (loss) ^(b) . Net realized and unrealized gain (loss). Total from investment operations Less distributions from: | | 9.61 10.22 |
| Net investment income (loss) ^(b) Net realized and unrealized gain (loss). Total from investment operations Less distributions from: Net investment income | | 9.61 10.22 (1.88) |
| Net investment income (loss) ^(b) . Net realized and unrealized gain (loss). Total from investment operations Less distributions from: | | 9.61 10.22 (1.88) |
| Net investment income (loss) ^(b) Net realized and unrealized gain (loss). Total from investment operations Less distributions from: Net investment income Total distributions. | | 9.61 10.22 (1.88) (1.88) |
| Net investment income (loss) ^(b) Net realized and unrealized gain (loss) Total from investment operations Less distributions from: Net investment income Total distributions Net Asset Value, end of period | | 9.61 10.22 (1.88) (1.88) 33.34 |
| Net investment income (loss) ^(b) Net realized and unrealized gain (loss) Total from investment operations Less distributions from: Net investment income Total distributions Net Asset Value, end of period Total Return (%). | \$ | 9.61 10.22 (1.88) (1.88) 33.34 |
| Net investment income (loss) ^(b) Net realized and unrealized gain (loss) Total from investment operations Less distributions from: Net investment income Total distributions Net Asset Value, end of period Total Return (%). Ratios to Average Net Assets ^(h) and Supplemental Data | \$ | 9.61 10.22 (1.88) (1.88) 33.34 40.56 ^(c) |
| Net investment income (loss) ^(b) Net realized and unrealized gain (loss) Total from investment operations Less distributions from: Net investment income Total distributions Net Asset Value, end of period Total Return (%) Ratios to Average Net Assets ^(h) and Supplemental Data Net Assets, end of period (\$ millions) | \$ | 9.61 10.22 (1.88) (1.88) 33.34 40.56 ^(c) |
| Net investment income (loss) ^(b) Net realized and unrealized gain (loss) Total from investment operations Less distributions from: Net investment income Total distributions Net Asset Value, end of period Total Return (%). Ratios to Average Net Assets ^(h) and Supplemental Data Net Assets, end of period (\$ millions). Ratio of expenses before fee waiver (%) | \$ | 9.61 10.22 (1.88) (1.88) 33.34 40.56 ^(c) 7 3.36 ^(e) |

- (a) For the period September 29, 2023 (commencement of operations) through December 31, 2023.
- (b) Per share amounts have been calculated using the average shares outstanding.
- (c) Not annualized.
- (d) For the period October 2, 2023 (commencement of Fund expenses) through December 31, 2023.
- (e) Annualized.
- (f) Excludes the impact of in-kind transactions related to the processing of capital share transactions.
- (g) For the period March 20, 2023 (commencement of operations) through December 31, 2023.
- (h) For the period March 21, 2023 (commencement of Fund expenses) through December 31, 2023.

Bitwise Funds Trust Consolidated Financial Highlights (Continued)

| Bitwise Ethereum Strategy ETF Selected Per Share Data | Dec | iod Ended cember 31, 2023 ^(a) |
|-------------------------------------------------------|-----|------------------------------------------------|
| Net Asset Value, beginning of period | \$ | 25.00 |
| Net investment income (loss) ^(b) | | 0.21 |
| Net realized and unrealized gain (loss) | | 8.92 |
| Total from investment operations | | |
| Net investment income | | (2.14) |
| Total distributions | | (2.14) |
| Net Asset Value, end of period | \$ | 31.99 |
| Total Return (%) | | 36.47 ^(c) |
| Net Assets, end of period (\$ millions) | \$ | 2 |
| Ratio of expenses before fee waiver (%) | | 1.52 ^(e) |
| Ratio of expenses after fee waiver (%) | | $0.85^{(e)}$ |
| Ratio of net investment income (loss) (%) | | 2.77 ^(e) |
| Portfolio turnover rate (%) ^(f) | | O(c) |

- (a) For the period September 29, 2023 (commencement of operations) through December 31, 2023.
- (b) Per share amounts have been calculated using the average shares outstanding.
- (c) Not annualized.
- (d) For the period October 2, 2023 (commencement of Fund expenses) through December 31, 2023.
- (e) Annualized.
- (f) Excludes the impact of in-kind transactions related to the processing of capital share transactions.

Bitwise Funds Trust Notes to Consolidated Financial Statements

December 31, 2023

1. Organization

Bitwise Funds Trust (the "Trust") is registered under the Investment Company Act of 1940, as amended (the "1940 Act"), as an open-end registered management investment company organized on April 28, 2022 as a Delaware Statutory Trust.

As of December 31, 2023, the Trust consists of four investment series of exchange-traded funds ("ETFs") (each a "Fund" and collectively, the "Funds") in operation and trading. These financial statements report on three of the four Funds listed below:

Bitwise Bitcoin and Ether Equal Weight Strategy ETF

Bitwise Bitcoin Strategy Optimum Roll ETF

Bitwise Ethereum Strategy ETF

Each Fund is a non-diversified series of the Trust.

Bitwise Investment Manager, LLC (the "Adviser") serves as investment adviser to the Trust and has overall responsibility for the general management and administration of the Funds, subject to the supervision of the Trust's Board of Trustees (the "Board").

Each Fund offers shares that are listed and traded on the NYSE Arca, Inc. ("NYSE Arca"). Unlike conventional mutual funds, each Fund issues and redeems shares ("Shares" or "Fund Shares") on a continuous basis, at net asset value ("NAV"), only in large specified lots of 25,000 shares, each called a "Creation Unit", to authorized participants. An authorized participant is either (i) a broker-dealer or other participant in the clearing process through Continuous Net Settlement System of the National Securities Clearing Corporation or (ii) a Depository Trust Company participant and, in each case, must have executed a participant agreement with the Distributor. Shares are not individually redeemable securities of the Funds, and owners of shares may acquire those shares from the Funds or tender such shares for redemption to the Fund, in Creation Units only.

| Fund | Investment objective |
|-----------------------------------------------------|----------------------------------------------------------------|
| Bitwise Bitcoin and Ether Equal Weight Strategy ETF | The Fund seeks to provide investors with capital appreciation. |
| Bitwise Bitcoin Strategy Optimum Roll ETF | The Fund seeks to provide investors with capital appreciation. |
| Bitwise Ethereum Strategy ETF | The Fund seeks to provide investors with capital appreciation. |

2. Consolidation of Subsidiary

The Consolidated Schedules of Investments, Consolidated Statements of Assets and Liabilities, Consolidated Statements of Operations, Consolidated Statement of Changes in Net Assets, and the Consolidated Financial Highlights of the Funds listed below include the accounts of a wholly owned subsidiary (each, a "Subsidiary"). All inter-company accounts and transactions have been eliminated in consolidation.

Each Subsidiary is a Cayman Islands exempted company with limited liability. For tax purposes, each Fund is required to increase its taxable income by its proportionate share of its respective share of the applicable Subsidiary's income. Net losses incurred by each Subsidiary cannot offset income earned by the respective Fund and cannot be carried back or forward by the Subsidiary to offset income from prior or future years.

| Fund | Wholly Owned Subsidiary |
|-----------------------------------------------------|------------------------------------------------------------------------|
| Bitwise Bitcoin and Ether Equal Weight Strategy ETF | Bitwise Bitcoin and Ether Equal Weight Strategy Cayman Subsidiary, LLC |
| Bitwise Bitcoin Strategy Optimum Roll ETF | Bitwise Bitcoin Strategy Optimum Yield Cayman Subsidiary, LLC |
| Bitwise Ethereum Strategy ETF | Bitwise Ethereum Strategy Cayman Subsidiary, LLC |

A summary of each Fund's investment in its corresponding subsidiary is as follows:

| Fund | Inception Date of Subsidiary | Subsidiary Net Assets at December 31, 2023 | % of Fund's Consolidated Total Assets at December 31, 2023 |
|-----------------------------------------------------|---------------------------------|--------------------------------------------------|---------------------------------------------------------------------|
| Bitwise Bitcoin and Ether Equal Weight Strategy ETF | September 29, 2023 | \$692,687 | 20.2% |
| Bitwise Bitcoin Strategy Optimum Roll ETF | March 20, 2023 | \$1,301,951 | 18.9% |
| Bitwise Ethereum Strategy ETF | September 29, 2023 | \$419,205 | 17.5% |

3. Significant Accounting Policies

The financial statements have been prepared in conformity with U.S. generally accepted accounting principles ("U.S. GAAP"), which require management to make certain estimates and assumptions that affect the reported amounts and disclosures in the financial statements. Actual results could differ from those estimates. The Funds qualify as an investment company under Topic 946 of the Accounting Standards Codification of U.S. GAAP. The following is a summary of significant accounting policies followed by the Funds.

Notes to Consolidated Financial Statements (Continued)

December 31, 2023

Valuation of Investments

The Board has adopted procedures for valuing portfolio securities in circumstances where market quotes are not readily available. In accordance with Rule 2a-5 under the Investment Company Act of 1940, the Board has designated the Adviser as its valuation designee (the "Valuation Designee"). As Valuation Designee, the Adviser, subject to the oversight of the Board, is responsible for making fair value determinations. The Adviser's day-to-day responsibilities as Valuation Designee are performed by a valuation committee established by the Advisor ("the Valuation Committee").

The NAV of the Funds' shares is calculated each business day as of the close of regular trading on the New York Stock Exchange, generally 4:00 p.m. Eastern Time. NAV per share is calculated by dividing a Fund's net assets by the number of Fund shares outstanding.

The Funds' investments are valued using procedures approved by the Board and are generally valued using market valuations. A market valuation generally means a valuation (i) obtained from an exchange, a pricing service, or a major market maker (or dealer) or (ii) based on a price quotation or other equivalent indication of value supplied by an exchange, a pricing service, or a major market maker (or dealer). A price obtained from a pricing service based on such pricing service's valuation matrix may be considered a market valuation. Any assets or liabilities denominated in currencies other than the U.S. dollar are converted into U.S. dollars at the current market rates on the date of valuation as quoted by one or more sources.

Fixed income and debt securities are valued based on prices received from pricing services. The pricing services use multiple valuation techniques to determine the valuation of the fixed income securities. In instances where sufficient market activity exists, the pricing services may utilize a market-based approach through which trades or quotes from market makers are used to determine the valuation. Fixed income and debt securities are generally categorized as Level 2 of the fair value hierarchy.

Futures contracts are generally valued at the settlement prices established each day on the exchange on which they are traded and are categorized as Level 1.

Investments in open-ended investment companies are valued at their reported NAV each business day and are categorized as Level 1.

If market quotations are not readily available, securities will be valued at their fair market value as determined using the "fair value" procedures approved by the Board. Fair value pricing involves subjective judgments and it is possible that the fair value determined for a security may be materially different than the value that could be realized upon the sale of that security. The fair value prices can differ from market prices when they become available or when a price becomes available. The Board has designated the Adviser, as Valuation Designee, to perform fair valuation determinations pursuant to the fair valuation procedures approved by the Board. In undertaking these determinations, the Adviser's Valuation Committee may also enlist third party consultants such as an audit firm or financial officer of a security issuer on an as-needed basis to assist in determining a security-specific fair value. These securities are either categorized as Level 2 or 3 of the fair value hierarchy depending on the relevant inputs used. The Board reviews and ratifies the execution of this process and the resultant fair value prices at least quarterly to assure the process produces reliable results.

Each Fund categorizes the inputs to valuation techniques used to value its investments into a disclosure hierarchy consisting of three levels as shown below:

- Level 1 Quoted prices in active markets for identical assets that the Funds have the ability to access.
- Level 2 Other significant observable inputs (including quoted prices for similar securities, interest rates, prepayment speeds, credit risk, etc.).
- Level 3 Significant unobservable inputs (including the Fund's own assumptions in determining the fair value of investments).

The inputs or methodology used for valuing securities are not necessarily an indication of the risk associated with investing in those securities.

The following is a summary of the valuations as of December 31, 2023 for each Fund based upon the three levels defined above:

Bitwise Bitcoin and Ether Equal Weight Strategy ETF

| <u>Assets</u> | Level 1 | Level 2 | Level 3 | Total |
|---------------------|-----------------|-----------------|-------------|-----------------|
| U.S. Treasury Bills | \$ | \$ 1,195,962 | \$ _ | \$ 1,195,962 |
| Money Market Funds | 1,507,422 | _ | _ | 1,507,422 |
| Futures | 35,689 | _ | | 35,689 |
| TOTAL | \$ 1,543,111 | \$ 1,195,962 | \$ _ | \$ 2,739,073 |

Notes to Consolidated Financial Statements (Continued)

December 31, 2023

| Liabilities Futures | <u>\$</u> \$ | (67,211) (67,211) | \$ \$ | Level 2 | \$ \$ \$ | Level 3 | \$ \$ | Total (67,211) (67,211) |
|-------------------------------------------|-----------------|-----------------------------------|----------|-------------------|----------------|------------------|----------|---------------------------------------------------|
| Bitwise Bitcoin Strategy Optimum Roll ETF | | | | | | | | |
| <u>Assets</u> | | Level 1 | | Level 2 | | Level 3 | | Total |
| U.S. Treasury Bills | | _ | | 2,491,586 | | _ | | 2,491,586 |
| Money Market Funds | | 1,206,513 | | _ | | | | 1,206,513 |
| TOTAL | \$ | 1,206,513 | \$ | 2,491,586 | \$ | <u> </u> | \$ | 3,698,099 |
| | | | | | | | | |
| <u>Liabilities</u> | | (207 270) | | Level 2 | | Level 3 | | (207 270) |
| Liabilities Futures TOTAL | \$ | Level 1 (207,270) (207,270) | \$ | Level 2 — — | <u> </u> | Level 3 | \$ | Total (207,270) (207,270) |
| Futures | \$ | (207,270) | \$ | Level 2 Level 2 | \$ | Level 3 Level 3 | \$ | (207,270) |
| Futures | \$ | (207,270) (207,270) | \$ | - | \$ | - | \$ | (207,270) (207,270) |
| Futures | \$ | (207,270) (207,270) | \$ | Level 2 | \$ | - | \$ | (207,270) (207,270) |
| Futures | \$ | (207,270) (207,270) Level 1 | \$ | Level 2 | \$ | - | \$ | (207,270) (207,270) Total 597,981 |

Cash

Cash consists of cash on deposit with a major financial institution which may exceed federally insured limits.

Investment Transactions and Related Income

For financial reporting purposes, investment transactions are reported on the trade date. However, for daily NAV determination, portfolio securities transactions are reflected no later than in the first calculation on the first business day following trade date. Dividend income is recorded on the ex-dividend date. Interest income is recognized on an accrual basis and includes, where applicable, the amortization of premium or accretion of discount based on effective yield. Gains or losses realized on sales of securities are determined using the specific identification method by comparing the identified cost of the security lot sold with the net sales proceeds. Dividend income on the Statements of Operations is shown net of any foreign taxes withheld on income from foreign securities, which are provided for in accordance with each Fund's understanding of the applicable tax rules and regulations.

Income Tax Information and Distributions to Shareholders

It is the Funds' policy to comply with all requirements of the Internal Revenue Code of 1986, as amended ("the Code"). Each Fund intends to qualify for and to elect treatment as a separate Regulated Investment Company ("RIC") under Subchapter M of the Code. It is each Fund's policy to pay out dividends from net investment income at least annually. Taxable net realized gains from investment transactions, reduced by capital loss carryforwards, if any, will be declared and distributed to shareholders at least annually. The capital loss carryforward amount, if any, will be available to offset future net capital gains. Each Fund may occasionally be required to make supplemental distributions at some other time during the year. Each Fund reserves the right to declare special distributions if, in its reasonable discretion, such action is necessary or advisable to preserve the status of the Fund as a RIC or to avoid imposition of income or excise taxes on undistributed income. Dividends and distributions to shareholders, if any, will be recorded on the ex-dividend date. The amount of dividends and distributions from net investment income and net realized capital gains will be determined in accordance with federal income tax regulations which may differ from U.S. GAAP. These "book/tax" differences are either considered temporary or permanent in nature. To the extent these differences are permanent in nature, such amounts will be reclassified at the end of the year within the components of net assets based on their federal tax treatment; temporary differences do not require reclassification. Each Fund may utilize equalization accounting for tax purposes and designate earnings and profits, including net realized gains distributions, which exceed earnings and profits for the full year for tax purposes, will be reported as a tax return of capital.

In accordance with U.S. GAAP requirements regarding accounting for uncertainties in income taxes, management has analyzed the Fund's tax positions expected to be taken on foreign, federal and state income tax returns for all open tax years and has concluded that no provision for income tax is required in the Fund's financial statement.

Each Fund will recognize interest and penalties, if any, related to uncertain tax positions as income tax expense on the Statement of Operations.

Bitwise Funds Trust Notes to Consolidated Financial Statements (Continued)

December 31, 2023

Derivative Financial Instruments

Futures Contracts

A futures contract provides for the future sale by one party and purchase by another party of a specified amount of a specific financial instrument (e.g., units of a stock index) for a specified price, date, time and place designated at the time the contract is made. Brokerage fees are paid when a futures contract is bought or sold and margin deposits must be maintained. Unlike when a Fund purchases or sells a security, no price would be paid or received by a Fund upon the purchase or sale of a futures contract. Upon entering into a futures contract, and to maintain a Fund's open positions in futures contracts, a Fund would be required to deposit with its custodian or futures broker in a segregated account in the name of the futures broker an amount of cash, U.S. government securities, suitable money market instruments, or other liquid securities, known as "initial margin." The margin required for a particular futures contract is set by the exchange on which the contract is traded, and may be significantly modified from time to time by the exchange during the term of the contract. If the price of an open futures contract changes (by increase in underlying instrument or index in the case of a sale or by decrease in the case of a purchase) so that the loss on the futures contract reaches a point at which the margin on deposit does not satisfy margin requirements, the broker will require an increase in the margin. However, if the value of a position increases because of favorable price changes in the futures contract so that the margin deposit exceeds the required margin, the broker will pay the excess to a Fund.

These subsequent payments, called "variation margin," to and from the futures broker, are made on a daily basis as the price of the underlying assets fluctuate making the long and short positions in the futures contract more or less valuable, a process known as "marking to the market." A Fund expects to earn interest income on margin deposits.

The primary risks associated with the use of futures contracts are (a) the imperfect correlation between the change in market value of the instruments held by a Fund and the price of the forward or futures contract; (b) possible lack of a liquid secondary market for a forward or futures contract and the resulting inability to close a forward or futures contract when desired; (c) investments in futures contracts involves leverage, which means a small percentage of assets in futures can have a disproportionately large impact on a Fund and a Fund can lose more than the principal amount invested; (d) losses caused by unanticipated market movements, which are potentially unlimited; (e) the adviser's inability to predict correctly the direction of securities prices, interest rates, currency exchange rates and other economic factors; (f) the possibility that the counterparty will default in the performance of its obligations; and (g) if a Fund has insufficient cash, it may have to sell securities from its portfolio to meet daily variation margin requirements, and a Fund may have to sell securities at a time when it may be disadvantageous to do so.

The following table summarizes the value of the Funds' derivative instruments held as of December 31, 2023 and the related location in the accompanying Statement of Assets and Liabilities or Consolidated Statement of Assets and Liabilities, presented by primary underlying risk exposure:

| Fund | Asse | t Derivati | ves | Liabilit | atives | |
|-----------------------------------------------------|------------------------------------|------------|--------|------------------------------------------|--------|-----------|
| Bitwise Bitcoin and Ether Equal Weight Strategy ETF | | | | | | |
| | Unrealized appreciation | | | Unrealized depreciation | | |
| Crypto Assets | on Futures Contracts* | \$ | 35,689 | on Futures Contracts* | \$ | (67,211) |
| Bitwise Bitcoin Strategy Optimum Roll ETF | | | | | | |
| | Unrealized | | | Unrealized | | |
| | appreciation | | | depreciation | | |
| | on Futures | | | on Futures | | |
| Crypto Assets | Contracts* | \$ | _ | Contracts* | \$ | (207,270) |
| Bitwise Ethereum Strategy ETF | | | | | | |
| - | Unrealized appreciation on Futures | | | Unrealized depreciation on Futures | | |
| Crypto Assets | Contracts* | \$ | 27,385 | Contracts* | \$ | _ |

^{*} Includes cumulative unrealized appreciation or unrealized cumulative depreciation on Futures Contracts as disclosed in the Schedule of Investments.

For the period ended December 31, 2023, realized gains/(losses) and the change in unrealized appreciation/(depreciation) on Futures Contracts by risk type, as disclosed in the Statements of Operations, is as follows:

Notes to Consolidated Financial Statements (Continued)

December 31, 2023

| Fund | Risk Type | Re | alized Gain/ (Loss) | A | Unrealized Appreciation/ (Depreciation) | | |
|-----------------------------------------------------|--------------|----|------------------------|----|-----------------------------------------|--|--|
| Bitwise Bitcoin and Ether Equal Weight Strategy ETF | Crypto Asset | \$ | 453,190 | \$ | (31,522) | | |
| Bitwise Bitcoin Strategy Optimum Roll ETF | Crypto Asset | \$ | 707,158 | \$ | (207,270) | | |
| Bitwise Ethereum Strategy ETF | Crypto Asset | \$ | 344,810 | \$ | 27,385 | | |

For the period ended December 31, 2023, the average monthly notional volume of derivatives was as follows:

| Fund | Contracts (Contract Value) | | |
|-----------------------------------------------------|-------------------------------|--|--|
| Bitwise Bitcoin and Ether Equal Weight Strategy ETF | \$ 2,190,048 | | |
| Bitwise Bitcoin Strategy Optimum Roll ETF | 1,851,244 | | |
| Bitwise Ethereum Strategy ETF | 1,538,037 | | |

4. Investment Advisory Agreement and Other Agreements

The Adviser has overall responsibility for the general management and administration of the Funds, subject to the oversight of the Board. Under an investment advisory agreement between the Trust, on behalf of the Funds, and the Adviser (the "Investment Advisory Agreement"), the Adviser is responsible for arranging sub-advisory, transfer agency, custody, fund administration, and all other non-distribution related services for the Funds to operate.

For its investment advisory services to the Funds below, the Adviser is entitled to receive a management fee from each Fund based on the Fund's average daily net assets, computed and accrued daily and payable monthly, at an annual rate equal to:

| Fund | Management Fee |
|-----------------------------------------------------|----------------|
| Bitwise Bitcoin and Ether Equal Weight Strategy ETF | 0.85% |
| Bitwise Bitcoin Strategy Optimum Roll ETF | 0.85% |
| Bitwise Ethereum Strategy ETF | 0.85% |

For the Bitwise Bitcoin Strategy Optimum Roll ETF, the Adviser has contractually agreed to waive its advisory fees and/or assume as its own expense certain expenses otherwise payable by the Fund to the extent necessary to ensure that total annual fund operating expenses do not exceed 0.85% of average daily net assets until February 6, 2025.

For the period ended December 31, 2023, the Adviser reimbursed the Fund or will reimburse the Fund for broker expenses and other trading expenses.

As of December 31, 2023, the Fund had a receivable from Adviser for \$3,874. The Adviser reimbursed the Fund on January 5, 2024.

| Fund | Expenses |
|-------------------------------------------|------------|
| | Reimbursed |
| Bitwise Bitcoin Strategy Optimum Roll ETF | \$ 28,125 |

For the Funds below, the Adviser has contractually agreed to waive its advisory fees and/or assume as its own expense certain expenses otherwise payable by the Funds to the extent necessary to ensure that total annual Fund operating expenses do not exceed 0.85% of average daily net assets until October 2, 2025.

For the period ended December 31, 2023, the Adviser reimbursed the Funds for broker expenses and other trading expenses as follows:

| Fund | Expenses |
|-----------------------------------------------------|------------|
| | Reimbursed |
| Bitwise Bitcoin and Ether Equal Weight Strategy ETF | \$ 2,080 |
| Bitwise Ethereum Strategy ETF | 1,850 |

As of December 31, 2023, the Bitwise Bitcoin and Ether Equal Weight Strategy ETF had a receivable from Adviser for \$1,685 and the Bitwise Ethereum Strategy ETF had a receivable from Adviser for \$1,562. The Adviser reimbursed both Funds on January 5, 2024.

This unitary management fee is designed to pay each Fund's expenses and to compensate the Adviser for the services it provides to the Funds. Out of the unitary management fee, the Adviser pays substantially all expenses of the Funds, including the cost of transfer agency, custody, fund administration, legal, audit and other service and license fees. However, the Adviser is not responsible for distribution and

Notes to Consolidated Financial Statements (Continued)

December 31, 2023

service fees payable pursuant to a Rule 12b-1 plan, if any, brokerage commissions and other expenses connected with the execution of portfolio transactions, taxes, interest, and extraordinary expenses.

Vident Asset Management (the "Sub-Adviser") serves as the Sub-Adviser to the Bitwise Bitcoin Strategy Optimum Roll ETF. In this capacity, the Sub-Adviser is responsible for trading portfolio securities for the Fund, including selecting broker-dealers to execute purchase and sale transactions or in connection with any rebalancing, subject to the supervision of the Adviser and the Board. For its services, the Sub-Adviser is entitled to a fee by the Adviser. The Fund does not directly compensate the Sub-Adviser.

For the Bitwise Bitcoin and Ether Equal Weight Strategy ETF and the Bitwise Ethereum Strategy ETF, the Adviser is responsible for trading portfolio securities for the Funds, including selecting broker-dealers to execute purchase and sale transactions or in connection with any rebalancing.

The Bank of New York Mellon, a wholly-owned subsidiary of The Bank of New York Mellon Corporation, serves as Administrator, Custodian, Accounting Agent and Transfer Agent for the Funds.

Foreside Financial Services, LLC (the "Distributor") serves as the distributor of Creation Units for the Funds on an agency basis. The Distributor does not maintain a secondary market in shares of the Funds.

A Trustee and certain Officers of the Funds are also employees of the Adviser and receive no compensation from the Funds.

5. Fund Share Transactions

The Funds issues and redeems shares at NAV only in large blocks of 25,000 Shares (each block of shares is called a "Creation Unit"). Creation Units are issued and redeemed primarily in-kind for securities but may include cash. Individual shares may only be purchased and sold in secondary market transactions through brokers. Except when aggregated in Creation Units in transactions with Authorized Participants, the shares are not redeemable securities of the Funds.

Fund Shares are listed and traded on the Exchange on each day that the Exchange is open for business ("Business Day"). Each Fund's Shares may only be purchased and sold on the Exchange through a broker-dealer. Because each Fund's Shares trade at market prices rather than at their NAV, Shares may trade at a price equal to the NAV, greater than NAV (premium) or less than NAV (discount).

6. Federal Income Taxes

As of December 31, 2023, the components of accumulated earnings (losses) on a tax basis were as follows:

| Fund | Undistributed Ordinary Income | | | Total Accumulated Earnings (Losses) |
|-----------------------------------------------------|----------------------------------|--------|------------|-------------------------------------|
| Bitwise Bitcoin and Ether Equal Weight Strategy ETF | . \$ 202 | \$ (2) | \$ 236,354 | \$ 236,554 |
| Bitwise Bitcoin Strategy Optimum Roll ETF | . 5,286 | `- | 172,462 | 177,748 |
| Bitwise Ethereum Strategy ETF | . 867 | (1) | 218,324 | 219,190 |

The tax character of dividends and distributions declared for the years ended December 31, 2023 were as follows:

| Fund | Ordinary ncome* | ong Term oital Gains |
|-----------------------------------------------------|--------------------|-------------------------|
| Bitwise Bitcoin and Ether Equal Weight Strategy ETF | \$ 198,830 | \$ _ |
| Bitwise Bitcoin Strategy Optimum Roll ETF | 235,273 | _ |
| Bitwise Ethereum Strategy ETF | 160,791 | _ |

^{*} For tax purposes short-term capital gain distributions are considered ordinary income distributions.

At December 31, 2023, for Federal income tax purposes, the Funds have capital loss carryforwards available as shown in the table below, to the extent provided by regulations, to offset future capital gains for an unlimited period. To the extent that these loss carryforwards are used to offset future capital gains, it is probable that the capital gains so offset will not be distributed to shareholders.

| Fund | Short-Te | erm | Long | g-Term | Total | Amount |
|-----------------------------------------------------|----------|-----|------|--------|-------|--------|
| Bitwise Bitcoin and Ether Equal Weight Strategy ETF | \$ | 2 | \$ | | \$ | 2 |
| Bitwise Ethereum Strategy ETF | | 1 | | _ | | 1 |

Notes to Consolidated Financial Statements (Continued)

December 31, 2023

For the fiscal year ended December 31, 2023, the effect of permanent "book/tax" reclassifications to the components of net assets are included below. These differences are primarily due to recognition of certain foreign currency gains (losses) as ordinary income (loss), Passive Foreign Investment Companies ("PFICs"), redemptions-in-kind, partnership investments, and accrued foreign capital gain taxes.

| Fund | Distributable earnings (loss) | Paid-in Capital |
|-----------------------------------------------------|-------------------------------|-----------------|
| Bitwise Bitcoin and Ether Equal Weight Strategy ETF | \$ — | \$ — |
| Bitwise Bitcoin Strategy Optimum Roll ETF | (118,832) | 118,832 |
| Bitwise Ethereum Strategy ETF | _ | _ |

As of December 31, 2023, the aggregate cost of investments for federal income tax purposes, the net unrealized appreciation or depreciation and the aggregated gross unrealized appreciation (depreciation) on investments were as follows:

| Fund | Aggregate Tax Cost | Net Unrealized Appreciation (Depreciation) | Aggregate Gross Unrealized Appreciation | Aggregate Gross Unrealized (Appreciation) |
|-----------------------------------------------------|-----------------------|--------------------------------------------------|--------------------------------------------------|----------------------------------------------------|
| Bitwise Bitcoin and Ether Equal Weight Strategy ETF | \$ 2,435,508 | \$ 267,876 | \$ 452,851 | \$ (184,975) |
| Bitwise Bitcoin Strategy Optimum Roll ETF | 3,318,367 | 379,732 | 707,345 | (327,613) |
| Bitwise Ethereum Strategy ETF | 1,787,410 | 190,939 | 344,455 | (153,516) |

7. Subsequent Events

For the period ended January 1, 2024 through February 28, 2024, Bitwise Bitcoin and Ether Equal Weight Strategy ETF, Bitwise Bitcoin Optimum Roll ETF and Bitwise Ethereum Strategy ETF created 25,000, 25,000 and 75,000 shares for approximately \$905,870, \$841,370 and \$2,781,124, respectively. Bitwise Bitcoin Optimum Roll ETF redeemed 75,000 shares for approximately \$2,667,964.

In preparing these financial statements, management has evaluated events and transactions for potential recognition or disclosure through the date this financial statements were available to be issued. Management has determined that there were no material events that would require disclosure in the Funds' financial statements, which occurred during the period subsequent to December 31, 2023.

Bitwise Funds Trust Report of Independent Registered Public Accounting Firm

To the Shareholders and Board of Trustees

Bitwise Funds Trust:

Opinion on the Consolidated Financial Statements

We have audited the accompanying consolidated statements of assets and liabilities of Bitwise Bitcoin Strategy Optimum Roll ETF, Bitwise Bitcoin and Ethereum Equal Weight Strategy ETF, and Bitwise Ethereum Strategy ETF and their subsidiaries (the Funds) each a series of Bitwise Funds Trust, including the consolidated schedules of investments as of December 31, 2023, the related consolidated statements of operations and changes in net assets for the period March 20, 2023 (commencement of operations) through December 31, 2023 with respect to Bitwise Bitcoin Strategy Optimum Roll ETF, the related statements of operations and changes in net assets for the period September 29, 2023 (commencement of operations) through December 31, 2023 with respect to Bitwise Bitcoin and Ether Equal Weight Strategy ETF and Bitwise Ethereum Strategy ETF and the related notes (collectively, the consolidated financial statements) and the consolidated financial highlights for the period March 20, 2023 through December 31, 2023 with respect to Bitwise Bitcoin Strategy Optimum Roll ETF, and for the period September 29, 2023 through December 31, 2023 with respect to Bitwise Bitcoin and Ether Equal Weight Strategy ETF and Bitwise Ethereum Strategy ETF. In our opinion, the consolidated financial statements and consolidated financial highlights present fairly, in all material respects, the financial position of the Funds as of December 31, 2023, the results of their operations, the changes in their net assets, and the financial highlights for the periods then ended, in conformity with U.S. generally accepted accounting principles.

Basis for Opinion

These consolidated financial statements are the responsibility of the Funds' management. Our responsibility is to express an opinion on these consolidated financial statements based on our audits. We are a public accounting firm registered with the Public Company Accounting Oversight Board (United States) (PCAOB) and are required to be independent with respect to the Funds in accordance with the U.S. federal securities laws and the applicable rules and regulations of the Securities and Exchange Commission and the PCAOB.

We conducted our audits in accordance with the standards of the PCAOB. Those standards require that we plan and perform the audit to obtain reasonable assurance about whether the consolidated financial statements are free of material misstatement, whether due to error or fraud. Our audits included performing procedures to assess the risks of material misstatement of the consolidated financial statements, whether due to error or fraud, and performing procedures that respond to those risks. Such procedures included examining, on a test basis, evidence regarding the amounts and disclosures in the consolidated financial statements. Our audits also included evaluating the accounting principles used and significant estimates made by management, as well as evaluating the overall presentation of the consolidated financial statements. We believe that our audits provide a reasonable basis for our opinion.

We have served as the auditor of one or more Bitwise Funds Trust investment companies since 2022.

/s/ KPMG LLP New York, New York February 28, 2024

Bitwise Funds Trust Fees and Expenses (Unaudited)

As a shareholder of a Fund, you incur two types of costs: (1) transaction costs, including brokerage commissions paid on purchases and sales of Fund shares, and (2) ongoing costs, including unitary management fees and other Fund expenses. In the most recent six-month period the Fund limited these expenses; had they not done so, expenses would have been higher. The expense examples below are intended to help you understand your ongoing costs (in dollars) of investing in the Funds and to compare these costs with the ongoing costs of investing in other funds.

The examples in the tables are based on an investment of \$1,000 invested at the beginning of the period and held for the entire period (July 1, 2023, except otherwise noted below, to December 31, 2023).

Actual expenses

The first line in the following tables provides information about actual account values and actual expenses. You may use the information in this line, together with the amount you invested, to estimate the expenses that you paid over the period. Simply divide your account value by \$1,000 (for example, an \$8,600 account value divided by \$1,000 = 8.6), then multiply the result by the number in the first line under the heading "Expenses Paid During the Period" to estimate the expenses you paid on your account during this period.

Hypothetical example for comparison purposes

The second line in the following tables provides information about hypothetical account values and hypothetical expenses based on the Fund's actual expense ratios and an assumed rate of return of 5% per year before expenses (which is not the Fund's actual return). The hypothetical account values and expenses may not be used to estimate the actual ending account balance or expenses you paid for the period. You may use this information to compare the ongoing costs of investing in the Fund and other funds. To do so, compare this 5% hypothetical example with the 5% hypothetical examples that appear in the shareholder reports of the other funds.

Please note that the expenses shown in the tables are meant to highlight your ongoing costs only, and do not reflect any transactional costs. Therefore the second line in the table is useful in comparing ongoing costs only, and will not help you determine the relative total costs of owning different funds. In addition, if these transactional costs were included, your costs would have been higher.

| | Beginning Account Value July 1, 2023 | Ending Account Value December 31, 2023 | Annualized Expense Ratio | Expenses Paid During the Period Per \$1,000 (1) |
|------------------------------------------------------------|--------------------------------------------|-------------------------------------------------|-----------------------------|----------------------------------------------------------|
| Bitwise Bitcoin and Ether Equal Weight Strategy ETF Actual | \$1,000.00 | \$1,437.00 | 0.85% | \$2.58 ⁽²⁾ |
| | \$1,000.00 | \$1,020.92 | 0.85% | \$4.33 |
| Bitwise Bitcoin Strategy Optimum Roll ETF Actual | \$1,000.00 | \$1,309.70 | 0.85% | \$4.95 |
| | \$1,000.00 | \$1,020.92 | 0.85% | \$4.33 |
| Bitwise Ethereum Strategy ETF Actual | \$1,000.00 | \$1,364.70 | 0.85% | \$2.51 ⁽²⁾ |
| | \$1,000.00 | \$1,020.92 | 0.85% | \$4.33 |

⁽¹⁾ Expenses are equal to each Fund's annualized expense ratio, multiplied by the average account value over the period, multiplied by 184 (the number of days in the most recent six-month period), then divided by 365.

⁽²⁾ Expenses are equal to the Fund's annualized expense ratio, multiplied by the average account value over the period, multiplied by 91 (the number of days in the period October 2, 2023 (commencement of operations) to December 31, 2023), then divided by 365.

Bitwise Funds Trust Trustees and Officers (Unaudited)

The general supervision of the duties performed for the Fund under the Investment Management Agreement (as defined below) is the responsibility of the Board of Trustees. There are four Trustees of the Trust, one of whom is an "interested person" (as the term is defined in the 1940 Act) (the "Interested Trustee") and three of whom are Trustees who are not officers or employees of BIM or any of its affiliates (each an "Independent Trustee" and collectively the "Independent Trustees"). The Trustees serve for indefinite terms until their resignation, death or removal. The Trust has not established a lead Independent Trustee position. The Trustees set broad policies for the Fund, choose the Trust's officers and hired the Fund's investment adviser. Each Trustee, except for Paul Fusaro, is an Independent Trustee. Mr. Fusaro is deemed an Interested Trustee of the Trust due to his position as Chief Operating Officer of BIM and President of the Trust. The officers of the Trust manage its day-to-day operations, are responsible to the Board of Trustees and serve indefinite terms. The following is a list of the Trustees and executive officers of the Trust and a statement of their present positions and principal occupations during the past five years, the number of portfolios each Trustee oversees and the other directorships they have held during the past five years, if applicable.

Independent Trustees

| Name, Address and Year of Birth | Position/Term of Office* | Principal Occupations during the Past 5 Years | Number of Portfolios during Fund Complex** Overseen by Trustee | Other Directorships Held during the Past 5 Years |
|--------------------------------------------------------------------------------------------------------------------------------------------------|-------------------------------------------|---------------------------------------------------------------------------------------------------------------------------------------------------------------------------------------------------------------------------------------------------------------------------------------------------------------------------------------------------------------|-------------------------------------------------------------------------------|-------------------------------------------------------------------|
| David Fogel c/o Bitwise Investment Manager, LLC 250 Montgomery Street Suite 200 San Francisco, CA 94104 Year of Birth: 1971 | Independent Trustee Since inception | Chief Executive Officer of North Country Colocation Services Corp. (2022 – present); Senior Adviser of U.S. Department of State (2020 – 2021); Chief of Staff of the Export- Import Bank of the United States (2019 – 2020); Senior Adviser of New York Life Investment Management (2018); President and Chief Executive Officer of IndexIQ LLC (2006 – 2017) | 4 | Ligilo Inc. (2022 – present) |
| Jena Watson c/o Bitwise Investment Manager, LLC 250 Montgomery Street Suite 200 San Francisco, CA 94104 Year of Birth: 1972 | Independent Trustee Since inception | Partner of ArentFox Schiff LLP (2023 – present); Senior Vice President, Assistant General Counsel and Corporate Secretary of HomeStreet Bank (2021 – 2023); Senior Counsel of Silicon Valley Bank (2018 – 2021); Associate General Counsel of Fannie Mae (2013 – 2018) | 4 | City of Belvedere Parks and Open Spaces (2021 – present) |
| Terrence Olson c/o Bitwise Investment Manager, LLC 250 Montgomery Street Suite 200 San Francisco, CA 94104 Year of Birth: 1967 | Independent Trustee Since inception | Andalusian Credit Partners, LLC (2023 – Present); Chief Finance Officer; Chief Operating Officer and Chief Financial Officer of First Eagle Alternative Credit, LLC (2020 – 2021); Chief Operating Officer and Chief Financial Officer of THL Credit Advisors, LLC (2008 – 2020) | 4 | None |

Bitwise Funds Trust Trustees and Officers (Unaudited) (Continued)

Interested Trustees

| Name and Year of Birth | Position/Term of Office* | Principal Occupations during the Past 5 Years | Number of Portfolios during Fund Complex** Overseen by Trustee | Other Directorships Held during the Past 5 Years |
|--------------------------------------------------------------------------------------------------------------------------------------------|--------------------------------------------------------------------------|-----------------------------------------------------------------------------------------------------------------------------------------------------------------------------------------------------------------------------------------------------------------------------------------------------------------------------------------------------------------------------------|-------------------------------------------------------------------------------|-----------------------------------------------------------|
| Paul Fusaro ⁽¹⁾ c/o Bitwise Investment Manager, LLC 250 Montgomery Street Suite 200 San Francisco, CA 94104 Year of Birth: 1985 | Chairman of the Board of Trustees, President Since Inception | President (2021 - present), Chief Operating Officer (2018 – 2021) of Bitwise Asset Management; Chief Operating Officer and Secretary of Bitwise Investment Manager, LLC (2022 – present); Senior Vice President of New York Life & Mainstay Investments (2015 – 2018); Senior Vice President, Head of Portfolio Management of IndexIQ (2013 – 2018) | 4 | None |

Officers of the Trust

| Name, Address and Year of Birth | Position/Term of Office* | Principal Occupations during the Past 5 Years | Number of Portfolios during Fund Complex** Overseen by Trustee | Other Directorships Held during the Past 5 Years |
|-----------------------------------------------------------------------------------------------------------------------------------------------------|-----------------------------------------------------------|-------------------------------------------------------------------------------------------------------------------------------------------------------------------------------------------------------------------------------------------------------------------------------------------------------------------------------------------------------------------------------------------------------------------------------------------|-------------------------------------------------------------------------------|-----------------------------------------------------------|
| James Bebrin c/o Bitwise Investment Manager, LLC 250 Montgomery Street Suite 200 San Francisco, CA 94104 Year of Birth: 1985 | Assistant Treasurer Since October 5, 2022 | Director of Controls and Fund Administration of Bitwise Asset Management (2021 – present); Fund Manager of WisdomTree Asset Management (2015 – 2021) | N/A | N/A |
| Jim Gallo ⁽²⁾ c/o Foreside Fund Officer Services, LLC Three Canal Plaza Portland, ME 04101 Year of Birth: 1964 | Treasurer and Principal Financial Officer Since inception | Principal Consultant of ACA Foreside (2022 – present); Vice President and Director of Fund/ Client Accounting of Bank of New York Mellon (2002 – 2022) | N/A | N/A |
| Katherine Dowling c/o Bitwise Investment Manager, LLC 250 Montgomery Street Suite 200 San Francisco, CA 94104 Year of Birth: 1972 | General Counsel Since inception | General Counsel and Vice President of Bitwise Investment Manager, LLC (2022 – present); General Counsel and Chief Compliance Officer of Bitwise Asset Management (2021 – present); Executive Management, General Counsel and Chief Compliance Officer of True Capital Management (2019 – 2021); Senior Advisor (2018), Managing Director, Chief Operating Officer and Chief Compliance Officer of Luminate Capital Partners (2015 – 2017) | N/A | N/A |

Bitwise Funds Trust Trustees and Officers (Unaudited) (Continued)

| Name, Address and Year of Birth | Position/Term of Office* | Principal Occupations during the Past 5 Years | Number of Portfolios during Fund Complex** Overseen by Trustee | Other Directorships Held during the Past 5 Years |
|--------------------------------------------------------------------------------------------------------------------------------------------------------|----------------------------------------------------------------------------|------------------------------------------------------------------------------------------------------------------------------------------------------------------------------------------------------------------------------------------------------------------------------|-------------------------------------------------------------------------------|-----------------------------------------------------------|
| Johanna Collins-Wood c/o Bitwise Investment Manager, LLC 250 Montgomery Street Suite 200 San Francisco, CA 94104 Year of Birth: 1987 | Secretary and Vice President Since inception | Senior Counsel of Bitwise Asset Management (2021 – present); Chief Compliance Officer of Bitwise Investment Manager, LLC (2022 – present); Associate of Wilson, Sonsini Goodrich & Rosati LLP (2019 – 2021); Associate of Troutman Pepper Hamilton Sanders LLP (2017 – 2019) | N/A | N/A |
| Kevin Hourihan ⁽²⁾ c/o Foreside Fund Officer Services, LLC Three Canal Plaza Portland, ME 04101 Year of Birth: 1978 | Chief Compliance Officer and Anti-Money Laundering Officer Since inception | Fund Chief Compliance Officer of Foreside Fund Officer Services, LLC (2022 – present); Chief Compliance Officer of Ashmore Funds (2017 –2022); Chief Compliance Officer of Ashmore Equities Investment Management (2015 – 2019) | N/A | N/A |

^{*} The term of office for each Trustee and officer listed above will continue indefinitely until the individual resigns or is removed.

^{**} The term "Fund Complex" applies only to the Funds in the Trust.

⁽¹⁾ Mr. Fusaro is deemed an "interested person" of the Trust due to his position as Chief Operating Officer and Secretary of Bitwise Investment Manager, LLC and President of the Trust.

⁽²⁾ Mr. Gallo and Mr. Hourihan are employees of Foreside Fund Officer Services, LLC, a wholly-owned subsidiary of Foreside Financial Group, LLC, an affiliate of the Fund's distributor.

Bitwise Funds Trust Board Considerations Regarding Approval of Investment Management Agreement (Unaudited)

Bitwise Bitcoin and Ether Equal Weight Strategy ETF and Bitwise Ethereum Strategy ETF

The Board of Trustees (the "Board" or "Trustees" of Bitwise Funds Trust (the "Trust"), including a majority of the Trustees who are not "interested persons" (the "Independent Trustees") as that term is defined in the Investment Company Act of 1940, as amended (the "1940 Act"), approved the investment management agreement (the "Advisory Agreement") with Bitwise Investment Manager, LLC ("BIM" or the "Adviser"), on behalf of Bitwise Bitcoin and Ether Equal Weight Strategy ETF and Bitwise Ethereum Strategy ETF (the "Funds"), among the Trust, on behalf of the Funds, and the Adviser, for an initial two-year term at a meeting held on September 6, 2023. The Board determined that the Advisory Agreement is in the best interests of the Funds in light of the nature, extent and quality of the services expected to be provided and such other matters as the Board considered to be relevant in the exercise of its business judgment.

To reach this determination, the Board considered its duties under the 1940 Act, as well as under the general principles of state law, in reviewing and approving advisory contracts; the requirements of the 1940 Act in such matters; the fiduciary duty of investment advisers with respect to advisory agreements and compensation; the standards used by courts in determining whether investment company boards have fulfilled their duties; and the factors to be considered by the Board in voting on such agreements. To assist the Board in its evaluation of the Advisory Agreement for the Funds, the Independent Trustees received separate materials from the Adviser in advance of the Board meeting responding to requests for information, that, among other things, outlined: the services to be provided by the Adviser to the Funds (including the relevant personnel responsible for these services and their experience); the proposed unitary fee rate payable by the Funds as compared to fees charged to a peer group of funds; fees charged to other investment products serviced by the Adviser's affiliates; the estimated expense ratio of the Funds as compared to expense ratios of other analogous funds; the nature of expenses to be incurred in providing services to the Funds; the potential for the Adviser to realize economies of scale, if any; profitability and other financial data for the Adviser; any possible indirect benefits to the Adviser; and information on the Adviser's compliance programs. The Trustees discussed the information provided by the Adviser and posed questions to the Adviser about the materials that they received. Based on all of the information considered, the Board, including the Independent Trustees, determined that the terms of the Advisory Agreement were fair and reasonable and that the approval of the Advisory Agreement was in the best interests of the Funds. These conclusions were based on a comprehensive evaluation of all of the information provided and were not the result of any one factor. Moreover, each Trustee may have afforded different weight to the various factors in reaching his or her conclusions with respect to the approval of the Advisory Agreement.

Nature, Extent and Quality of Services. The Board acknowledged that although BIM had limited quantifiable track record managing ETFs, BIM's personnel had a depth of knowledge and experience with ETFs and in the industry in general. The Board considered BIM's experience in advisory services and understanding of the proposed strategies and risks involved with the Funds. The Board observed that BIM had sufficient financial resources, and would be able to absorb the costs of launching the Funds, supporting its staff, and also providing quality services to the Funds. The Board concluded that BIM had sufficient quality and depth of personnel, resources, and investment methods essential to perform its duties under the Advisory Agreement and that the nature, overall quality and extent of the management services that it would provide to the Trust would be satisfactory.

Bitwise Funds Trust Liquidity Risk Management (Unaudited)

Pursuant to Rule 22e-4 (the "Liquidity Rule") under the 1940 Act, the Funds have adopted and implemented a Liquidity Risk Management Program (the "Program"). The Program addresses the Liquidity Rule's requirements for the periodic assessment and management of Funds' liquidity risk and compliance with the Liquidity Rule's restrictions on investments in illiquid investments. Certain Trust officers and representatives from Bitwise Investment Manager, LLC, the Funds' investment adviser, have been designated to administer the Program (the "Administrator").

In connection with Rule 22e-4(b)(2) of the 1940 Act, prior to the board meeting held on September 6, 2023, the Administrator prepared its annual written report (the "Report") evaluating the operation of the Program, assessing the adequacy and effectiveness of the implementation of the Program and considering any material changes to the Program. The Report was presented and discussed with the Board, including a including a majority of the Trustees who are not "interested persons" of the Trust, as defined in the 1940 Act, at the September 6, 2023 meeting of the Board. Among other things, the Report summarized the Administrator's annual liquidity risk assessment, classification of the Funds' portfolio holdings and monitoring for compliance with the Liquidity Rule's restrictions on investments in illiquid investments. Further, the Report noted that the Program compiled with key factors for consideration under the Liquidity Rule for assessing, managing and periodically reviewing the Funds' liquidity risk, including reviewing the Funds' investment strategies and liquidity of portfolio investments during both normal and reasonably foreseeable stressed conditions; investments in derivatives; short-term and long-term cash flow projections during both normal and reasonably foreseeable stressed conditions; holdings of cash and cash equivalents as well as borrowing arrangements and other funding sources; the relationship between the Funds' portfolio liquidity and the way in which, and the price and spreads at which, the Funds' shares trade, including the efficiency of the arbitrage function and the level of active participation by market participants (including authorized participants); and the effect of the composition of baskets on the overall liquidity of the Funds' portfolio.

The Report concluded that: (1) there were no material changes to the Program; (2) there were no significant liquidity events impacting the Funds; and (3) that it is the Administrator's assessment that the Program is adequately designed and has been effective in managing the Funds' liquidity risk and in implementing the requirements of the Liquidity Rule.

Bitwise Funds Trust Additional Information (Unaudited)

Proxy Voting Policies and Procedures

Each Fund's policies and procedures for voting proxies for portfolio securities and information about how the Fund voted proxies related to its portfolio securities during the most recent 12-month period ended December 31 are available on our website at www.bitwiseinvestments. com at or on the SEC's Web site — www.sec.gov. To obtain a written copy of the Fund's policies and procedures without charge, upon request, call us toll free at (866) 880-7228.

Portfolio Holdings Information

The Fund is required to file their complete schedule of portfolio holdings with the SEC for their first and third fiscal quarters on Form N-PORT. Copies of the filings are available without charge, upon request on the SEC's website at www.sec.gov and are available by calling the Trust at 866-880-7228.


Discount & Premium Information


Information regarding how often shares of the Fund traded on NYSE Arca, as applicable, at a price above (i.e., at a premium) or below (i.e., at a discount) the NAV of the Fund can be found at www.bitwiseinvestments.com.


Tax Information

Form 1099-DIV and other year-end tax information provide shareholders with actual calendar year amounts that should be included in their tax returns. Shareholders should consult their tax advisors.

This report must be preceded or accompanied by a prospectus.







Investment Adviser

Bitwise Investment
Manager, LLC
250 Montgomery Street,
Suite 200
San Francisco, CA 94104

Distributor

Foreside Financial Services, LLC Three Canal Plaza, Suite 100 Portland, ME 04101

Investment Sub-Adviser

Vident Asset Management 1125 Sanctuary Parkway, Suite 515 Alpharetta, GA 30009

Independent Registered Public Accounting Firm

KPMG LLP 345 Park Avenue New York, NY 10154

Bitwise Funds Trust

250 Montgomery Street, Suite 200, San Francisco, CA 94104

Custodian, Administrator, Securities Lending Agent & Transfer Agent

The Bank of New York Mellon 240 Greenwich Street New York, NY 10036

Legal Counsel

Chapman and Cutler LLP 320 South Canal Street Chicago, IL 60606