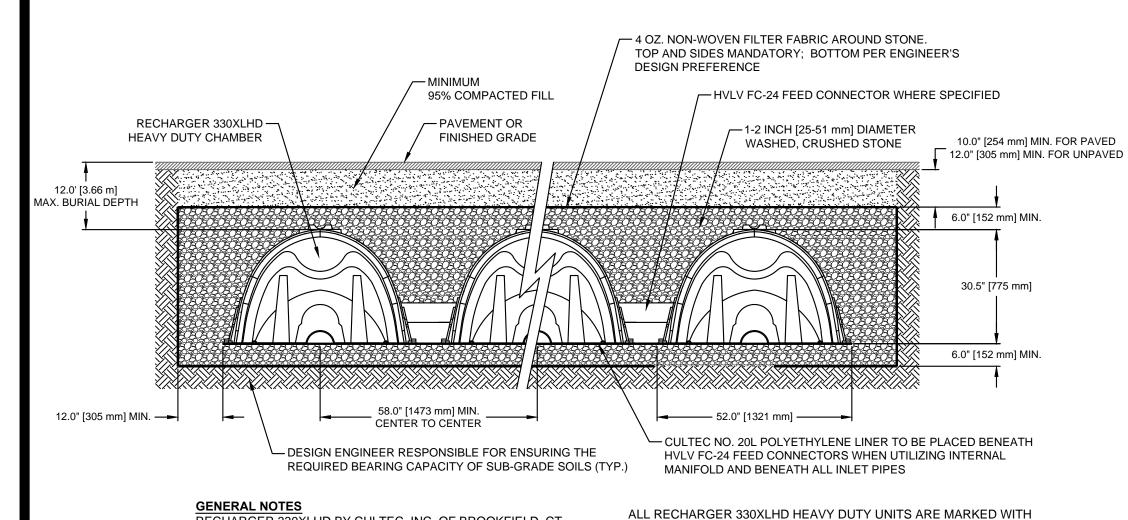


MUNICIPAL STANDARD FRAME & COVER -RIM TO BE FLUSH WITH PAVEMENT -CLAY BRICKS MAY BE USED FOR GRADE ADJUSTMENTS FRAME TO BE SET IN FULL BED OF MORTAR MORTAR ALL JOINTS MIN. 0.12 SQ. IN. STEEL PER VERTICAL FOOT, PLACED ACCORDING TO A.A.S.H.T.O. DESIGNATION M199 5" MIN. ─► 30" MAX. DIA. PIPE PROVIDE "V" OPENINGS -SEE PLAN FOR INVERT

PRECAST CONCRETE DRAIN MANHOLE



A COLOR STRIPE FORMED INTO THE PART ALONG THE LENGTH

ALL RECHARGER 330XLHD CHAMBERS MUST BE INSTALLED IN

ACCORDANCE WITH ALL APPLICABLE LOCAL, STATE AND

OF THE CHAMBER.

FEDERAL REGULATIONS

CULTEC RECHARGER 330XLHD HEAVY DUTY CROSS SECTION NOT TO SCALE

RECHARGER 330XLHD BY CULTEC, INC. OF BROOKFIELD, CT.

THE CHAMBER WILL BE DESIGNED TO WITHSTAND TRAFFIC

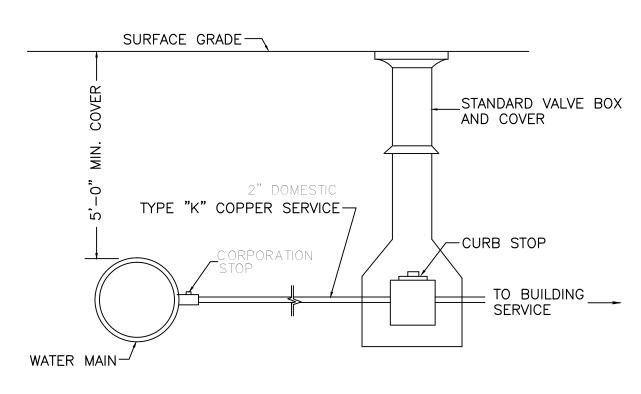
REFER TO CULTEC, INC.'S CURRENT RECOMMENDED

LOADS WHEN INSTALLED ACCORDING TO CULTEC'S

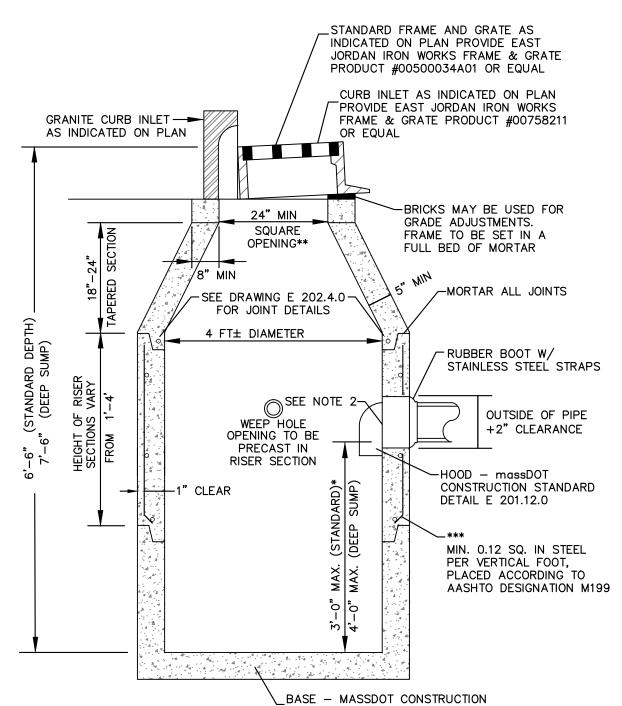
RECOMMENDED INSTALLATION INSTRUCTIONS

INSTALLATION GUIDELINES.

STORAGE PROVIDED = 11.32 CF/FT [1.05 m³/m] PER DESIGN UNIT.



7 COPPER SERVICE CONNECTION NOT TO SCALE



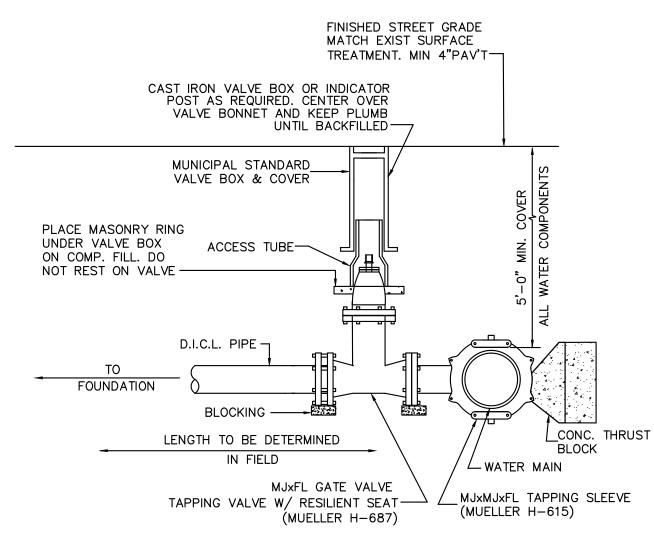
* MINIMUM DEPTH OF SUMP TO BE 2'
** WHEN A CURB INLET IS TO BE INSTALLED, THE OPENING IS TO BE 24"±1" X 27"±1"

NOTES:

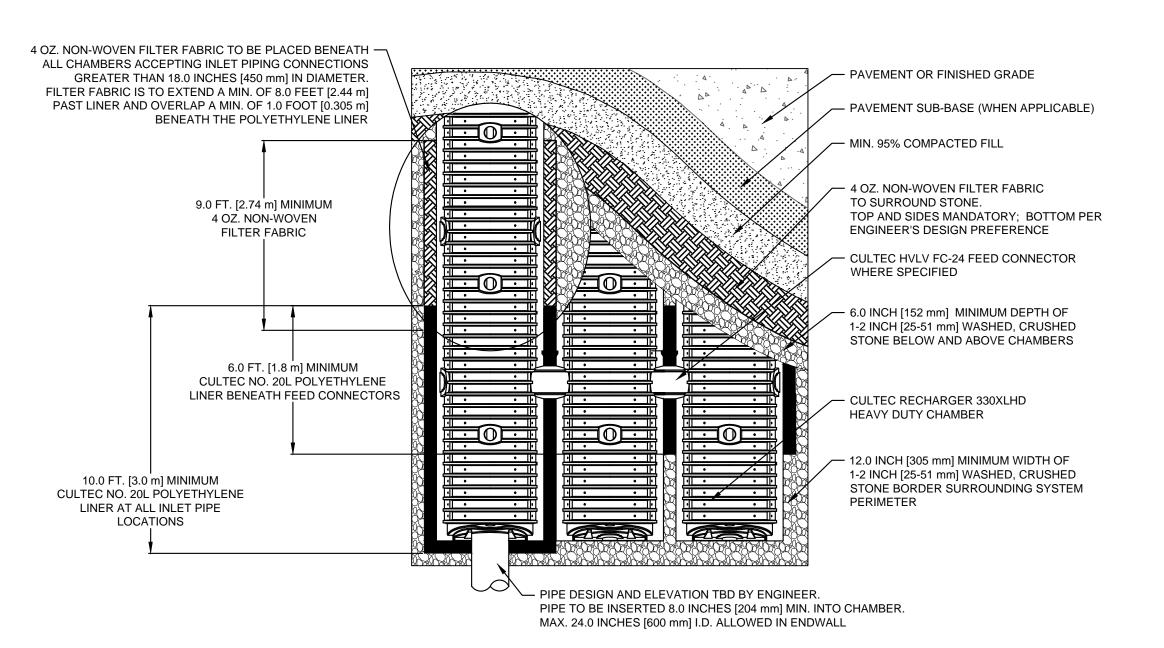
- DETAILS NOT INDICATED ABOVE ARE TO BE SIMILAR TO THOSE SHOWN ON E 201.3.0
 FACE OF PIPE FLUSH OR NOT TO PROJECT MORE THAN 4" FROM FACE OF WALL ALONG CENTERLINE OF PIPE
- 3. FOR DESCRIPTION, MATERIALS AND CONSTRUCTION METHOD, SEE STANDARD SPECIFICATIONS4. ALL CONCRETE TO BE AIR ENTRAINED

PRECAST CONCRETE CATCH BASIN NOT TO SCALE

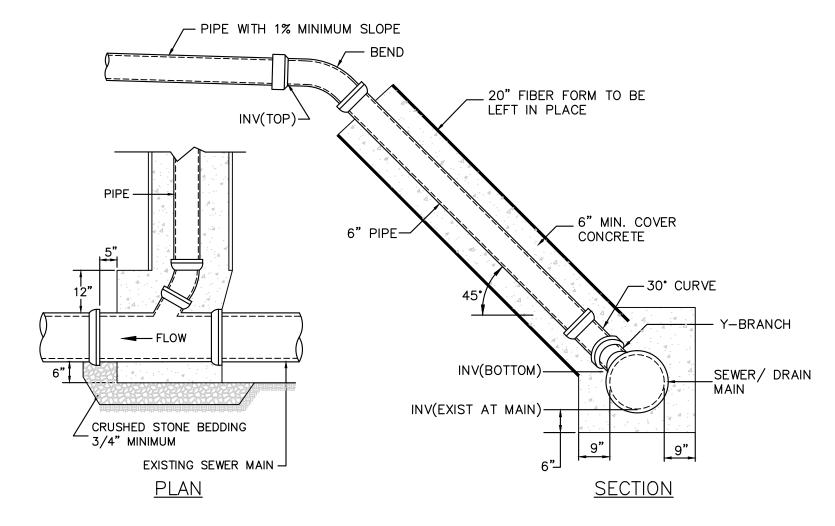
*** REINFORCING STEEL BASED ON A WALL THICKNESS OF 5"



MATER SERVICE CONNECTION
NOT TO SCALE



CULTEC RECHARGER 330XLHD HEAVY DUTY PLAN VIEW



SEWER CHIMNEY WITH 45° CONNECTION TO EXISTING MAIN NOT TO SCALE

REV DESCRIPTION

DATE

DETAILS II

Design Consultants, In

20 Middlesex Avenue, Suite 20

Somerville, MA 02145 617-776-3350p 617-776-7710f

PROJECT TEAM

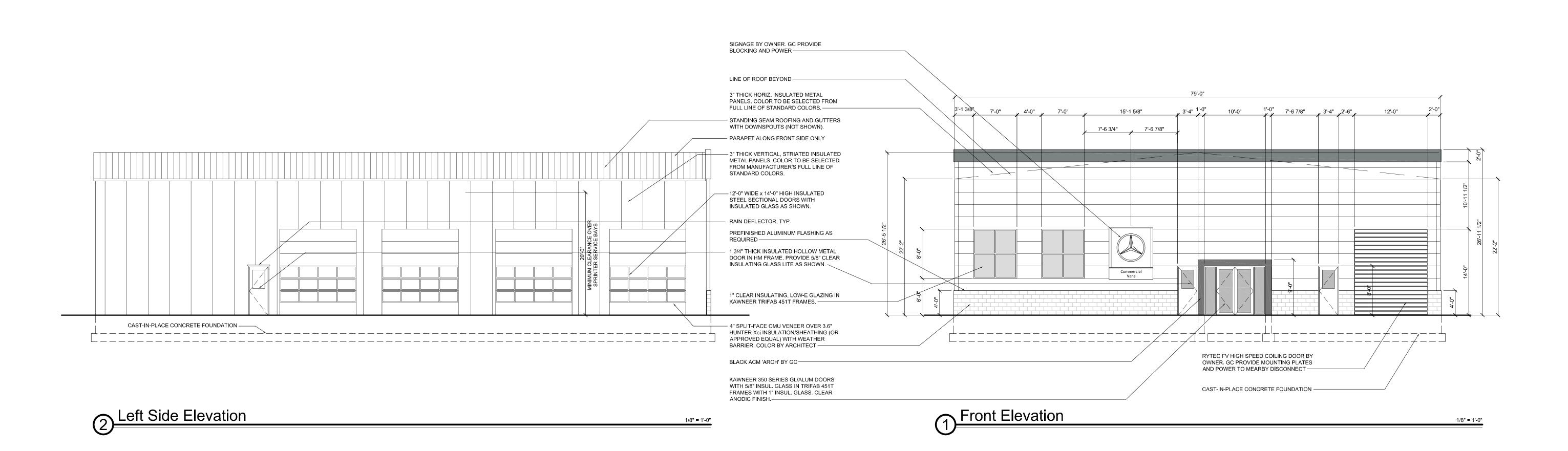
PROJECT INFO


SHEET NAME:

C4.1

DR BY: RB
CHK BY: WK
PROJ NO: 2014-106.00
DATE: 9.10.15

SCALE: NOT TO SCALE






REGENT ASSOCIATES, INC.

ARCHITECTS

24 PRIME PKWY, STE 202 NATICK, MA 01760

508 655 5553 ■ www regentassociates.com

SOME INFORMATION ON THIS SHEET HAS BEEN PROVIDED IN COLOR. TO AVOID LOSS OF READABLE PERTINENT INFORMATION, THIS SHEET MUST BE PRINTED IN COLOR



Herb Chambers Sprinter Boston


259 McGrath Highway Somerville, MA 02143

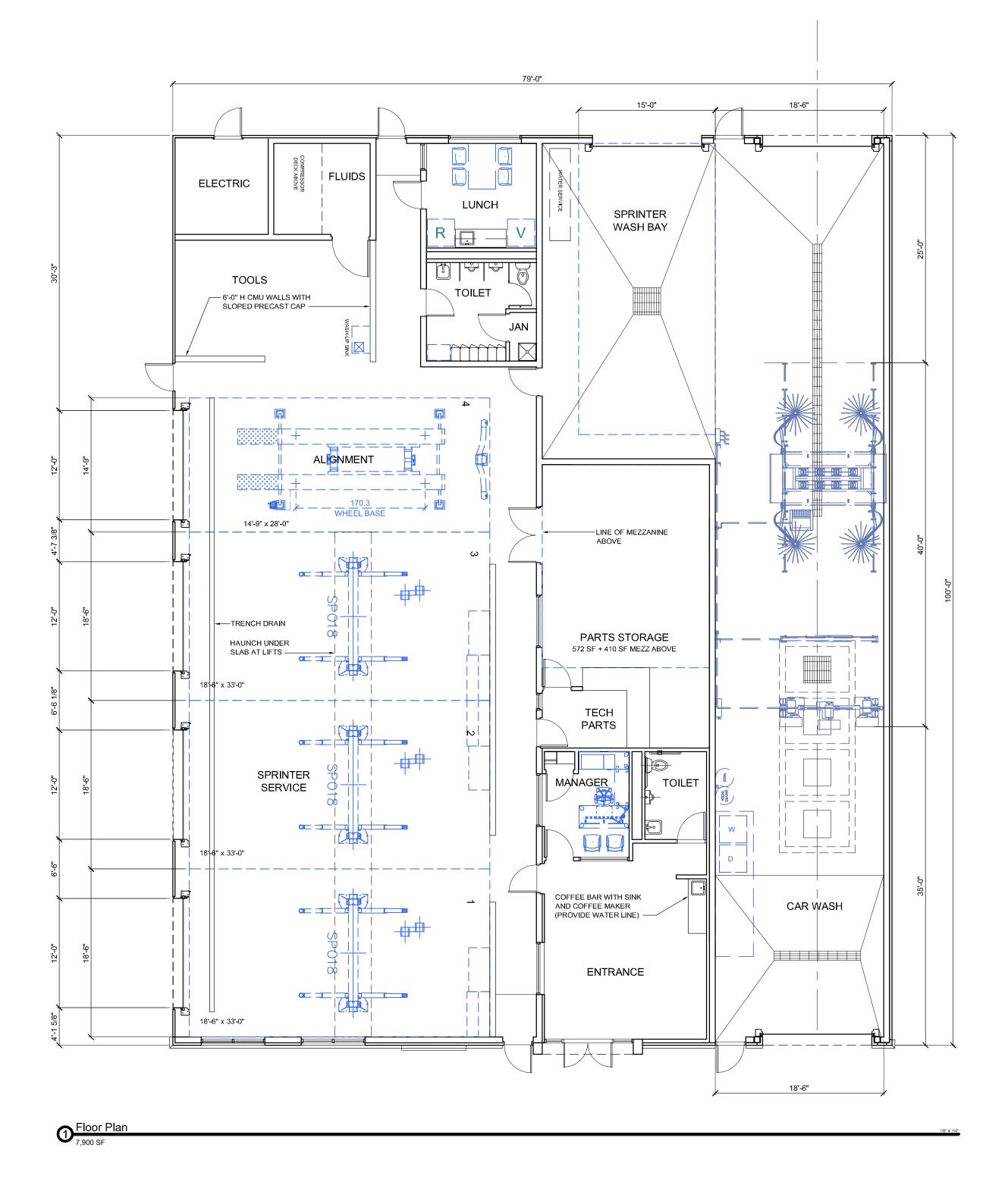
PROJECT 2014-21 MFR DRAWN AS NOTED SCALE 10.15.15 DATE


> **PROGRESS** ONLY

NOT FOR CONSTRUCTION

Exterior Elevations








REGENT ASSOCIATES, INC.

ARCHITECTS

24 PRIME PKWY, STE 202 NATICK, MA 01760

508.655.5553 ■ www.regentassociates.com

NOTE:
SOME INFORMATION ON THIS SHEET
HAS BEEN PROVIDED IN COLOR.
TO AVOID LOSS OF READABLE
PERTINENT INFORMATION, THIS
SHEET MUST BE PRINTED IN COLOR



Herb Chambers Sprinter Boston

259 McGrath Highway Somerville, MA 02143

PROJECT 2014-21
DRAWN MFR
SCALE AS NOTED
DATE 10.15.15

PROGRESS
ONLY
NOT FOR CONSTRUCTION

Floor Plan

A1.1