### **Features**

**Regulated** 

**Converters** 

- 2:1 input voltage range
- Efficiency up to 81%
- EMI Class A without external components
- Continuous short circuit protection
- No minimum load required

#### Description

The REC3A series is cost efficient, general purpose isolated DC/DC converter containing a built in Class A EMC filter. The converter is designed to run from industry standard 24V or 5V unregulated supplies and is typically used to provide an isolated, regulated, short circuit protected output. Under Voltage Lockout is available as an option. These converters are designed for industrial applications, can drive high capacitive loads and operate over the full -40°C to +85°C temperature range without derating.

Selection Guide					
Part Number	Input Voltage Range [VDC]	Output Voltage [VDC]	Output Current [mA]	Efficiency typ. <sup>(1)</sup> [%]	max. Capacitive Load <sup>(2)</sup> [μF]
REC3A-0505SW/H2 (3)	4.5-9	5	600	76	6800
REC3A-2405SW/H2 (3)	18-36	5	600	81	6800

Notes:

Note1: Efficiency is test by nominal input and full load at +25°C ambient Note2: Max Cap Load is test by nominal input and full resisitive load

#### **Model Numbering**

REC3A-\_\_\_\_\_SW/H2/\_\_\_\_\_UVL0 (3) Output Voltage\_\_\_\_\_\_Isolation

Ordering Examples:

REC3A-0505SW/H2: Single Output, 4.5-9Vin (2:1) and 5Vout, 2kVDC Isolation REC3A-2405SW/H2/X1: Single Output, 18-36Vin (2:1) and 5Vout, 2kVDC Isolation, UVLO Option

Notes:

Note3: without suffix is without Under Voltage Lockout Option add suffix "/X1" for optional Under Voltage Lockout

#### **Specifications** (measured @ Ta= 25°C, nom. Vin and full load unless otherwise stated)

Parameter	C	ondition	Min.	Тур.	Max.
Internal Input Filter					Рі Тур
Input Voltage Range		m. Vin = 5V n. Vin = 24V	4.5VDC 18VDC		9VDC 36VDC
Input Surge Voltage		Vin = 5V /in = 24V			10VDC 50VDC
Quiescent Current		Vin = 5V /in = 24V		35mA 12mA	
Start-up Time				10ms	
Internal Operating Frequency				120kHz	
Minimum Load			0%		
Output Ripple and Noise		20MHz bandwidth and ceramic capacitor			50mVp-p
Linder Veltage Leokout (3)	Vin = 5V	DC-DC ON DC-DC OFF		3.0VDC	3.2VDC
Under Voltage Lockout <sup>(3)</sup>	Vin = 24V	DC-DC ON DC-DC OFF		15.6VDC	16.5VDC

continued on next page



### **REC3A**









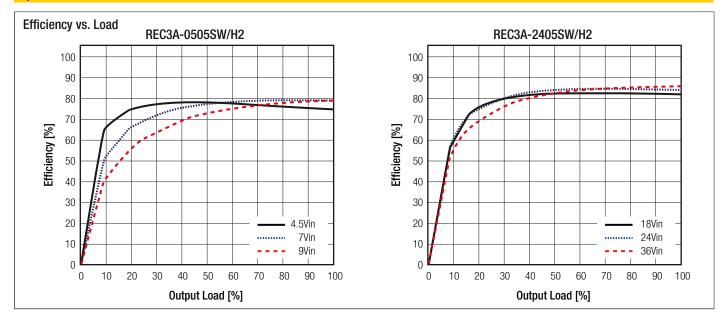


UL60950 certified UL62368 certified IEC/EN62368-1 certified

# RECOM DC/DC Converter

# REC3A Series

#### Specifications (measured @ Ta= 25°C, nom. Vin and full load unless otherwise stated)



#### REGULATION Parameter Condition Values Output Accuracy ±2.0% typ Line Regulation low line to high line ±0.3% max. Load Regulation 10% to 100% load 0.6% max. **Deviation vs. Load** REC3A-0505SW/H2 REC3A-2405SW/H2 0.45 0.5 0.45 0.4 0.4 0.35 0.35 0.3 Deviation [%] Deviation [%] 0.3 0.25 0.25 0.2 0.2 0.15 0.15 4.5Vin 18Vin 0.1 0.1 ..... 7Vin ..... 24Vin 0.05 0.05 36Vin 9Vin . .

0

0 10 20 30 40 50

60

Output Load [%]

70 80 90 100

PROTECTION Parameter Condition Value Short Circuit Protection (SCP) continuous, automatic recovery Over Load Protection (OLP) 140% min. to 155% typ. Isolation Voltage (4) 2kVDC tested for 1 second **Isolation Capacitance** 2200pF max. Isolation Resistance  $1G\Omega$  min. Insulation Grade functional Notes: Note4: For repeat Hi-Pot testing, reduce the time and/or the test voltage

0

0 10 20 30 40

50 60

Output Load [%]

70 80 90 100

### RECOM DC/DC Converter

# REC3A Series

Specifications (measured @ Ta= 25°C, nom. Vin and full load unless otherwise stated)

ENVIRONMENTAL																				
Parameter	Condition											Value								
Operating Temperature Range	without derating								-40°C to +85°C											
							with	dera	ting							-40°C to +100°C				
Maximum Case Temperature																				+105°C
Temperatur Coefficient																±0.05%/K				
Thermal Impedance																				20K/W
Operating Altitude																				5000m
Operating Humidity	non-condensing										5% to	95% RH								
Pollution Degree																				PD2
MTBF	+25°C										242	29 x 10³h								
IVIT DF	according to MIL-HDBK-217F, G.B. +85°C										59	93 x 10 <sup>3</sup> h								
	Output Load [%]	90 80 70 60 50 40 30 20 10 -40		-20 -		0 10	) 20	30	40 5	50 60	0 70		100 1	10						
		T.	, 00	20		Amb						8								

SAFETY AND CERTIFICATIONS						
Certificate Type	Report / File Number	Standard				
Information Technology Equipment, General Requirements for Safety	E224736	UL60950-1, 2nd Edition, 2014 CSA C22.2 No. 60950-1, 2nd Edition, 2014				
Audio/Video, information and communication technology equipment	E224736	UL62368-1, 2nd Edition, 201 CSA C22.2 No. 62368-1, 201				
Audio/video, information and communication technology equipment (CB Scheme)	L0339m35-CB-1-B1	IEC62368, 2nd Edition, 2014 EN62368, 1st Edition, 2014				
EAC	RU-AT.49.09571	TP TC 004/2011				
RoHs 2		RoHS 10/10, 2011/65/EU + AM-2015/863				
EMC Compliance	Condition	Standard / Criterion				
Information technology equipment - Radio disturbance characteristics - Limits and methods of measurement^{(5)}	with external components	EN55032, Class E				
ESD Electrostatic discharge immunity test	Air $\pm 8$ kV and Contact $\pm 4$ kV	EN61000-4-2, Criteria A				
Radiated, radio-frequency, electromagnetic field immunity test	3 V/m	EN61000-4-3, Criteria A				
Fast Transient and Burst Immunity	±0.5kV	EN61000-4-4, Criteria A				
Surge Immunity	±0.5kV	EN61000-4-5, Criteria A				
Immunity to conducted disturbances, induced by radio-frequency fields	3 Vr.m.s	EN61000-4-6, Criteria A				
Power Magnetic Field Immunity	50Hz, 1A/m	EN61000-4-8, Criteria A				

Notes:

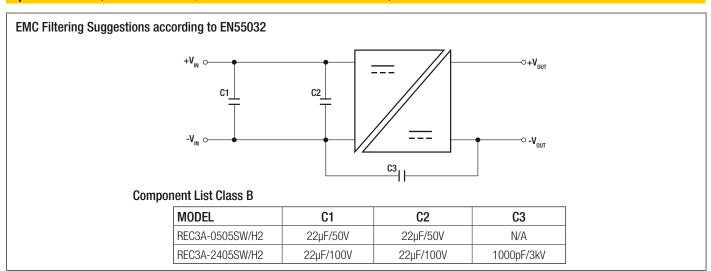
Note5: Meets Class A without external components. For Class B, please see filter suggestion below:

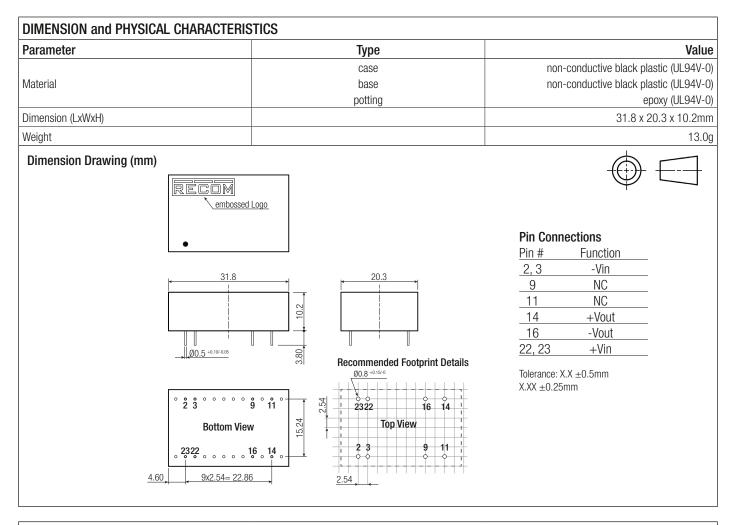
continued on next page

# RECOM DC/DC Converter

# REC3A Series

Specifications (measured @ Ta= 25°C, nom. Vin and full load unless otherwise stated)





# PACKAGING INFORMATION Packaging Dimension (LxWxH) Tube 520 x 22.7 x 18.3mm Packaging Quantity 15pcs 15pcs Storage Temperature Range -55°C to +125°C

The product information and specifications may be subject to changes even without prior written notice. The product has been designed for various applications; its suitability lies in the responsibility of each customer. The products are not authorized for use in safety-critical applications without RECOM's explicit written consent. A safety-critical application is an application where a failure may reasonably be expected to endanger or cause loss of life, inflict bodily harm or damage property. The applicant shall indemnify and hold harmless RECOM, its affiliated companies and its representatives against any damage claims in connection with the unauthorized use of RECOM products in such safety-critical applications.