# SUBMITTAL AR18BSFCMWKNCV / AR18BSFCMWKXCV

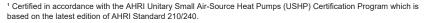
Page 1 of 4

Samsung "WindFree™ 2.0e", wall mounted evaporator, split system

Job Name	Location _		
Purchaser	Engineer		
Submitted to	Reference	Approval	Construction
Unit Designation	Schedule #		

Specifications

		Specifications	
Model	US Code	Indoor Unit	RNS18CMB
	US Code	Outdoor Unit	RXS18CMB
	Model Number	Indoor Unit	AR18BSFCMWKNCV
	Wodel Number	Outdoor Unit	AR18BSFCMWKXCV
	Nominal Capacity 1	Cooling / Heating (Btu/h)	18,000 / 21,000
	Capacity Range	Cooling (Btu/h)	5,500 - 22,000
		Heating (Btu/h)	4,000 - 24,500
Performance	SEER / EER		20 / 11.05
	COP Nominal Heating		3.33
	HSPF		11
	AHRI Reference Number		207349355
Power	Voltage Ø / V / Hz		1 / 208-230 / 60
	Working Voltage Range (VAC)		176 - 254
	Operating Current	Cooling (A)	2.0 / 7.4 / 9.2
	(Min./Std./Max.)	Heating (A)	2.2 / 8.2 / 9.0
	Max. Breaker	Amps	25
	Min. Circuit Ampacity (A)		16
i	W X H X D (in.)	Indoor Unit	41 1/2 X 11 3/4 X 8 7/16
	VV X 11 X D (III.)	Outdoor Unit	34 5/8 X 25 1/8 X 12 3/16
Dimensions	Weight (lbs.)	Indoor Unit	25.4
	weight (ibs.)	Outdoor Unit	87.1
	Condensate Connec	ction	11/16" OD
Sound Pressure	Indoor Unit	Low / High (dB)	28 / 41
Level	Outdoor Unit	High (dB)	51
	04.	Cooling	14° ~ 115°F (-10° ~ 46.1°C)
Operating	Outdoor	Heating	-5° ~ 75°F (-20.5° ~ 23.9°C)
Temperatures	Indoor	Cooling	61° ~ 90°F (16° ~ 32°C)
		Heating	81°F (27°C) or less
	Indoor & Outdoor	High side (flare)	1/4"
D: 0 ''		Low side (flare)	1/2"
Pipe Connections	Maximum / Minimum Line Set Length (ft.)		98 / 9.8
	Maximum Vertical S	Separation (ft.)	66
	Type		R410A
	Control Method		Electronic Expansion Valve
Refrigerant	Factory Charge	oz.	45.9
5	Charged for		25 feet
	Additional Refrigerant		0.16 oz. / ft. over 25 feet
	Manufacturer		Samsung
Compressor	Туре		BLDC Rotary
	RLA	Α	12
	Type	F 5	BLDC motor with cross-flow fan
	Air Volume	Cooling (CFM)	459 / 509 / 558 / 583
Evaporator Fan	(L/M/H/Turbo)	Heating (CFM)	459 / 509 / 558 / 583
	Consumption	Watts	27 X 1
	FLA	Amps	0.12
Condenser Fan	Motor	, unpo	BLDC motor with axial fan (1)
	Output	Watts	40
	FLA	Amps	0.18
	Air Volume	CFM (max.)	1.766
	Certifications		L (UL 1995)
Safety	Devices	PCB fuses, indoor unit terminal block thermal fuse, current transformer, over-voltage protection, crankcase heating, temperature limit protection logic, compressor overload sensing	



<sup>\*</sup>The WindFree™ unit delivers an air current that is under 0.15 m/s while in WindFree™ mode. Air velocity that is below 0.15 m/s is considered "still air" as defined by ASHRAE (American Society of Heating, Refrigerating, and Air-Conditioning Engineers).

Samsung HVAC maintains a policy of ongoing development, specifications are subject to change without notice. Refer to www.AHRIdirectory.org for current reference numbers





(actual equipment appearance may vary)

## **General Information**

- The indoor unit shall feature WindFree™\* mode. In cooling mode, as room temperature nears set temperature, the unit will close its louver and will disperse air into the space through thousands of micro-holes on the front of the indoor unit preventing cold air drafts on occupants.
- •The indoor unit shall have Wi-Fi capability as standard
- Outdoor unit shall provide 208/230V power to indoor unit via 14 AWG X 3 interconnect power cable

#### Construction

- Indoor unit chassis shall be UL94 V0 with a galvanized steel mounting bracket
- •The indoor unit shall have easy-access to wire, pipe, and drain connections via access panel on the bottom of the unit for simple installation and service
- •The outdoor unit shall be galvanized steel with a baked on powder coated

## **Heat Exchanger**

• The heat exchangers shall be mechanically bonded fin to copper tube

#### Refrigerant System

• The compressor shall be hermetically sealed, inverter controlled, BLDC Rotary • Refrigerant flow shall be controlled by an electronic expansion valve at the outdoor

## Indoor Fan

- The indoor fan shall be a single, antibacterial cross-flow type
- Three fan speed settings and auto setting
- Automatic (motorized) vertical swing (up/down) and horizontal swing (left/right) louvers

## Controls

- The system shall have a built in Wi-Fi adapter as standard to allow control and monitoring using the Samsung SmartThings app (Android, iOS)
- Dual set temperature support when connected to MWR-WG00UN Advanced Wired Controller and supported central control options.
- The indoor unit shall have a simple connection for overflow detection devices or any other normally closed contact for simple unit shutdown
- The indoor unit shall ship with a wireless controller, holder, and batteries
- · Wired controller options available
- Samsung central control compatible (MIM-R10UN accessory required)
- Interconnect control wire between outdoor and indoor unit shall be 16AWG X 2

# Convenience

- System energy consumption can be viewed using the Samsung SmartThings
- mobile app or on the indoor unit display using the included wireless controller Al (artificial intelligence) Auto Mode technology monitors factors such as indoor temperature, outdoor temperature, set temperature, and operating time to learn the patterns within your home to automatically adjust system operation to maximize occupant comfort and efficiency (Wi-Fi connection required)
- Eco Mode to reduce energy consumption during low demand operation
- •Smart install mode startup system diagnostics operation to ensure system readiness during initial operation
- Auto restart
- Auto Clean Function
- •7-segment digital display on front of unit to display temperature and unit status
- •"Fast" mode to quickly reach set temperature
- Auto changeover
- Good sleep mode
- Quiet mode
- Drv mode
- •Simple ON/OFF time function Using the wireless controller specify the ON and/or OFF times
- · Electro-static, washable, main filter as standard accessible from the top of unit
- · Filter cleaning reminder





Samsung "WindFree™ 2.0e", wall mounted evaporator, split system Optional Accessories

## **Optional Accessories**

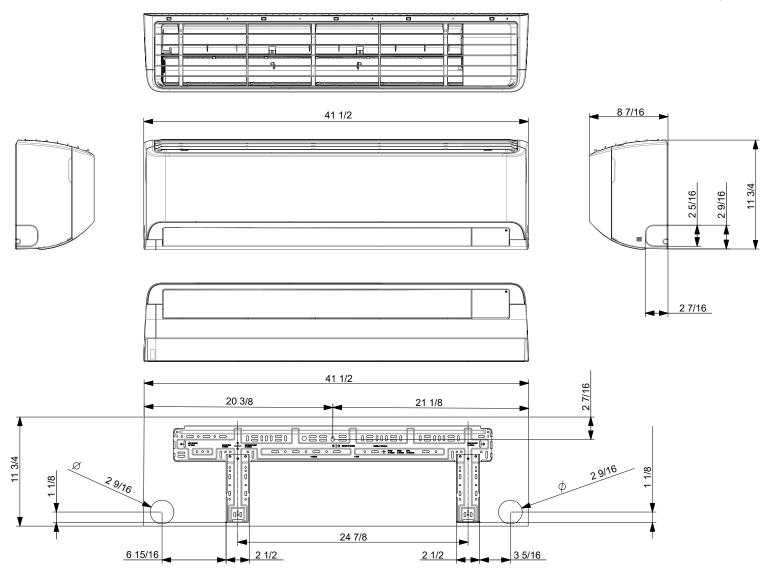
Condensate pump	Aspen Mini Orange	ASP-MO-UNIV 110-250	
	Blue Diamond	BD-BLUE-230	
Wired controller <sup>1</sup>	Advanced MWR-WG00UN		
	Simple Touch	MWR-SH11UN	
Wired controller sub-PCB		MIM-A00UN	
24 VAC thermostat adapter <sup>1</sup>		MIM-A60UN	
External temperature sensor		MRW-TA	
Central control interface module		MIM-R10UN	
External contact control interface module <sup>2</sup>		MIM-B14	
Line sets - insulated and flared, interconnect cables included		25' - ILS2507	
		50' - ILS5007	
Wall bracket (for outdoor unit)		CKN-250	
Wind Baffle / Guard	Front WBF-5M		
	Back	WBB-6M-B	

<sup>&</sup>lt;sup>1</sup> Sub-PCB model MIM-A00UN is required when connecting optional wired controllers or MIM-A60UN 24VAC thermostat adapter.

<sup>&</sup>lt;sup>2</sup> When applying MIM-B14 external contact control interface module, MIM-A00UN wired controller sub-PCB is required.

Samsung "WindFree™ 2.0e", wall mounted evaporator, split system Indoor unit dimensional drawing

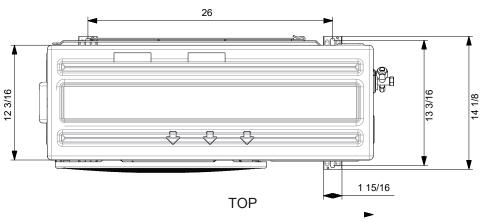
Unit: inches



SAMSUNG

SUBMITTAL AR18BSFCMWKNCV / AR18BSFCMWKXCV

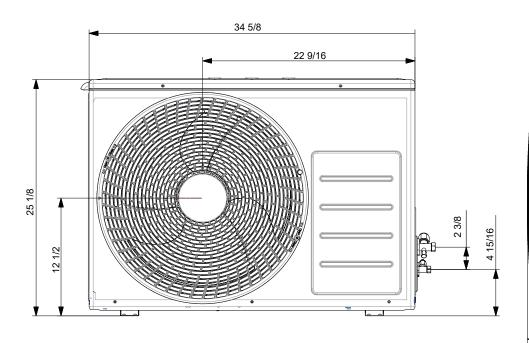
Samsung "WindFree™ 2.0e", wall mounted evaporator, split system Outdoor unit dimensional drawing

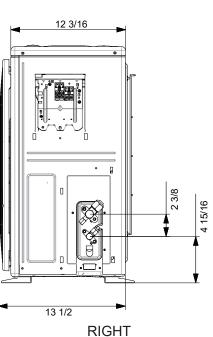


Unit: inches

Page 4 of 4

(pictured without valve/wire cover on right side)





**FRONT** (pictured without valve/wire cover on right side)

(pictured without valve/wire cover)

