

Investor Presentation

Q2 2018 Audited Results

Egypt's fastest growing pharmaceutical distributor

- 2nd largest pharmaceutical distributor with a market share of 19.9%
- c.42k clients served annually through a network of 57 operational sites and a fleet of 654 vehicles
- 5-year revenue CAGR of 31% compared to market CAGR of 17%





Disclaimer

THIS DOCUMENT CONTAINS STATEMENTS THAT ARE, OR MAY BE DEEMED TO BE, "FORWARD-LOOKING STATEMENTS" WHICH ARE NOT HISTORICAL FACTS BUT RATHER ARE STATEMENTS OF FUTURE EXPECTATIONS AND PROJECTIONS BASED ON MANAGEMENT'S VIEWS AND ASSUMPTIONS REGARDING TRENDS IN THE EGYPTIAN, MIDDLE EASTERN, EUROPEAN AND INTERNATIONAL FINANCIAL MARKETS AND REGIONAL ECONOMIES, THE POLITICAL CLIMATE IN WHICH THE COMPANY OPERATES AND OTHER FACTORS. THESE FORWARD-LOOKING STATEMENTS CAN BE IDENTIFIED BY THE USE OF FORWARD-LOOKING TERMINOLOGY, INCLUDING THE WORDS "ANTICIPATES," "ESTIMATES," "EXPECTS," "INTENDS," "MAY" OR "SHOULD," OR, IN EACH CASE, THE NEGATIVE OR OTHER VARIATIONS OR COMPARABLE TERMINOLOGY OR BY DISCUSSIONS OF STRATEGIES, PLANS, OBJECTIVES, GOALS, FUTURE EVENTS OR INTENTIONS. FORWARD-LOOKING STATEMENTS APPEAR IN A NUMBER OF PLACES THROUGHOUT THIS DOCUMENT AND INCLUDE STATEMENTS REGARDING MANAGEMENT'S INTENTIONS, BELIEFS OR CURRENT EXPECTATIONS CONCERNING, AMONG OTHER THINGS, THE COMPANY'S RESULTS OF OPERATIONS, FINANCIAL CONDITION, LIQUIDITY, PROSPECTUS, GROWTH, STRATEGIES AND DIVIDEND POLICY AND THE DEVELOPMENT OF INDUSTRIES IN WHICH THE COMPANY OPERATES.

THESE FORWARD-LOOKING STATEMENTS ARE SUBJECT TO A NUMBER OF RISKS AND UNCERTAINTIES, MANY OF WHICH MAY BE BEYOND THE COMPANY'S CONTROL. THEREFORE, IMPORTANT FACTORS MAY BE OF CONSEQUENCE TO THE COMPANY'S ACTUAL FUTURE RESULTS INSOFAR THAT THEY MAY DIFFER MATERIALLY FROM EXPECTATIONS. ALL FORWARD-LOOKING STATEMENTS SPEAK ONLY AS AT THE DATE OF THIS DOCUMENT. NEITHER THE COMPANY, THE SHAREHOLDERS NOR THE SELL-SIDE ADVISOR UNDERTAKE ANY OBLIGATION TO UPDATE, REVISE, OR STATE PUBLICLY ANY CHANGE IN FORWARD-LOOKING STATEMENTS, WHETHER AS A RESULT OF NEW INFORMATION, FUTURE EVENTS, OR OTHERWISE.

ALTHOUGH THE COMPANY BELIEVES THAT THE PLANS, INTENTIONS, AND EXPECTATIONS REFLECTED IN, OR SUGGESTED BY, THE FORWARD-LOOKING STATEMENTS MADE IN THIS DOCUMENT ARE REASONABLE, THE COMPANY MAY NOT ULTIMATELY ACHIEVE SUCH PLANS, INTENTIONS, OR EXPECTATIONS. THESE CAUTIONARY STATEMENTS QUALIFY ALL FORWARD-LOOKING STATEMENTS ATTRIBUTABLE TO THE COMPANY OR ANY PERSON(S) ACTING ON ITS BEHALF. BY ACCEPTING RECEIPT OF THIS DOCUMENT, THE INVESTOR ACKNOWLEDGES ITS STRICT CONFIDENTIALITY. THIS DOCUMENT MAY NOT BE COPIED, REPRODUCED, OR DISTRIBUTED TO OTHERS AT ANY TIME WITHOUT PRIOR WRITTEN CONSENT OF THE COMPANY.





Agenda

- Introduction to the Company
- Key Investment Highlights
- Appendix
- Contact Information





The Company in numbers

17+ years	Experience in pharmaceutical distribution
#1	Growing pharmaceutical distributor in Egypt
2 nd	Largest pharmaceutical distributor with c.19.9% market share in Q2 2018
c.42k	Retail pharmacies, hospitals & wholesalers served in Q2 2018
Over 350	Multinational & local pharmaceutical suppliers, covering over 93% of the market value
5,500+	Employees
57	Operational sites in Q2 2018, including distribution hubs and warehouses
654	Distribution vehicles in Q2 2018
EGP6.1 bn	1H 2018 Gross Revenues
EGP 210.1 mn	1H 2018 EBITDA
31%	Gross Revenue CAGR from 2012-2017
50%	Net Profit CAGR from 2012-2017

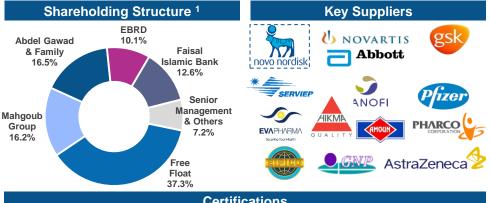




Ibnsina Pharma, Egypt's fastest growing pharmaceutical distributor...

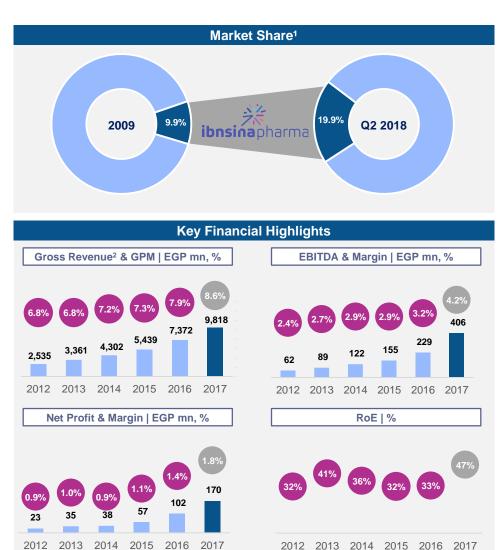
Company Overview

- Established in 2001, Ibnsina Pharma "ISP" is the fastest growing, and 2nd largest, pharmaceutical distributor in Egypt with a market share of c.19.9%
- Nationwide distribution network with 57 operational sites including distribution hubs and central warehouses, supported by a fleet of c.650 vehicles serving c.42k retail pharmacies, hospitals & wholesalers across Egypt
- Pioneer in introducing value added services for its customers including telesales, same-day-delivery and creative commercial activities, in addition to third party logistics services for its suppliers including; warehousing, transportation, data analytics, packaging and relabeling, and quarantine inspections



Certifications Cuality Environmental Road Safety Health & Safety OHSAS 18001:2007

14001:2015





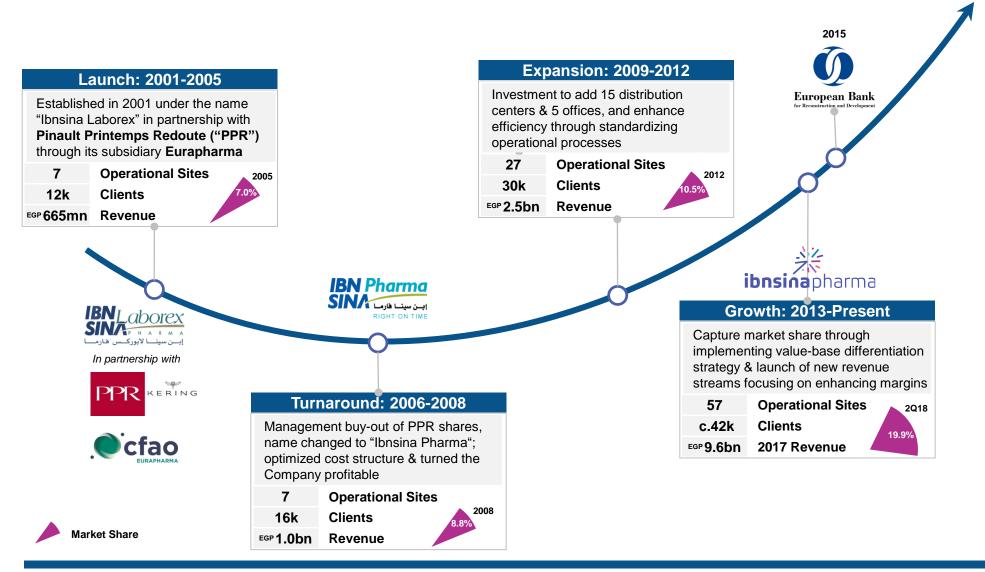
9001:2015

39001





...with a proven track record of success...

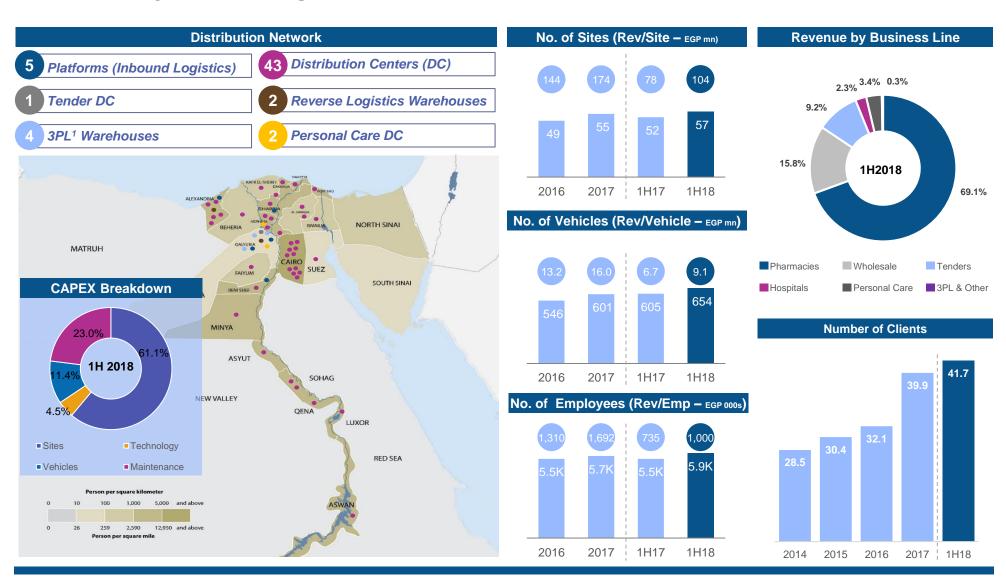








...optimally expanding our distribution network to unlock value....

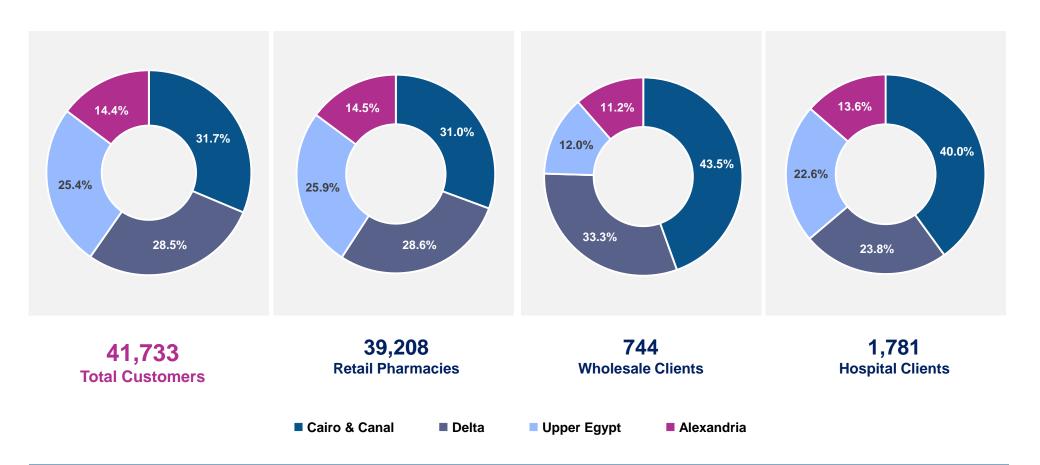






...and leveraging our network to serve our c.42k customers nationwide

Clients by Geography (H1 2018)









Key Investment Highlights

1	Solid Demographic
	Profile

A rapidly growing population coupled with a growing middle class and increasing healthcare awareness, positions Egypt as one of the most attractive consumer markets in the region

Attractive Industry
Dynamics

A highly defensive sector with significant room for continued growth driven by recent regulatory reforms, increasing incidence of chronic disease, and a surge in generic uptake

Strong
Market Share

Fastest growing & 2nd largest player in the market with nationwide geographical coverage and access to over 42k retail pharmacies, hospitals & wholesalers

Efficient Business
Model

Operational efficiency driven by best in class supply chain processes

Resilient
Supply Chain

Multi-site operations with highly diversified supplier/client base, covering over 80% of the market SKUs, mitigating any supply chain disruptions and ensuring business continuity

Robust Financial
Performance

Significant top and bottom line growth on the back of recent regulatory reforms and enhanced operational efficiency

New
Revenue Streams

Expansion into higher margin diversified revenue streams to further enhance profitability

Experienced
Management Team

Highly experienced management team that has delivered strong results during challenging times, coupled with strong corporate governance practices backed by notable institutional shareholders

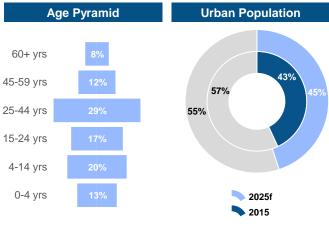




Solid Demographic Profile

Egypt's demographic profile makes it the region's largest consumer market

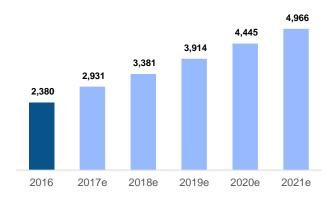




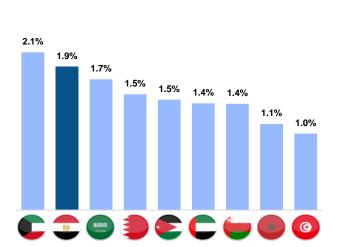
An increasingly aging, more urbanized demographic profile drives an increase in health awareness

Disposable Income | EGP bn

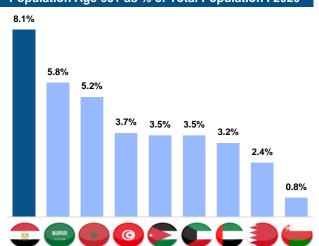
Egypt has seen a growth in health awareness on the back of a growing middle class and rising GDP per capita and decreased government spending



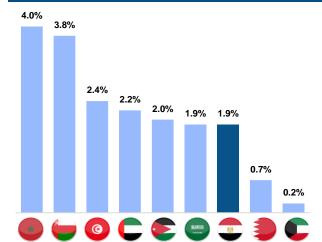
Population CAGR I 2015-2020







Urbanization CAGR I 2015-2020





Source: BMI, WHO



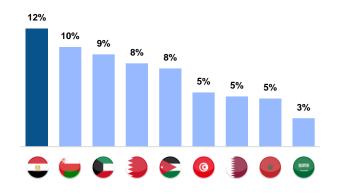


Attractive Industry Dynamics (I/II)

A highly defensive sector with significant room for continued growth

Health Expenditure CAGR 2013-2017

Egypt's healthcare market is the fastest growing in the region driven by significant growth in the pharmaceuticals market



Pharmaceutical Sales | EGP bn

Given the under-penetration of healthcare insurance, pharma sales are mainly driven by out-of-pocket expenditure as consumers find self-medication to be the cheapest form of treatment







Industry Regulated Margins

Market Price Evolution

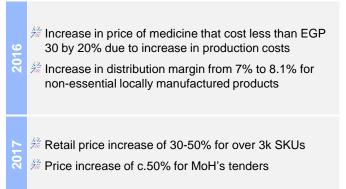


Distributors operate on a fixed margin set out by the Ministry of Health (MoH), and is marked down from the regulated price of the SKU

Which significantly mitigates any risks related to bargaining power of suppliers/clients

Distributors Retailers





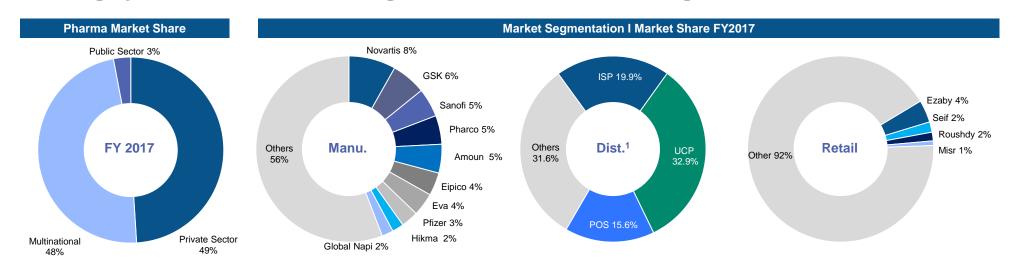


Source: IMS Health, BMI, WHO



2 Attractive Industry Dynamics (II/II)

A highly defensive sector with significant room for continued growth



The distribution space is the most consolidated segment, with the 3 largest players processing 68% of the market sales

Growth Drivers



Higher Priced Drug Replacements



Pricing Adjustment Waves



Increasing Generic Uptake



Increase of Chronic Diseases



Ageing & Growing Population



New Products – New Markets

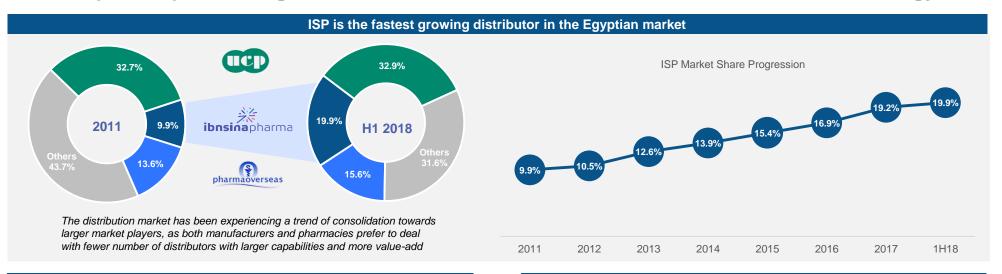




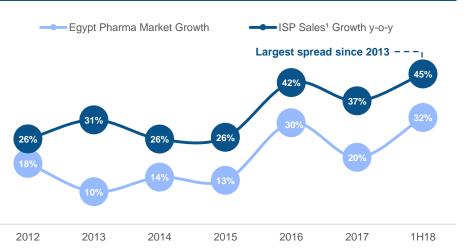
3

Strong Market Share

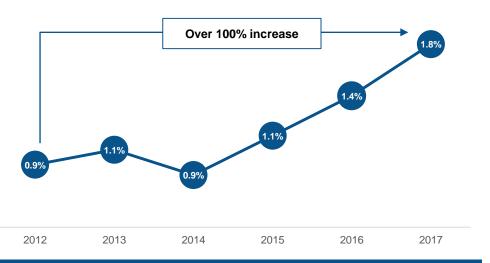
Exceptional profitable growth on the back of a solid value-based differentiation strategy



ISP has been constantly outperforming the market...



...while increasing its profitability | Net Profit Margin %







4 Efficient Business Model

Operational efficiency driven by best-in-class supply chain processes

Distribution Value Chain Overview

Sourcing

- Commercial team sources orders from 350+ suppliers while focusing on maintaining market competitiveness and managing inventory levels
- Monthly demand forecasting for over 9.5k SKUs
- Expired inventory risk fully borne by suppliers

Processing

- Over 200 platform operations employees handle and dispatch inbound deliveries to distribution centers
- c.860 telesales agents communicate daily with c.42k clients, processing over 450k orders monthly
- # 1.5k warehouse staff perform order picking & packaging

Distribution

- Dynamic route optimization to enhance delivery performance
- A fleet of 654 vehicles handles order delivery from distribution centers to c.42k clients nationwide
- ** Over 5.5mn drops completed per annum

Suppliers

Information Flow

Orderina

Demand Planning

ibnsinapharma



Data Processing

Clients



Delivery to platforms



Order Preparation



Delivery to clients

Product Flow

In-progress Enhancements

Highly efficient supply chain utilizing advanced technology



Mobile Racks

Enhances capacity management and increases shelf space by approximately 2.5x

ibnsinapharma



Order Picking

Error proofing tool, decreases order fix time and speeds up shelf replenishment process



Fleet Tracking

Sets geo-fence to support route optimization and ensure efficient product delivery

Transportation Management System

Enhances inbound shipments, collects data for route optimization, facilitates sales, collections and returns

Call Center Management

Manages call scheduling and handling, utilizing a newly improved sales interface

Field Force Mobility Solutions

Ability to manage schedule, track visits, create orders, process returns, and receive customer feedback

B2B Module

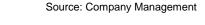
Customer order management tool includes features such as placing & tracking orders with further integration into an online sales platform

Enterprise Asset Management

Ability to manage procurement & warehousing processes, in addition to tracking maintenance for equipment & vehicles

Work Flow Module

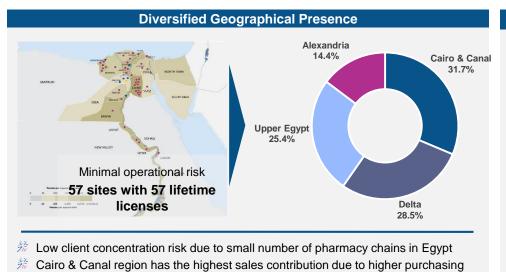
Enhances internal communication and optimizes internal approval cycles



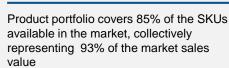


Resilient Supply Chain

Highly diversified supplier/client base significantly mitigating supply chain risks







Not Distributed

by ISP 7%

Expansive SKUs Coverage

% of Market

Sales

Distributed

by ISP 93%

Minimal supplier concentration with the top five supplier representing less than 25% of sales

Multiple Contracts with Key Suppliers



power











































Robust Financial Performance

Robust financial performance with double digit top line and bottom line growth

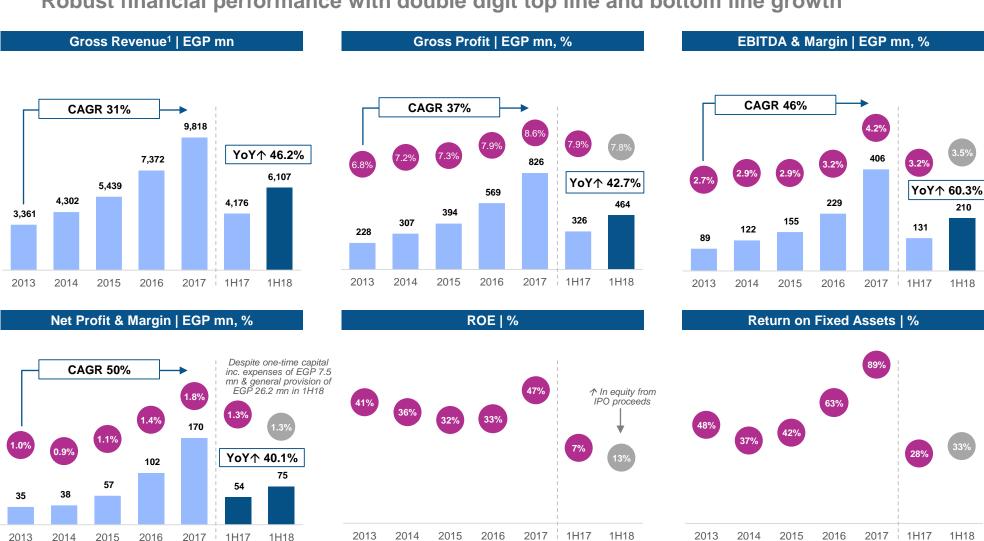






Robust Financial Performance

Robust financial performance with double digit top line and bottom line growth





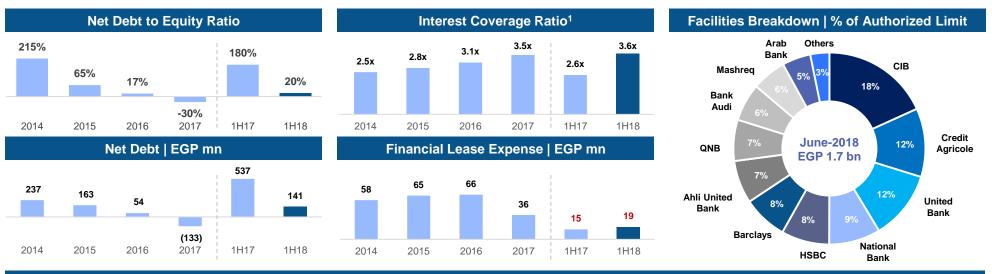


Robust Financial Performance

Effective working capital management has been a key success factor to ISP's performance



Supplier contracts have the option of credit terms ranging from 120-150days or a cash discount of 5-6%









2013

2014

2015

New Revenue Streams

Expansion into high-margin diversified revenue streams to further enhance profitability

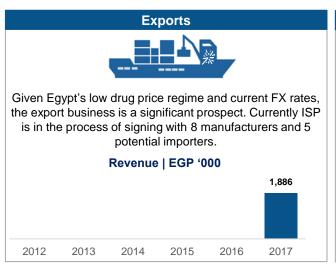
Warehousing Warehousing services for suppliers which allows them to save significant CAPEX. ISP invested in a megawarehouse in 2017, adding a capacity of 11k pallets that started operation in Q1 2018. The warehousing business is a key area for growth going forward. Revenue | EGP '000 8,958 10,747 4,627 7,506

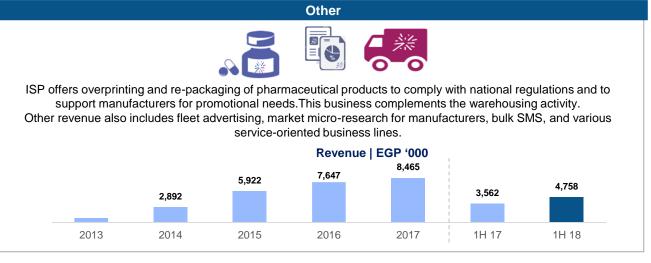
2016

2017 | 1H 17













Highly experienced management team with strong track record

Mahmoud Abdel Gawad Co- Founder & Co-CEO

- 💥 28 years of pharmaceutical industry experience with focus on commercial operations, IT, quality assurance and administration.
- * Prior to Ibnsina, Mahmoud held several senior-executive positions at various pharmaceutical companies in Egypt and abroad.
- # B.S in Pharmacy from Cairo University and MBA from the Arab Academy for Science and Technology.

Omar Abdel Gawad Co- Founder & Co-CEO

- * 17 years of pharmaceutical industry experience with focus on finance, sales, marketing and human resources.
- * Prior to becoming Co-CEO, Omar has held various positions including marketing manager, sales manager and general manager.
- B.A in Economics from the American University in Cairo and MBA from the Arab Academy for Science and Technology.

Momen Gomaa

- # 19 years of corporate finance and treasury experience with focus on financial management, treasury, accounting, budgeting and credit.
- # Prior to Ibnsina, Momen spent 4 years as an accountant at the Egyptian Pharmacists Company (EPC), a local pharma distributor.
- B.A in Commerce from Ain Shams University.

Rabeea Marzouk Sales Director

- 23 years of pharmaceutical industry experience with focus on pharmaceutical sales.
- Rabeea has played a key role in increasing Ibnsina's market share and surpassing market growth rates over the past 6 years.
- * B.S in Veterinary Medicine from Alexandria University and MBA from the Arab Academy for Science and Technology.

Mohamed Adel Operations Director

- * 17 years of pharmaceutical industry experience with focus on operations management.
- Mohamed is responsible for management of all warehouses, purchasing, technical development and third-party logistics activities.
- # B.A in Commerce from Ain Shams University and MBA from the Arab Academy for Science and Technology.

Ibrahim Emam Commercial Director

- * 17 years of pharmaceutical industry experience with focus on commercial operations and business development.
- # Ibrahim leads the development of strategic supplier partnerships as well as import and export activities.
- B.A in Commerce from Ain Shams University and MBA from the Arab Academy for Science and Technology.

Mohamed Shawky *IR Manager*

- 14 years of experience in investor relations and corporate and family governance.
- Prior to joining Ibinsina Pharma, he served as Head of IR at Mezzan Holding, Kuwait and Senior Manager of IR at Egyptian Resorts Co. (ERC).
- 🗯 B.A. in Economics and MBA from Arab Academy for Science and Technology, Certified Investor Relations from UK IR Society







Seasoned board of directors with diverse experience across various industries

Mohsen Mahgoub Executive Chairman

- Mover 40 years of experience across various industries including healthcare, FMCG, and financial services with focus on all investment activities pursued by the Company
- Mohsen was the co-founder of several successful businesses in Egypt including; Chipsy (later acquired by PepsiCo), Al Shorouk Hospital (later acquired by Abraaj Group), Al-Masreyin Dairy (later acquired by Citadel Capital), and Incolease Egypt's largest leasing company.
- Moshen is the Chairman of the Arab International Investment Group, currently serves on the boards of Faisal Islamic Bank of Egypt and Dar El Eyoun Hospital, and has served on the boards of SAIB Bank and Incolease.

Mahmoud Abdel Gawad Executive Director

- 28 years of pharmaceutical industry experience with focus on commercial operations, IT, quality assurance and administration.
- * Prior to Ibnsina, Mahmoud has held several senior-executive positions at various pharmaceutical companies in Egypt and abroad.
- # B.S in Pharmacy from Cairo University and a MBA from the Arab Academy for Science and Technology.

Omar Abdel Gawad Executive Director

- 37 years of pharmaceutical industry experience with focus on finance, sales, marketing and human resources.
- * Prior to becoming Co-CEO, Omar has held various positions including marketing manager, sales manager and general manager.
- # B.A in Economics from the American University in Cairo and a MBA from the Arab Academy for Science and Technology.

Lindsay Forbes Non-Executive Director

- 41 years of experience in finance and banking across several countries.
- # Lindsey has held several positions with EBRD, until 2017, where he managed multiple equity investments in excess of EUR 2.5bn.
- Prior joining EBRD in 1994, he spent 13 years with the British Linen Bank.

Amr Abdallah Independent Director

- Extensive experience in technology and entrepreneurial investment.
- Mr Abdallah is on the board of several companies and is one of the founding members of Raya Holding, holding the posts of Managing Director, CFO, and finally CEO of the company. Prior to that, he served as Chief Business Officer for Vodafone Egypt.
- MBA from Aston Business School in Birmingham, UK.

Ahmed Elnawawi Independent Director

- Decades-long track record of success in brand building and strategy development.
- Mr. Elnawawi held prominent posts at Procter & Gamble (PG) Company and Reckitt Benckiser (RB), leveraging superior consumer insight and strategic thinking at both posts. He currently serves as Director, Consumer & Market Insight, Developing Markets at RB
- Global Executive MBA from Tsinghua INSEAD, China-Singapore, Post Graduate Degree in Feasibility Studies and Project Appraisal from Cairo University and a BA in Economics from Cairo University.







Seasoned board of directors with diverse experience across various industries

Hany Badr Independent Director

- 42 years of experience in finance and banking.
- # His experience included serving as Head of Treasury at Faisal Islamic Bank, until 2016, and Assistant General Manager at Delta Bank.
- B.A in Economics from Cairo University.

Abdel Aziz Ali Non-Executive Director

- 38 years of experience across various industries including healthcare, agriculture, FMCG, and financial services, where he co-founded various successful businesses including Chipsy, Al Shorouk Hospital, and Al-Masreyin Dairy.
- Currently serves as the Chairman of the Egyptian Agricultural Production Company.
- # B.A in Commerce from Cairo University.

Abdel Rehim Omar Non-Executive Director

- * Over 35 years of experience in finance and banking.
- Abdel Rehim has spent his entire finance career at Faisal Islamic Bank where he currently serves as General Manager. He also heads the bank's internal audit function.

Mohamed Zaki Non-Executive Director

- Over 10 years of experience in consulting and social services.
- Mohamed is currently a research analyst at the United Nations Migration Agency in Egypt. Prior to that, he was a consultant at PricewaterhouseCoopers.
- B.A in Business Administration from the American University in Cairo, M.S and PhD in Social Anthropology from London School of Economics (LSE).

Mohamed Mahgoub Non-Executive Director

- 11 years of experience across multiple industries including financial services, consulting and consumer products.
- Mohamed is the founder of Sky Supplies; serves on the boards of Dar El Khebrah Consultancy and Mediterranean Securities Brokerage.
- B.A in Marketing and International Business from Middlesex University.

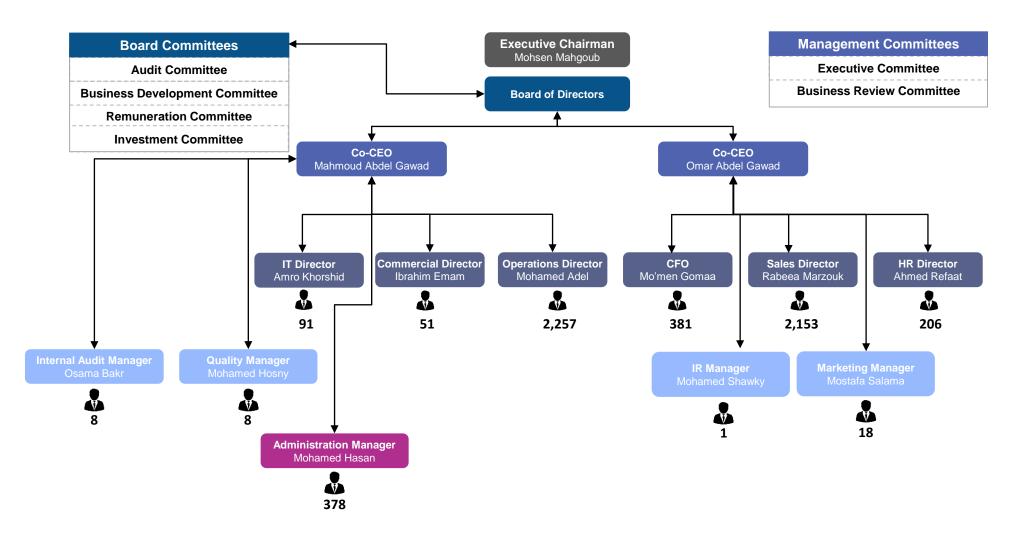
Ahmed Abdel Gawad Non-Executive Director

- 28 years of pharmaceutical industry experience with focus on pharmaceutical sales.
- * Ahmed has held various sales positions at multinational companies including Glaxo Smith Kline and Bristol Myers Squib.
- B.A in Business Administration from Ain Shams University.





Organizational Structure









A significantly complex industry with high barriers to entry

Barriers to Entry

Inventory Management

Highly complex inventory management to maintain healthy levels without over stocking or running short in a large number of branches

A Variety of SKUs

9k unique drug therapies with a variety of handling requirements including fragile containers, liquids, and refrigerated products

Operational Complexity High Variability of Demand

Short-notice, short-turn deliveries occur frequently and require rapid response from distributers

Labor Intensive Business

To become a nationwide distributor, new entrants need to recruit, train, and manage a workforce of over 5,000 personnel

Geographically **Dispersed Client Base**

Over 60k outlets and locations are geographically disbursed across the Country

Working Capital Management

Dealing with a large client base, with significant geographic disbursement, emphasizes the complexity of credit control management. Pharmaceutical distributors must aggregate client credit history to be able to minimize bad debts, which requires significant on the ground experience



A number of factors protect Ibnsina Pharma from new market entrants

Time to Build Scalable Operations

8+ Years

Nationwide distributors require a minimum of 50 sites and over 500 vehicles. New entrants will not be able to manage opening more than 6 branches a year

Low Margin Business

1.6%

Both developed and emerging market peers have an average net profit margin of 1.6%; reducing the attractiveness of venturing into this market space

Ease of Operations

Both manufacturers and pharmacies prefer to deal with few distributors which in return significantly reduces order processing and management costs; large distributors then redistribute to the smaller players

Economies of Scale

A human resource based business accustomed with a large workforce leads to significant fixed costs. Additionally, the aggregation of delivery volume reduces delivery costs therefore the total cost per shop does not increase significantly with volume.

Difficulty Contracting with Suppliers

350+ suppliers with rigorous contracting requirements, including quality audits, disables new entrants from obtaining credit lines

Investment EGP1.5bn+

The business requires a significant amount of infrastructure to be able to cater to geographically dispersed clientele.

A Crowded Market **Space**

A large number of players targeting different segments of the market (in terms of client quality and demand size) with the three largest players controlling 68% of the market







Income Statement

In EGP	2014	2015	2016	2017	11	H2017	1H2018	YoY Change (1Q17-1Q18)
Gross Revenue ¹	4,301,516	5,439,119	7,372,467	9,818,405	4,1	75,998	6,107,378	46%
Net Revenue	4,197,376	5,327,728	7,205,983	9,586,344	4,0	75,928	5,950,861	
Cost Of Revenue	(3,889,670)	(4,931,515)	(6,636,864)	(8,759,914)	(3,7	(49,954)	(5,486,558)	
Gross Profit	307,706	396,213	569,118	826,430	32	25,974	464,303	43%
Gross Profit Margin	7.2%	7.3%	7.9%	8.6%	•	8.0%	7.8%	
Selling, General & Administrative	(187,399)	(244,459)	(346,502)	(431,815)	(19	99,788)	(261,323)	
Penalties On Returned Checks	1,792	3,296	5,579	11,241	5	5,395	7,149	
EBITDA	122,099	155,050	228,195	405,856	13	31,581	210,129	60%
EBITDA Margin	2.8%	2.9%	3.1%	4.1%		3.2%	3.5%	
Depreciation & Amortization	(11,037)	(18,792)	(26,790)	(31,097)	(1	4,666)	(20,168)	
EBIT	111,062	136,258	201,406	374,760	11	6,915	189,962	63%
EBIT Margin	2.6%	2.5%	2.7%	3.8%	2	2.9%	3.2%	
Financial Expenses	(48,880)	(56,331)	(74,272)	(115,830)	(4	9,964)	(52,011)	
Other Expenses	(7,408)	(5,912)	(3,173)	(37,559)		(56)	(34,482)	
Other Income	7,481	1,873	9,137	6,326	3	3,018	637	
ЕВТ	62,255	75,888	133,098	227,697	6	9,913	104,106	50%
EBT Margin	1.4%	1.4%	1.8%	2.3%		1.7%	1.8%	
Differed Tax	(2,379)	3,035	4,793	(600)	2	2,222	1,229	
Income Tax	(22,335)	(21,564)	(36,143)	(56,960)	(1	7,937)	(30,151)	
Net Profit	37,541	57,358	101,748	170,137	5	3,663	75,183	40%
Net Profit Margin	0.9%	1.1%	1.4%	1.8%		1.3%	1.3%	





Balance Sheet

In EGP	2014	2015	2016	2017	Mar-2018	Jun-2018
Property & Equipment, net	118,666	152,479	171,327	210,264	221,731	220,750
Other Assets	2,840	5,307	6,667	8,804	8,750	8,092
Project Under Construction	25,864	13,787	47,639	161,267	276,755	341,642
Deferred Income Taxes	3,876	6,911	11,704	11,104	11,400	12,332
Total Long Term Assets	1 51,246	178,485	237,336	391,438	518,637	582,816
Total Long Term Assets	131,240	170,400	231,330	391,430	310,037	302,010
Inventories	427,320	455,770	611,993	1,050,549	971,748	986,302
Incoming Documents for Collection	316	442	2,357	273	527	3,020
Trade & Notes receivable, net	1,127,421	1,379,307	1,946,304	2,459,296	2,706,771	2,973,417
Supplier Advances	12,576	30,652	59,951	101,360	201,573	251,938
Debtors & Other Debit Balance, net	90,029	135,714	153,602	165,718	131,417	130,611
Due from Related Parties	371	371	372	372	372	372
Cash & Cash Equivalent	16,368	32,866	43,880	164,791	41,718	86,518
Total Current Assets	1,674,402	2,035,123	2,818,459	3,942,358	4,054,127	4,432,177
Total Assets	1,825,648	2,213,607	3,055,796	4,333,796	4,572,764	5,014,994
	· ·					
Paid In Capital	20,000	24,000	24,000	168,000	180,500	180,500
Share Premium	0	148,000	0	0	277,500	277,500
General Reserve	0	0	147,079	3,079	3,079	3,079
Legal Reserve	6,334	8,211	12,000	12,000	20,507	20,507
Retained Earnings	46,255	13,000	26,944	62,980	224,610	216,161
Net Profit For The Year	37,541	57,358	101,748	170,137	27,954	75,183
Total Shareholders' Equity	110,131	250,570	311,771	416,196	734,150	772,931
Non-current portion of medium term loan	21,978	14,768	29,632	25,083	59,339	56,525
Non-current notes payable	23,880	35,861	20,312	7,660	6,090	15,651
Other Non-current liabilities	0	0	11,251	20,815	24,939	29,517
Non-current portion of land creditors	212	141	71	0	0	0
Total Long-term Liabilities	46,070	50,771	61,266	53,559	90,368	101,692
One dia familiai an	000 504	450.000	00.044	0.050	02 744	400.050
Credit facilities	206,501	156,686	68,644	6,952	93,711	138,252
Contingency provision	0	600	3,100	24,067	27,567	47,067
Customers Advance Payments	4,757	6,003	6,324	6,453	5,178	11,160
Current portion of land creditors	401	1,001	101	71	71	71
Trade and notes payable	1,389,370	1,678,860	2,519,985	3,700,786	3,523,678	3,832,441
Current portion of medium term loan	25,212	24,866	13,112	25,794	30,496	32,933
Creditors & other credit balances	43,206	44,251	71,492	99,919	67,545	78,448
Total Current Liabilities	1,669,447	1,912,267	2,682,759	3,864,041	3,748,246	4,140,371
Total Liabilities & Shareholders Equity	1,825,648	2,213,607	3,055,796	4,333,796	4,572,764	5,014,994



Source: Company Management







Contact Information



Mohamed Mahmoud Shawky

Investor Relations Manager

Tel.: +2010 00852771

Email: shawky@Ibnsina-pharma.com

