# **TECHNICAL BROCHURE**

**BCPSSGR** 



# MODELS A10-12 (11/4"), A10-2015 (11/2") AND A10-20 (2")

Provide an easy means of removing pump from a wet-well by utilizing a quick disconnect and guide rail system.

Connect directly to  $1\frac{1}{4}$ ",  $1\frac{1}{2}$ " or 2" vertical discharge Effluent, Wastewater and Grinder pumps.

Adaptable to  $1\frac{1}{4}$ ",  $1\frac{1}{2}$ " and 2" threaded, horizontal discharge pumps by using a street elbow.

Two piece 96" long fabricated SS rail assembly (2 easily coupled 48" long pieces for shipping convenience and ease of handling).

Corrosion resistant design

### STANDARD GUIDE RAIL COMPONENTS

SS Guide rails, base, cross braces and pump brackets.

SS Lifting cable, 96" long x  $\frac{3}{16}$ " cable.

Brass quick disconnect with o-ring seal.

Schedule 40 galvanized discharge pipe.

Optional stainless steel pipe nipples are available (contact factory).

Cast iron check valve with BUNA ball.

SS Tee handle for shut-off valve is supplied (it is for use with the optional discharge pipe assemblies).

# GUIDE RAIL SYSTEMS AND DISCHARGE PIPE ASSEMBLIES

STAINLESS STEEL



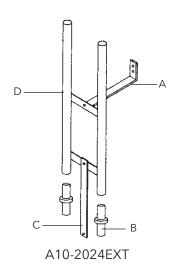
# **ORDER NUMBERS / QUANTITY REQUIRED**

Slide Rail Order Number	Pump Discharge	Discharge Size (Inches)	Standard Discharge From Bottom
A10-12	11⁄4"	11/4"	36"
A10-2015	1½"	2"	36"
A10-20	2"	2"	36"


# **EXTENSION KITS INCLUDE:**

	Quantity	<u>Item</u>
• Stainless steel wall bracket	1	Α
Guide rail connectors	2	В
• Stainless steel attachment brace	1	С
• Stainless steel rail extension	1	D

- Stainless steel nuts, bolts and washers
- Cable extension not shown



Order Number	Length	
A10-2012 EXT	12"	
A10-2024 EXT	24"	
A10-2048 EXT	48"	



# SYSTEM COMPONENTS AND DIMENSION CHART FOR A10-12, A10-2015 AND A10-20

Item No.	Dimension	Descriptions and Quantities		
1	3/16" x 96" long	Stainless steel lifting cable		
2	47" long	Stainless steel valve extension handle		
3	11" min 14" max.	Adjustable stainless steel wall (support) brackets (qty. 2) includes (5) ¾" SS bolts, nuts and washers		
4	1½" O.D.	Stainless steel guide rail tubing, 304 SS, 16 gauge		
5	N/A	Stainless steel upper pump/guide bracket		
6	1¼" (A10-12), 2" (A10-2015 & A10-20)	1¼" Brass quick disconnect assembly, 2" Brass quick disconnect assembly		
		Discharge is 36" up from base to discharge centerline		
7	1¼" (A10-12), 2" (A10-2015 & A10-20)	Cast iron ball check valve and lower pump bracket assembly with BUNA ball and clean-out port		
8	1¼" (A10-12), 1½" x 2" (A10-2015), 2" (A10-20)	Schedule 40 galvanized discharge pipe (SS discharge pipes are available as a special order option)		
9	11" wide (2) ½" holes	Base or stud mounting plate		
10	11½" long, ½" hole and ½" x 1½" slot	SS attachment brace - connects the (2) 48" guide rail halves, includes (2) %" SS bolts, nuts and washers		
11	N/A	Plastic guide rail connectors (2) fit inside SS rails		
12	18½" - 19" spacing	Stainless steel intermediate braces (3) on upper rail assembly		
13	4½" - 5½" end to C/L	Upper and lower cross brace dimensions from end of rail		



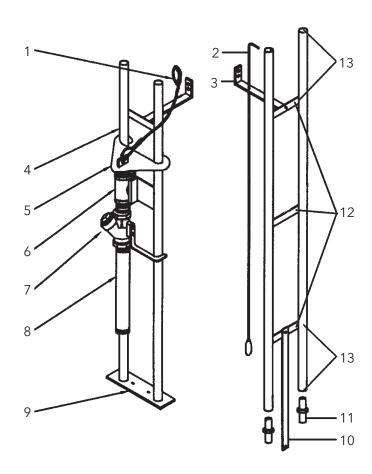
**Stainless Steel Attachment Brace** 



**Stainless Steel Wall Bracket Assembly** 



**Valve End of Shut-Off Valve Handle** 



### DISCHARGE PIPE ASSEMBLIES H12S, H20S, H12D, H20D

### **FEATURES**

• Simplex discharge piping includes a union and a shutoff valve:

H12S (11/4") discharge - use with A10-12; **H20S** (2") discharge - use with **A10-2015** or **A10-20**.

• Duplex discharge piping includes (2) unions, (2) shutoff valves and a tee assembly; **H12D** (11/4") discharge - use with **A10-12; H20D** (2") discharge - use with A10-2015 or A10-20.

Items in bold type are product Order Numbers.

All pipe and fitting galvanized steel. Contact factory for stainless steel option.

## Simplex Discharge Assemblies H12S and H20S

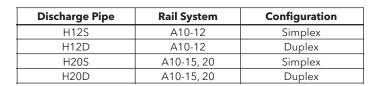
Assembled kits contain a brass gate valve, union and galvanized pipe nipples. Ready for connection to the appropriate guide rail assembly.

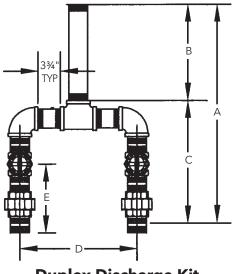
# **Duplex Discharge Piping Assemblies** H12D and H20D

Assembled kits contain (2) brass gate valves, (2) unions, a tee and (2) elbows. Ready for connection to the appropriate guide rail (2) assemblies.

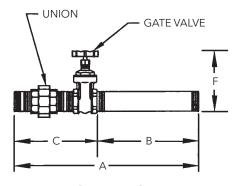
Dimension	Discharge Piping Order Number (dimensions in inches)				
	H12S	H20S	H12D	H20D	
А	20	20	24	26	
В	12	12	12	12	
С	8	8	12	14	
D	NA	NA	14	18	
Е	NA	NA	6	7	
F	5.5	8	5.5	8	

<sup>\*</sup> Stainless steel option available. Consult factory.





**Duplex Discharge Kit** 



Simplex Discharge Kit



Xylem, Inc.

2881 East Bayard Street Ext., Suite A

Seneca Falls, NY 13148 Phone: (866) 325-4210 Fax: (888) 322-5877

www.xyleminc.com/brands/centripro

CentriPro is a trademark of Xylem Inc. or one of its subsidiaries. Oil Smart is a registered trademark of See Water Inc. © 2012 Xylem, Inc. BCPSSGR R6 April 2012