MONOGRAM 36" PROFESSIONAL GAS RANGETOP WITH 4 BURNERS AND GRIDDLE (NATURAL GAS)



ZGU364NDPSS





AUTHENTIC PROFESSIONAL APPEARANCE

Stainless steel with smoothly finished edges and large electronic control knobs

SEALED, DUAL-FLAME STACKED BURNERS

Deliver a full spectrum of heat settings, from an ultra-low 140° F simmer to an intense 18,000 BTU

STAINLESS STEEL AND ALUMINUM-CLAD GRIDDLE

Offers 18,000 BTUs* of cooking power, allowing fast and consistent heating across the entire cooking surface

ELECTRONIC IGNITION WITH AUTOMATIC REIGNITION

Ensures a continuous flame and reignites automatically if accidentally extinguished

REVERSIBLE BURNER GRATES

Flat on one side and uniquely contoured on the other to accommodate round-bottom woks

STAINLESS STEEL GRIDDLE COVER

Included with the range

^{*}Natural gas





SPECIFICATIONS

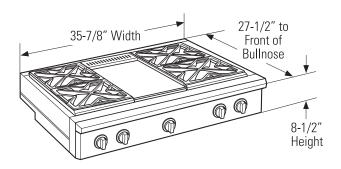
Overall Width	35 7/8" (91.1 cm)
Overall Depth	27 1/2" (69.8 cm)
Overall Height	8 1/2" (21.6 cm)
Volts/Hertz/Amps	120v; 60Hz; 15A
Net Weight	135 lbs (61.2 kg)*
Approx. Shipping Weight	163 lbs (74 kg)

ATTENTION ELECTRICIAN:

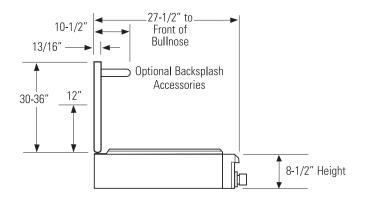
Rangetops must be supplied with 120V, 60Hz, and connected to an individual, properly grounded branch circuit protected by a 15 amp circuit breaker or time-delay fuse.

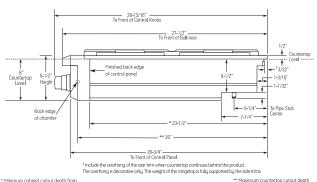
For more details refer to the installation instructions for this product.

OVERALL DIMENSIONS



SIDE VIEW WITH A BACKSPLASH



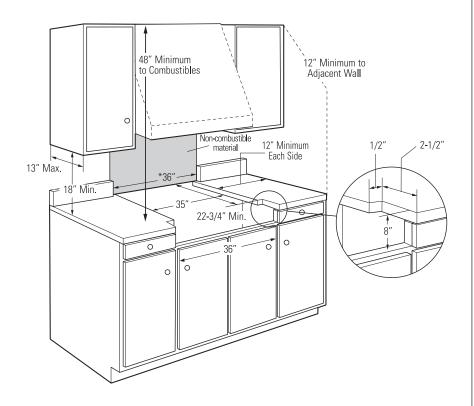


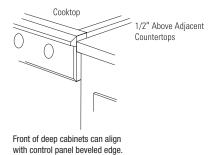
* Minimum cabinet cutout depth from the back of the rear trinn to the back finished edge of the control panel tupically, the minimum cabinet depth [front to back] Maintum cabinet cutout depth is 26" minus the countertop ** Maximum countertop cutout depth from the back of the rear trim to the back edge of chamfer at the sides of the control panel - typically, the maximum countertop cutout depth front to back, Minimum countertop cutout depth is 25-1/4".

Dimensions in parentheses are in centimeters unless otherwise noted. Actual product dimensions may vary due to manufacturing tolerances.



DIMENSIONS AND INSTALLATION INFORMATION (IN INCHES)





HELPFUL TIPS

Professional rangetops offer a number of choices in size and rangetop configurations.

PRODUCT DIMENSIONS AND CLEARANCE

A 36"- or 42"-wide professional vent hood is recommended for installation over this rangetop.

Clearances between rangetop and side wall or combustible material must be at least 12" on each side.

Allow 8" free space below the top surface of countertop. Allow additional clearances below the burner box to install the regulator and make house gas supply connections. Use a 90° elbow to route the gas connections and limit interference with drawers or other cabinetry.

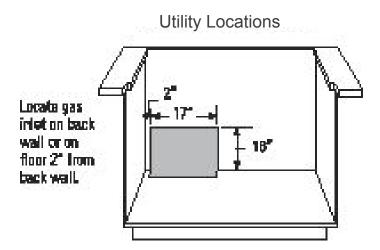
WARNING

Installations without a hood require 48" minimum to combustibles above the rangetop. A custom hood installation with exposed horizontal combustible surfaces must have an "auto-on" feature. Refer to hood installation instructions for specific hood clearances. The surface of the entire back wall above the countertop and below the hood must be covered with a non-combustible material such as metal, ceramic tile, brick, marble or other stone.

^{*}The opening between a 4" high backsplash must be 36" to allow the rangetop to slide back against the wall.



DIMENSIONS AND INSTALLATION INFORMATION (IN INCHES)



HELPFUL TIPS

BACKSPLASH ACCESSORIES

The rangetop requires a 12" minimum clearance to a vertical combustible surface at the rear. A backsplash is required for installations with less than 12" clearance. A custom, non-combustible backsplash can be used.

BACKSPLASH WITH WARMING SHELF

All Monogram Professional Hoods feature infrared warming lights. The 30"-36" adjustable backsplash with warming shelf is a perfect complement when installed with the tapered or straight-sided hoods.

 36"-wide range backsplash options UX12B36PSS –12" high backsplash UXADJB36PSS –30"-36" adjustable height

ADVANCE PLANNING FOR 36" PROFESSIONAL RANGETOPS

Professional rangetops offer a number of choices in size and rangetop configurations.

 All professional rangetops are factory set for natural gas. Conversion orfices for liquid propane are packed with product.
High Altitude kit, WB28K10553, is also available. The kits must be installed by a qualified service technician at additional cost.

ELECTRICAL REQUIREMENTS

Rangetops must be supplied with 120V, 60Hz, and connected to an individual, properly grounded branch circuit protected by a 15 amp circuit breaker or time-delay fuse.

GAS SUPPLY

- Natural gas models are designed to operate at 5" water column pressure. For proper operation, the pressure of the natural gas supplied to the regulator must be between 7" and 13" water column.
- If converted to liquid propane, the models are designed to operate at 10" water column pressure. For proper operation, the pressure of the LP source to the regulator must be between 11" and 13" water column.