







VERSATILITY IS THE NAME OF THE GAME!

The WF is a high-capacity fan heater that's ideal for building lobbies, long corridors, stairwells, workshops, factories and warehouses. Its electrical element is made of high-quality nichrome that provides an immediate surge of hot air. The various modes of wall installation make the WF heater one of the most versatile fan heaters on the market: it can be surface mounted or recessed, with a variety of models and heating capacities to choose from.

GRILLE WITH ROUNDED SIDES

DURABLE AND STYLISH

WIDE RANGE OF MODELS AND HEATING CAPACITIES

INCLUDING A SINGLE 4800 W MODEL

NICHROME ELEMENT

ASSURING INSTANT HEAT

OPTIONAL DISCONNECT SWITCH AVAILABLE



IDEAL FOR

lobby, corridor, factory, warehouse, stairwell

COLOURS

- · standard: white, soft white
- Orora (optional): refer to www.stelpro.com/en-CA/Orora

FINISH

• epoxy-polyester powdercoat

MANUFACTURING

- 20-gauge steel cabinet and 18-gauge steel grille
- top air intake with bottom air discharge
- quiet helicoidal fan: single unit
 1 x 160 CFM double unit
 2 x 160 CFM triple unit 3 x 160 CFM
- thermal protection with automatic reset
- totally enclosed, permanently lubricated motor

ELEMENT

 high-quality nichrome element producing instant heat

CONTROL

- connection of multiple units to the same thermostat is possible with a relay kit without transformer (optional) and an external transformer (not provided)
- built-in thermostat (optional),
 3 control knobs included (white, soft white and black) for standard installation, without knob for tamperproof installation

INSTALLATION

- · wall mounted
- recessed or surface mounted with surface adapter (optional)

WARRANTY

· three years


WITHOUT CONTROL BUILT-IN THERMOSTAT CONTROL CONT
WF1501 690.00 WF1501T 754.00 WF1501C24 889.00 1500 120 9 20 SI WF1508 690.00 WF1508T 754.00 WF1508C WF1508C24 889.00 1500 208 9 20 SI WF1502 690.00 WF1503T 1070.00 WF1503C WF1503C24 1203.00 1500 347 9 20 SI WF1503 1007.00 WF1506T 1123.00 WF1506C WF1506C24 1259.00 1500 600 10 22 SI WF2008 690.00 WF2008T 754.00 WF2008C WF2008C24 889.00 2000 208 9 20 SI WF2002 690.00 WF2003T 1070.00 WF2003C WF2003C24 889.00 2000/1500 240/208 9 20 SI WF2003 1007.00 WF2003T WF2003C WF2003C24 889.00 2000/1500 240/208 9 20 SI
WF1508 690.00 WF1508T 754.00 WF1508C WF1508C24 889.00 1500 208 9 20 SI WF1502 690.00 WF1502T 754.00 WF1502C WF1502C24 889.00 1500/1125 240/208 9 20 SI WF1503 1007.00 WF1503T 1070.00 WF1503C WF1503C24 1203.00 1500 347 9 20 SI WF2008 690.00 WF2008T 754.00 WF2008C WF2008C24 889.00 2000 208 9 20 SI WF2002 690.00 WF2002T 754.00 WF2003C WF2003C24 889.00 2000/1500 240/208 9 20 SI WF2003 1007.00 WF2003T 1070.00 WF2003C WF2003C24 1203.00 2000 347 9 20 SI WF3008 709.00 WF3008T 770.00 WF3008C WF3008C24 1259.00 2000 600 10 <t< th=""></t<>
WF1502 690.00 WF1502T 754.00 WF1502C WF1502C24 889.00 1500/1125 240/208 9 20 SI WF1503 1007.00 WF1503T 1070.00 WF1503C WF1503C24 1203.00 1500 347 9 20 SI WF2008 690.00 WF2008T 754.00 WF2008C WF2008C24 889.00 2000 208 9 20 SI WF2002 690.00 WF2002T 754.00 WF2002C WF2002C24 889.00 2000/1500 240/208 9 20 SI WF2003 1007.00 WF2003T 1070.00 WF2003C WF2003C24 1203.00 2000/1500 240/208 9 20 SI WF3008 709.00 WF3008T 170.00 WF3008C WF3008C24 1203.00 2000 600 10 22 SI WF3002 709.00 WF3003T 770.00 WF3003C WF3003C24 908.00 3000/250 240/208
WF1503 1007.00 WF1503T 1070.00 WF1503C WF1503C24 1203.00 1500 347 9 20 SI WF1506T 1123.00 WF1506C WF1506C24 1259.00 1500 600 10 22 SI WF2008 690.00 WF2008T 754.00 WF2002C WF2008C24 889.00 2000/1500 240/208 9 20 SI WF2003 1007.00 WF2003T 1070.00 WF2003C WF2003C24 1203.00 2000 347 9 20 SI WF3003 1007.00 WF2003C WF2003C24 1203.00 2000 347 9 20 SI WF3008 709.00 WF3008T 770.00 WF3008C WF3008C24 908.00 3000 208 9 20 SI WF3003 1024.00 WF3003T 1090.00 WF3003C WF3003C24 1225.00 3000 347 9 20 SI <
WF1506T 1123.00 WF1506C WF1506C24 1259.00 1500 600 10 22 SI WF2008 690.00 WF2008T 754.00 WF2008C WF2008C24 889.00 2000 208 9 20 SI WF2002 690.00 WF2002T 754.00 WF2002C WF2002C24 889.00 2000/1500 240/208 9 20 SI WF2003 1007.00 WF2003T 1070.00 WF2003C WF2003C24 1203.00 2000 347 9 20 SI WF3008 709.00 WF3008T 770.00 WF3008C WF3008C24 908.00 3000 208 9 20 SI WF3002 709.00 WF3002T 770.00 WF3002C WF3002C24 908.00 3000 208 9 20 SI WF3003 1024.00 WF3003T 1090.00 WF3003C WF3003C24 1225.00 3000 347 9 20 SI WF3003 1024.00 WF3003T 1090.00 WF3003C WF3003C24 1225.00 3000 347 9 20 SI WF4008 764.00 WF4008T 826.00 WF4008C WF4008C24 961.00 4000 208 9 20 SI WF4008 764.00 WF4003T 1143.00 WF4003C WF4003C24 961.00 4000 208 9 20 SI WF4003 1078.00 WF4003T 1143.00 WF4003C WF4003C24 1278.00 3000 240/208 9 20 SI WF4003 1078.00 WF4003T 1143.00 WF4003C WF4003C24 1278.00 4000 347 9 20 SI WF4003 1078.00 WF4003T 1143.00 WF4003C WF4003C24 1278.00 4000 347 9 20 SI WF4003 1078.00 WF4003T 1143.00 WF4003C WF4003C24 1278.00 4000 347 9 20 SI WF4003 1078.00 WF4003T 1143.00 WF4003C WF4003C24 1278.00 4000 347 9 20 SI WF4003 1078.00 WF4003T 1143.00 WF4003C WF4003C24 1278.00 4000 347 9 20 SI WF4003 1078.00 WF4003T 1143.00 WF4003C WF4003C24 1278.00 4000 347 9 20 SI WF4003 1078.00 WF4003T 1143.00 WF4003C WF4003C24 1278.00 4000 347 9 20 SI WF4003 1078.00 WF4006T 1198.00 WF4003C WF4003C24 1278.00 4000 347 9 20 SI WF4003 1078.00 WF4006T 1198.00 WF4006C WF4006C24 1333.00 4000 600 10 22 SI WF4008 799.00 WF4006T 1198.00 WF4006C WF4006C24 1333.00 4000 600 10 22 SI WF4008 799.00 WF4808T 867.00 WF4006C WF4006C24 1333.00 4000 600 10 22 SI WF4008 799.00 WF4808T 867.00 WF4808C WF4808C24 1010.00 4800 208 9 20 SI WF4808 799.00 WF4808T 867.00 WF4808C WF4808C24 1010.00 4800 208 9 20 SI WF4808 799.00 WF4808T 867.00 WF4808C WF4808C24 1010.00 4800 208 9 20 SI WF4808C
WF2008 690.00 WF2008T 754.00 WF2008C WF2008C24 889.00 2000 208 9 20 SI WF2002 690.00 WF2002T 754.00 WF2002C WF2002C24 889.00 2000/1500 240/208 9 20 SI WF2003 1007.00 WF2003T 1070.00 WF2003C WF2006C24 1203.00 2000 347 9 20 SI WF3008 709.00 WF3008T 770.00 WF3008C WF3008C24 908.00 3000 208 9 20 SI WF3002 709.00 WF3003T 1090.00 WF3003C WF3003C24 908.00 3000/2250 240/208 9 20 SI WF3003 1024.00 WF3003T 1090.00 WF3003C WF3003C24 1225.00 3000 347 9 20 SI WF4008 764.00 WF4008T 826.00 WF4008C WF4008C24 961.00 4000 240/208 9
WF2002 690.00 WF2002T 754.00 WF2002C WF2002C24 889.00 2000/1500 240/208 9 20 SI WF2003 1007.00 WF2003T 1070.00 WF2003C WF2003C24 1203.00 2000 347 9 20 SI WF2006T 1123.00 WF2006C WF2006C24 1259.00 2000 600 10 22 SI WF3008 709.00 WF3008T 770.00 WF3008C WF3002C24 908.00 3000 208 9 20 SI WF3003 1024.00 WF3003T 1090.00 WF3003C WF3003C24 1225.00 3000 347 9 20 SI WF4008 764.00 WF4008T 826.00 WF4008C WF4008C24 961.00 4000 208 9 20 SI WF4003 1078.00 WF4003T 1143.00 WF4003C WF4003C24 961.00 4000/3000 240/208 9 2
WF2003 1007.00 WF2003T 1070.00 WF2003C WF2003C24 1203.00 2000 347 9 20 SI WF2006T 1123.00 WF2006C WF2006C24 1259.00 2000 600 10 22 SI WF3008 709.00 WF3008T 770.00 WF3002C WF3002C24 908.00 3000/2250 240/208 9 20 SI WF3003 1024.00 WF3003T 1090.00 WF3003C WF3003C24 1225.00 3000 347 9 20 SI WF3006T 1143.00 WF3006C WF3006C24 1278.00 3000 600 10 22 SI WF4008 764.00 WF4008T 826.00 WF4008C24 961.00 4000 208 9 20 SI WF4003 1078.00 WF4003T 1143.00 WF4003C WF4003C24 961.00 4000 347 9 20 SI
WF2006T 1123.00 WF2006C WF2006C24 1259.00 2000 600 10 22 SI WF3008 709.00 WF3008T 770.00 WF3008C WF3008C24 908.00 3000 208 9 20 SI WF3002 709.00 WF3002T 770.00 WF3002C WF3002C24 908.00 3000/2250 240/208 9 20 SI WF3003 1024.00 WF3003T 1090.00 WF3003C WF3003C24 1225.00 3000 347 9 20 SI WF3008 764.00 WF4008T 826.00 WF4008C WF4008C24 961.00 4000 208 9 20 SI WF4002 764.00 WF4002T 826.00 WF4002C WF4002C24 961.00 4000/3000 240/208 9 20 SI WF4003 1078.00 WF4003T 1143.00 WF4003C WF4003C24 1278.00 4000 347 9 20 SI WF4003 1078.00 WF4003T 1143.00 WF4003C WF4003C24 1278.00 4000 347 9 20 SI WF4003 1078.00 WF4003T 1143.00 WF4003C WF4003C24 1278.00 4000 347 9 20 SI WF4003 1078.00 WF4003T 1198.00 WF4006C WF4006C24 1333.00 4000 600 10 22 SI WF4008 799.00 WF4006T 1198.00 WF4006C WF4006C24 1333.00 4000 600 10 22 SI WF4808 799.00 WF4808T 867.00 WF4808C WF4808C24 1010.00 4800 208 9 20 SI WF4808 799.00 WF4808T 867.00 WF4808C WF4808C24 1010.00 4800 208 9 20 SI WF4808 799.00 WF4808T 867.00 WF4808C WF4808C24 1010.00 4800 208 9 20 SI WF4808 799.00 WF4808T 867.00 WF4808C WF4808C24 1010.00 4800 208 9 20 SI WF4808 799.00 WF4808T 867.00 WF4808C WF4808C24 1010.00 4800 208 9 20 SI WF4808 799.00 WF4808T 867.00 WF4808C WF4808C24 1010.00 4800 208 9 20 SI WF4808 799.00 WF4808T 867.00 WF4808C WF4808C24 1010.00 4800 208 9 20 SI WF4808 799.00 WF4808T 867.00 WF4808C WF4808C24 1010.00 4800 208 9 20 SI WF4808C
WF3008 709.00 WF3008T 770.00 WF3008C WF3008C24 908.00 3000 208 9 20 SI WF3002 709.00 WF3002T 770.00 WF3002C WF3002C24 908.00 3000/2250 240/208 9 20 SI WF3003 1024.00 WF3003T 1090.00 WF3003C WF3003C24 1225.00 3000 347 9 20 SI WF3006T 1143.00 WF3006C WF3006C24 1278.00 3000 600 10 22 SI WF4008 764.00 WF4008T 826.00 WF4008C WF4008C24 961.00 4000 208 9 20 SI WF4003 1078.00 WF4003T 1143.00 WF4003C WF4003C24 1278.00 4000 347 9 20 SI WF4003 1078.00 WF4006T 1198.00 WF4006C WF4006C24 1333.00 4000 600 10 22
WF3002 709.00 WF3002T 770.00 WF3002C WF3002C24 908.00 3000/2250 240/208 9 20 SI WF3003 1024.00 WF3003T 1090.00 WF3003C WF3003C24 1225.00 3000 347 9 20 SI WF3006T 1143.00 WF3006C WF3006C24 1278.00 3000 600 10 22 SI WF4008 764.00 WF4008T 826.00 WF4008C WF4008C24 961.00 4000 208 9 20 SI WF4002 764.00 WF4002T 826.00 WF4002C WF4002C24 961.00 4000/3000 240/208 9 20 SI WF4003 1078.00 WF4003T 1143.00 WF4003C WF4003C24 1278.00 4000 347 9 20 SI WF4006T 1198.00 WF4006C WF4006C24 1333.00 4000 600 10 22
WF3003 1024.00 WF3003T 1090.00 WF3003C WF3003C24 1225.00 3000 347 9 20 SI WF3006T 1143.00 WF3006C WF3006C24 1278.00 3000 600 10 22 SI WF4008 764.00 WF4008T 826.00 WF4008C WF4002C24 961.00 4000/3000 240/208 9 20 SI WF4003 1078.00 WF4003T 1143.00 WF4003C WF4003C24 1278.00 4000 347 9 20 SI WF4006T 1198.00 WF4006C WF4006C24 1333.00 4000 600 10 22 SI WF4808 799.00 WF4808T 867.00 WF4808C WF4808C24 1010.00 4800 208 9 20 SI
WF3006T 1143.00 WF3006C WF3006C24 1278.00 3000 600 10 22 SI WF4008 764.00 WF4008T 826.00 WF4008C WF4008C24 961.00 4000 208 9 20 SI WF4002 764.00 WF4002T 826.00 WF4002C WF4002C24 961.00 4000/3000 240/208 9 20 SI WF4003 1078.00 WF4003T 1143.00 WF4003C WF4003C24 1278.00 4000 347 9 20 SI WF4006T 1198.00 WF4006C WF4006C24 1333.00 4000 600 10 22 SI WF4808 799.00 WF4808T 867.00 WF4808C WF4808C24 1010.00 4800 208 9 20 SI
WF4008 764.00 WF4008T 826.00 WF4008C WF4008C24 961.00 4000 208 9 20 SI WF4002 764.00 WF4002T 826.00 WF4002C WF4002C24 961.00 4000/3000 240/208 9 20 SI WF4003 1078.00 WF4003T 1143.00 WF4003C WF4003C24 1278.00 4000 347 9 20 SI WF4006T 1198.00 WF4006C WF4006C24 1333.00 4000 600 10 22 SI WF4808 799.00 WF4808T 867.00 WF4808C WF4808C24 1010.00 4800 208 9 20 SI
WF4002 764.00 WF4002T 826.00 WF4002C WF4002C24 961.00 4000/3000 240/208 9 20 SI WF4003 1078.00 WF4003T 1143.00 WF4003C WF4003C24 1278.00 4000 347 9 20 SI WF4006T 1198.00 WF4006C WF4006C24 1333.00 4000 600 10 22 SI WF4808 799.00 WF4808T 867.00 WF4808C WF4808C24 1010.00 4800 208 9 20 SI
WF4003 1078.00 WF4003T 1143.00 WF4003C WF4003C24 1278.00 4000 347 9 20 SI WF4006T 1198.00 WF4006C WF4006C24 1333.00 4000 600 10 22 SI WF4808 799.00 WF4808T 867.00 WF4808C WF4808C24 1010.00 4800 208 9 20 SI
WF4006T 1198.00 WF4006C WF4006C24 1333.00 4000 600 10 22 SI WF4808 799.00 WF4808T 867.00 WF4808C WF4808C24 1010.00 4800 208 9 20 SI
WF4808 799.00 WF4808T 867.00 WF4808C WF4808C24 1010.00 4800 208 9 20 SI
WELGOO TOO O WELGOOT OO O WELGOOD WELGOOD OO OO OO
WF4802 799.00 WF4802T 867.00 WF4802C WF4802C24 1010.00 4800/3600 240/208 9 20 SI
WF4803 1133.00 WF4803T 1199.00 WF4803C WF4803C24 1341.00 4800 347 9 20 SI
WF4806T 1256.00 WF4806C WF4806C24 1399.00 4800 600 10 22 SI
WF6008CT 1965.00 WF6008C WF6008C24 1902.00 6000 208 18 40 DC
WF6002T 1766.00 WF6002C WF6002C24 1902.00 6000/4500 240/208 18 40 DC
WF6003T 2308.00 WF6003C WF6003C24 2444.00 6000 347 18 40 DC
WF6006T 2308.00 WF6006C WF6006C24 2444.00 6000 600 20 44 DC
WF60083CT* 1965.00 WF60083C* WF60083C24* 1902.00 6000 208 36 80 TI
WF60063CT* 2505.00 WF60063C* WF60063C24* 2444.00 6000 600 36 80 TI
WF8008CT 2070.00 WF8008C WF8008C24 2008.00 8000 208 18 40 DC
WF8002CT 2070.00 WF8002C WF8002C24 2008.00 8000/6000 240/208 18 40 DC
WF8003CT 2813.00 WF8003C WF8003C24 2752.00 8000 347 18 40 DC
WF8006CT 2813.00 WF8006C WF8006C24 2752.00 8000 600 20 44 DC
WF90083CT* 2826.00 WF90083C24* 2760.00 9000 208 36 80 TI
WF90063CT* 3693.00 WF90063C24* 3628.00 9000 600 36 80 TI
WF12008CT 3122.00 WF12008C WF12008C24 3060.00 12 000 208 36 80 TI
WF12002CT 3122.00 WF12002C WF12002C24 3060.00 12 000/9000 240/208 36 80 TI
WF12003CT 3999.00 WF12003C WF12003C24 3937.00 12 000 347 36 80 TI
WF12006CT 3999.00 WF12006C WF12006C24 3937.00 12 000 600 36 80 TI
WF120083CT* 3122.00 WF120083C* WF120083C24* 3060.00 12 000 208 36 80 TI
WF120063CT* 3999.00 WF120063C* WF120063C24* 3937.00 12 000 600 36 80 TI

Add W for white or SW for soft white (consult the optional colours chart or contact your Stelpro representative for all other colours).

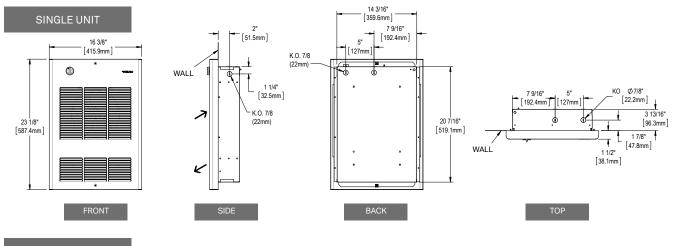
* Three-phase unit
Models also available in 277 V and 480 V.
--- not available

	ACCESSORIES					
PRODUCT	DESCRIPTION	PRICE				
WFT1	built-in single pole thermostat [120 V-600 V] (standard or tamper-proof)	65.00				
WFT2	built-in double pole thermostat [120 V-600 V] (standard or tamper-proof)	82.00				
WFSA1*	surface adapter (single unit)	86.00				
WFSA2*	surface adapter (double unit)	175.00				
WFSA3*	surface adapter (triple unit)	263.00				
WFDIS-30*	disconnect switch kit 600 V/30 A, 2 poles	171.00				
WFDIS-40*	disconnect switch kit 600 V/40 A, 2 poles/3 poles	201.00				
WFDIS-60*	disconnect switch kit 600 V/60 A, 2 poles/3 poles	242.00				
WFC24RX*	relay kit without transformer 24 V	175.00				

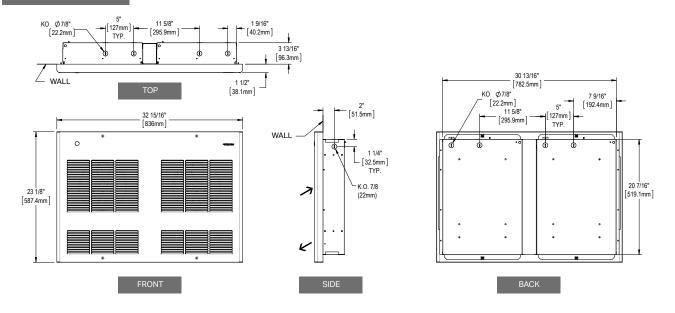
^{*} Add W for white or SW for soft white. * Factory installation



THROW DISTANCE AND HEAT RISE							
UNITS	THROW DISTANCE		HEAT RISE				
KW	M	FT	°C	°F			
1.5	4.1	13'7"	17	30			
2	4.1	13'7"	22	40			
3	4.1	13'7"	33	59			
4	4.1	13'7"	44	79			
4.8	4.1	13'7"	53	95			
6	4.1	13'7"	33	59			
8	4.1	13'7"	44	79			
9	4.1	13'7"	33	59			
12	4.1	13'7"	44	79			



DOUBLE UNIT



TRIPLE UNIT

