Axel Systems Furniture





artopex®




Collaboration Flexibility Privacy

Axel Systems Furniture

Axel is the new generation of Artopex tile system for open area layouts. Inspired and ingenious, this integrated solution creates spaces imbued with authenticity and motion.

Alodularity Acoustic



Collaboration

Emerging workstations are mostly focused on the goal of improving collaboration and the exchanges of ideas. Axel therefore offers innovative workstation configurations that naturally combine individual and collaborative work. The integration of pavilions defines the space simply through the creation of collaboration or multimedia areas. Let's meet up at the pavilion?



Flexibility

An extended selection of materials and finishes, rich textures, and numerous design options for the panels system are all ways to communicate the distinct DNA of each space.







- Θ1. Formal workspaces can be designed identically or customized in as many ways as you wish.
- e2. The use of felt provides enhanced acoustic comfort, whereas the use of medium height laminate panels creates division between the workstations while reducing costs.
- es. Angled workstations provide more privacy and more individual work space.



Compatibility

The Axel tile system features a complete collection of work surfaces adapted to different workstation configurations. Axel was designed so it can be combined with other Artopex collections such as Take Off, Downtown, and adjustable tables.

Shared lateral panel

Structural element for defining the interior space of pavilions arranged side-by-side.



.... Integrated library

Fits the dimensions of the Axel pavilions perfectly.

Axel pavilion executive offices Dalia laminate, Fog felt and Black enamel finish.

Modularity

The many shapes of the Axel tile system help improve work environment concepts with multiple spaces. The adaptability and versatility of Axel's different modules support the constantly changing means of working, collaborating, and generating new ideas.

The height of panels, storage options, integrated shelves, and off-module furniture are many options you can use to imagine workstations adapted to the realities of each user.

Cable management

Flexible network and electrical cable management.

Open frame with shelves

Rounded shelves create an open flow towards another space.



Off-module furniture

Attaching surface off-module on the rails of the panel frames, at 29" from the ground.

Optimize space

Integrate 120-degree surfaces or adjustable tables and maximize your freedom of design for Axel open areas.



nomadic workstations.

Axel workstations with adjustable tables Ginger Root and White laminate, Fog felt and Silver enamel finish.

Axel 120-degree workstations Ginger Root and White laminate, Fog felt and Polar White enamel finish.

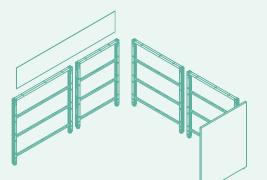


Axel workstations Ginger Root and White laminate, Shadow felt and Silver enamel finish.

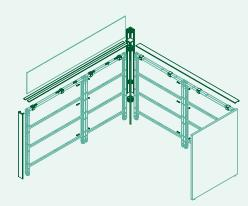


Axel systems furniture construction

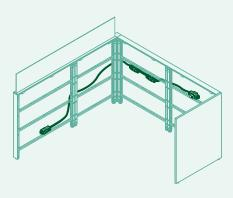
01. Frames, privacy screens and lateral panels



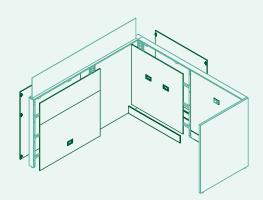
02. Connectors and top caps



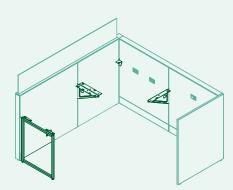
03. Electrical components



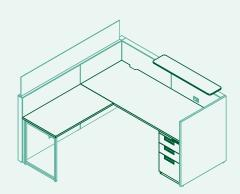
04. Tiles



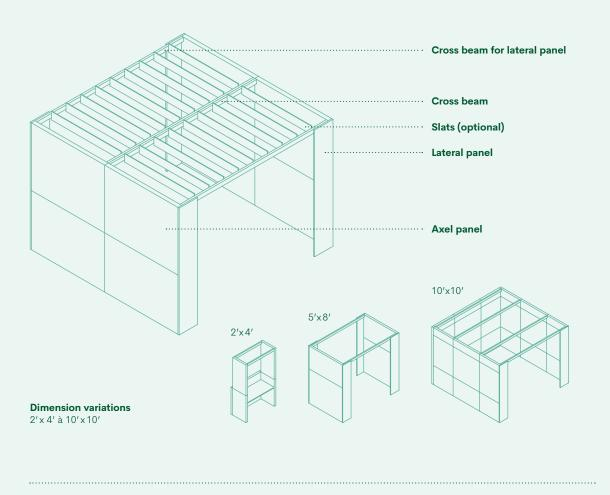
05. Support brackets



06. Surfaces, storage and complementary furniture



Axel pavilion construction



Frame dimensions

Base frame heights 30", 36", 42", 54", 66"	Stackable frame heights 12"		Widths 24", 30", 36", 42", 48", 54", 60"	
30"	36"	42"	54"	66"

Connections and configurations


01. S



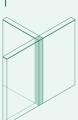
02. B



øз. L



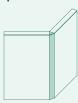
04. T



05. X



06. V



07. Y



08. W



Kickplates and open bases

01. Open base



02. Metal kickplate



03. Laminate kickplate



Open frames and lateral panel

Open frame Finishing cap



Open frame



Laminate lateral panel attached to frame



Screens - inserts

Fixed on the frame 12"H glass screen



Fixed on the frame 12"H felt screen



Fixed on the panel 12"H glass screen



Fixed on the panel 12"H felt screen

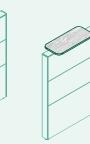


Complements

Metal shelves



Mounted shelves (square or rounded corners)



Pencil tray



Finishes

Laminate Tiles/Slat (pavilions)



Acoustic felt Tiles/Slat (pavilions)




Metal

Fabric



Acoustic and tackable fabric









Current Artopex finishes card.

Cover

Axel lounge pavilion Sesame laminate, Shadow felt and Black enamel finish. **Medium backrest lounge chair and tables** Fjord Collection.

-0119 © ARTOPEX INC. ALL RIGHTS RESERV

IN CANADA LT942-A-0119 © ,

ARTOPEX Head Office artopex.com 800 Vadnais Street Granby, QC Canada J2J 1A7 T 1 800 378 0189