How To Guide Switch Categories or Defer Your Registration.


POWERED BY MAKE

How To Switch Categories or Defer Your Registration for the Following Year

01

Log in to your participant account

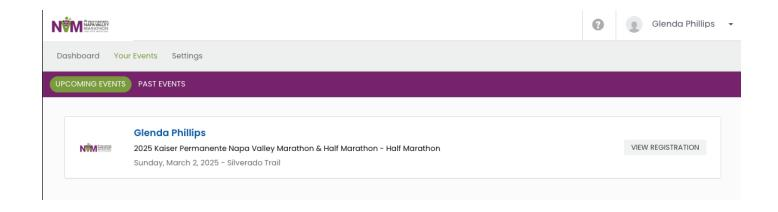
Inside your participant account you will have access to your registration, event products, and more. To log in to your participant account please visit: https://manage.hakuapp.com/login/napa-valley-marathon-25



02

Click on "Your Events"

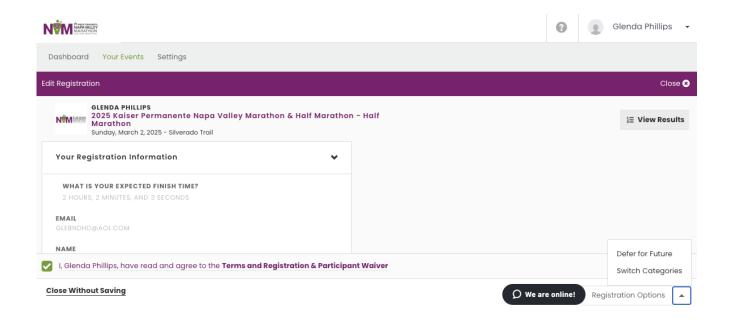
Once logged in, click on the menu item "Your Events." In this tab you will have access to all the information you entered on the registration form.



03

Click on "Registration Options"

Scroll to the bottom and select "Registration Options." Inside this tab, you will have access to make changes to your registration, such as switching categories and deferring your entry for next year.



04

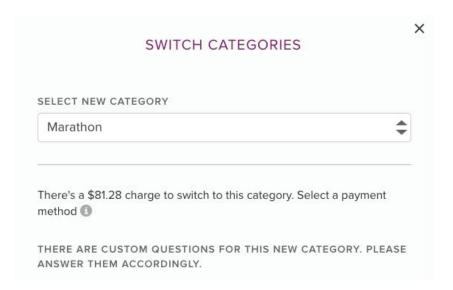
Select Your Registration Change Option

Then select the option you want:

- Defer for Future
- Switch Categories

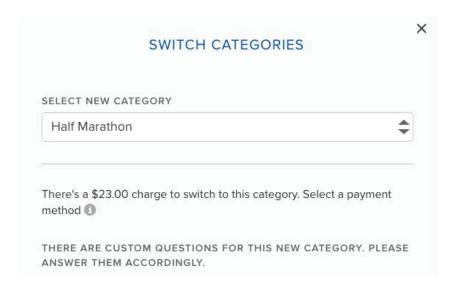
O5 Categories: Upgrade

If you are upgrading, you will be charged the difference from what you originally paid for that category. You will be charged a fee. The last date to make changes is February 1, 2026.



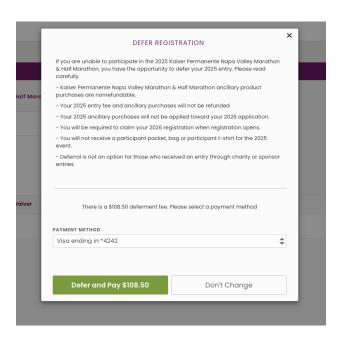
Categories: Downgrade

If you are downgrading, you will be charged a fee. The last date to make changes is February 1, 2026



Deferring

If you choose to defer your registration to the following year, you will receive complimentary entry on next year's registration fee. You will also be charged a fee to defer. The last date to make changes is February 1, 2026.



O8 Confirmation Email

Once you've successfully completed your registration change, you will receive a confirmation email of the change.

