

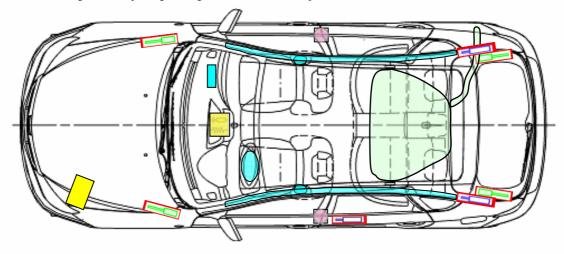
Rescue sheet

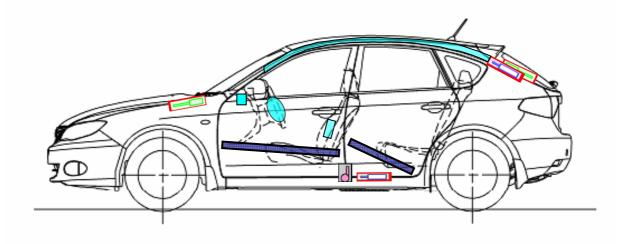
SUBARU: Impreza Type: GH

Body version: from 2008 MY



Note: The Rescue Sheet depicts a LHD vehicle (as allowed under the ISO 17840-1). All components (other than steering wheel and passenger airbag) are located in the same position in the Aust/NZ RHD model.





Airbag	High strengh zone	SRS control unit
Stored gas inflator		Battery low voltage
Seat belt pretensioner	Gas strut	Fuel tank

WARNING

Wait 30 seconds after disconnecting the battery.

© Fuji Heavy Industries Ltd Stand 09/2009



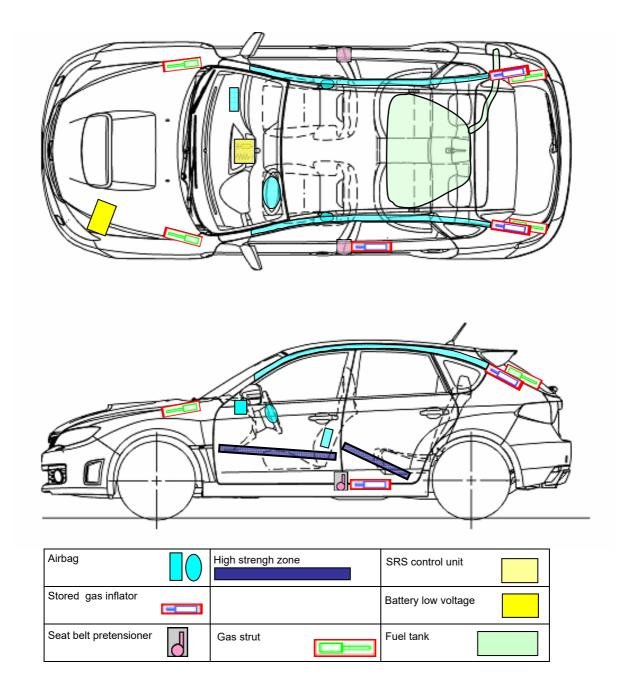
Rescue sheet

SUBARU: Impreza STI Type: GRF

Body version from 2008 MY



Note: The Rescue Sheet depicts a LHD vehicle (as allowed under the ISO 17840-1). All components (other than steering wheel and passenger airbag) are located in the same position in the Aust/NZ RHD model.



WARNING

Wait 30 seconds after disconnecting the battery.

© Fuji Heavy Industries Ltd Stand 09/2009