

realXchange

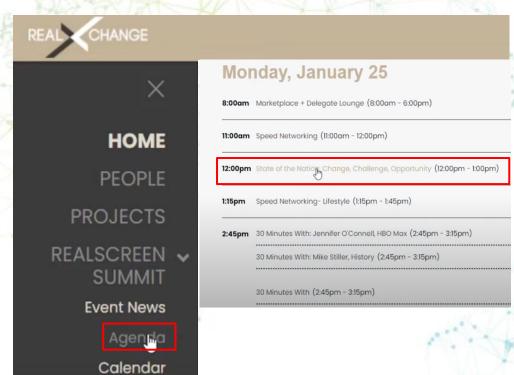
Viewing Agenda and Personal Calendar



To view the Agenda click on **Agenda** in the left hand side menu

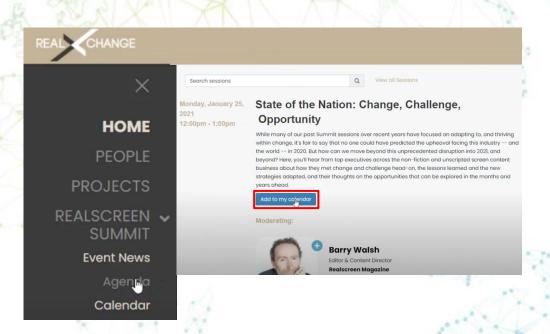
From the resulting Agenda you have the option to add sessions to your Personal Calendar

To add a session click on any **session** you would like to add to your calendar





Clicking on a session followed by **Add to my calendar** will insert the session and its
date and time in to your Personal
Calendar

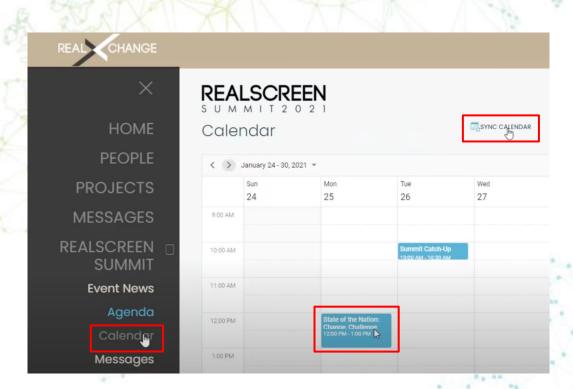




To view the the added session in your Personal Calendar click on **Calendar** in the left hand side menu

Here you will be able to see the session added to your Personal Calendar according to its corresponding date and time

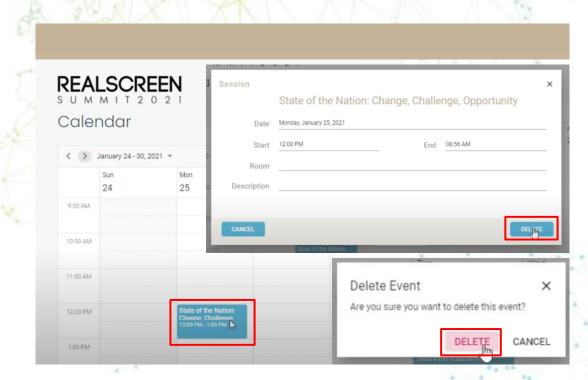
If you wish to sync this session to your external calendar such as your iCal or gCal you can do so by clicking on **Sync Calendar** on the top right of your screen





If you wish to delete a session from your Personal Calendar click on the **session** you would like to delete

In the following pop-up click on **Delete**

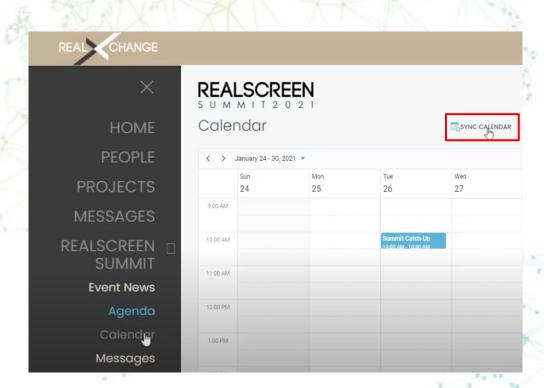




This **removes the session** from your Personal Calendar

It is recommended that you click on **Sync Calendar** after any changes to your

Personal Calendar





JANUARY 25 - FEBRUARY 4, 2021

For more information, please visit our FAQ page summit.realscreen.com/2021/faq