
Wyoming County 4-H Rabbit Clover Bud Project Book



Name:	
4-H Club:	
4-H Leader:	
Age as of Jan. 1st: My favorite thing about my rabbit project is: _	



Cornell Cooperative Extension is an equal opportunity employer and educator recognized for valuing AA/EEO, Protected Veterans, and Individuals with Disabilities and provides equal program and employment opportunities.

Objectives of the 4-H Cloverbud Rabbit Project

- 1. To gain experience caring for rabbits.
- 2. To explore rabbit breeds and feeds.
- 3. To participate in group activities within your 4-H club.

NOTE:

 \cdot \cdot Cloverbud projects are for the child to explore and discover project areas.

- · · Cloverbud projects are not to be judged or placed in any 4-H activity.
- \cdot \cdot Cloverbuds will participate in rabbit showmanship in the Cloverbud class.
- $\cdot \cdot$ The responsibility of animal ownership should not lie solely with the child, but with the parents also.

 $\cdot \cdot \cdot$ Safety of the child should be the primary concern of the Cloverbud project.



Cloverbud Rabbit Project Summary

1. Please check what you or your family have:

_____ doe(s)

_____ buck(s)



kindled litters (babies)

2. Number of 4-H meetings that I attended:______.

3. What breed is your rabbit?______.

4. What sex is your rabbit?______.

5. What variety is your rabbit?_____.

Draw a Picture of Your Rabbit

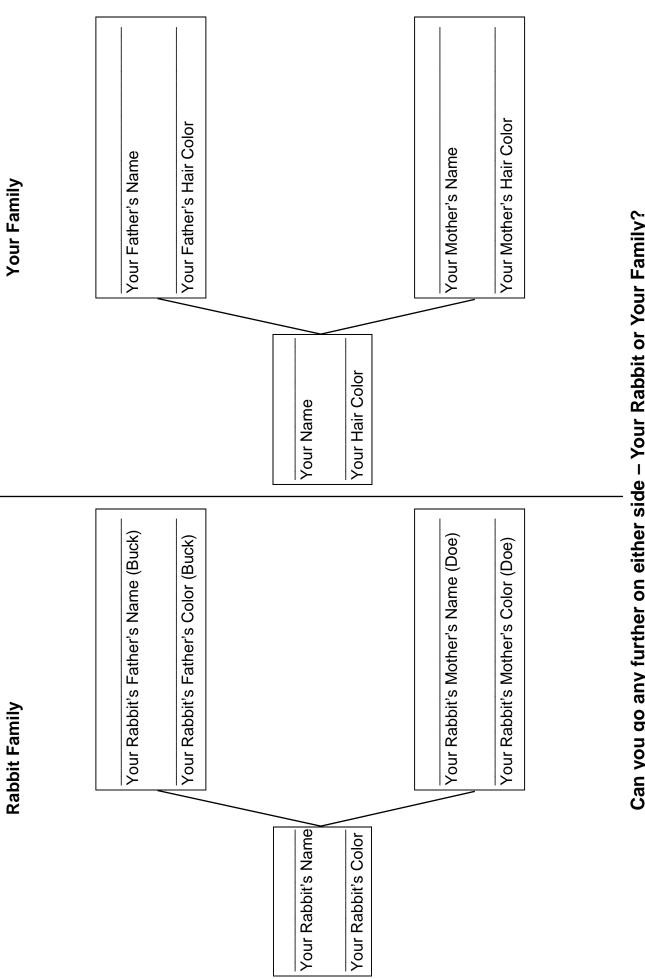
Project Story



With the help of your leader, teen leader, parent or adult helper answer the following questions about your project.


1. The most important thing I learned was:

2. Things I want to learn more about are:



Can you go any further on either side – Your Rabbit or Your Family?

Connect the dots - What did you find?



•30 31

•29

•28

3

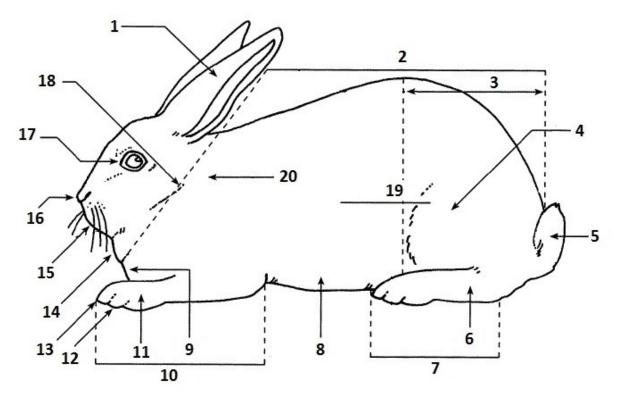
9

6

4

∩ ●


When you are talking about your rabbit(s) you want to be able to use the correct names for all the body parts so others will know what you are talking about. Knowing these is also helpful when you are doing showmanship! Name the parts of a rabbit below by inserting the number of the correct body part in the blanks. The first one is done for you as an example.




20	Shoulder	Foreleg	 Muzzle
	Back	 Forequarters	 Neck
	Belly	Hind leg	 Nose
	_ Cheek	 Hindquarters	 Nostrils
	Chest	Нір	 Ribs
	_ Dewlap (does only)	Hock	 Rump
	Ear	 Knee (stifle)	 Saddle
	_ Eye	Loin	 Tail
	Flank	Midsection	 Тое
	_ Foot	Mouth	 Toenail

Rabbit Breeds

At a rabbit show you will see many different breeds of rabbits. Some of the easiest ways to learn about different rabbit breeds is to learn about the different ways they can be grouped together. These can be by body type, the kind of fur or wool they have, or by size or weight. Draw a line from the name of the breed and information to the picture of that breed.







American (9-12 pounds) Body Type: Semi - Arch Varieties: Blue, White

American Chinchilla (9-12 pounds) Body Type: Commercial Variety: Standard

American Fuzzy Lop (3½-4 pounds) Body Type: Compact Varieties: Solid, Broken

American Sable (7-10 pounds) Body Type: Commercial Variety: Standard

Belgian Hare (6-9½ pounds) Body Type: Full Arch Variety: Standard

Beveren (8-12 pounds) Body Type: Semi - Arch Varieties: Black, Blue, White (BEW)

Blanc de Hotot (8-11 pounds) Body Type: Semi - Arch Variety: Standard


Britannia Petite (1¹/₄-2¹/₂ pounds) Body Type: Full Arch Varieties: Black, Black Otter, Chestnut Agouti, Ruby Eyed White, Sable Martin

Californian (8-10½ pounds) Body Type: Commercial Variety: Standard

Champagne D'Argent (9-12 pounds) Body Type: Commercial Variety: Standard

Checkered Giant (11+ pounds) Body Type: Full Arch Varieties: Black, Blue

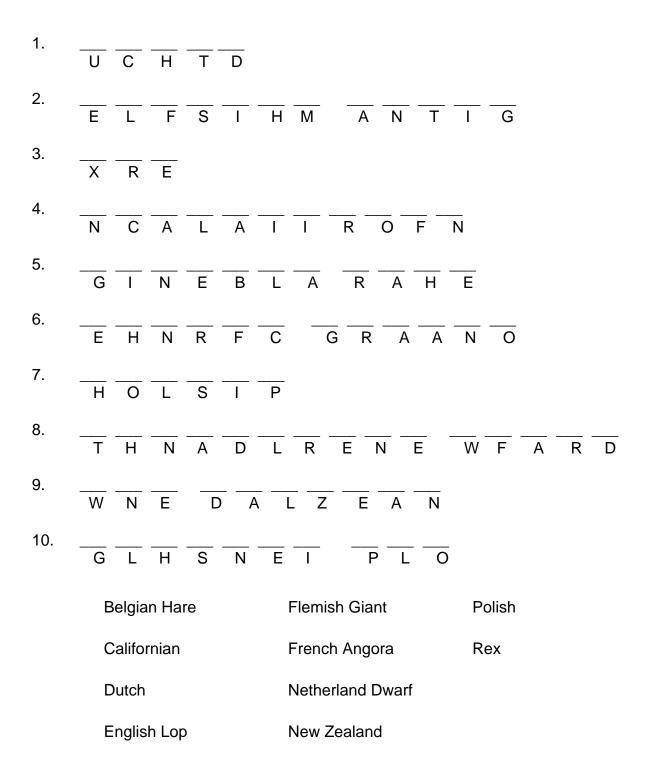
Cinnamon (8½-11 pounds) Body Type: Commercial Variety: Standard





Rabbit Word Scamble

With the help of your leader, teen leader, parent or adult helper, unscramble the 10 breeds of rabbits listed below.



Caring for My Rabbit

Once you get your rabbit(s) home he counts on you to take very good care of him. He will depend on you for everything! Complete the sentences below by inserting the number of the correct picture in the blanks. The first one is done for you as an example.

I will learn all I can about my rabbit to make my <u>4</u> project a success!

I feed my _____ every day. He has to eat a lot so he'll grow and be healthy.

I make sure my rabbit has clean, fresh _____ every day.

My rabbit lives in a _____ that I keep clean. A clean environment helps keep my rabbit healthy and free of parasites.

When I groom my rabbit I use a _____ to help keep his fur/wool clean.

I get my parents to help me trim my rabbit's _____. This keeps him comfortable and healthy so he can hop and pose correctly.

My parents also help me give _____ to my rabbit if he gets sick.

I really like to spend time with my rabbit.

It's my job to make sure my rabbit gets plenty of _____. The more I work with him the calmer and better behaved he is!

1. Rabbit



3. Brush

4. 4-H



5. Water





6. Cage/Pen



- 7. Medicine





8. Toenails



Housing

1. What type of housing do you use? (Check all that you use.)

U Wood

Wood and Wire

U Wire Cage

Other _____

Feeding

1. What kind of food do you use? (Check all that you feed.)

Pellets	Carrots
Fresh Water	Apples
Grass	Hay
Other Grains	Other


2. When do you feed your rabbit(s): (Check all that apply.)

Morning	A mail
Noon	
Afternoon	And the second s
Evening	
Other	

3. The most important item to give your rabbit is:

Rabbit Equipment

Match the rabbit equipment with the pictures. **HINT:** Not all words will be used.



- C. Waterer
- E. Carrying Box
- G. Cage

- D. Feeder
- F. Tattoo Box
- H. Box

Rabbit Glossary

Word Search


T T	т <i>г</i>	٦ <i>٢</i>	T 7	-	T	т.т	т.т	тт		тт	Ъ	T	Б	a	
U	K	Х	Y	J	R	W	W	Н	Z	Н	В	Р	R	G	
Т	0	Ι	D	Ε	R	Α	В	В	Ι	Т	С	Α	Y	Q	
В	R	Ι	Т	В	Κ	F	Μ	L	Т	Ε	Κ	L	Y	G	
Q	Ρ	Т	U	R	Ρ	С	Т	А	S	D	J	W	Т	F	
Η	Ι	Ν	А	Ε	Q	Т	U	J	Ε	Q	V	Ε	А	W	
L	Ν	С	R	Ε	W	Κ	А	В	Ν	S	J	D	Κ	J	
Y	Κ	Y	W	D	L	Ζ	Т	Т	Ζ	R	Ρ	Q	Ε	D	
G	Κ	Η	А	Ι	S	R	В	W	Т	Ε	F	Ε	V	Х	
G	Ν	Ι	S	R	U	Ν	R	L	D	0	Κ	Κ	Κ	Ρ	
В	М	Ι	0	J	J	S	R	Ι	С	Η	0	V	S	Y	
В	V	D	Ν	Q	K	А	G	Η	D	С	0	С	W	U	
В	W	Х	Ζ	А	S	R	D	0	Ε	L	S	G	J	S	
Т	Т	Х	В	W	Ε	С	Ε	М	G	Ι	Т	М	Η	А	
Ε	S	J	С	Ε	Ν	W	Η	С	Т	U	Η	Ι	Т	Η	
Y	Ε	Ε	K	S	Т	F	L	K	0	G	D	J	Y	L	
BOX DOE NURSIN						G									
BREED HUTCH PEDIGR						GR	EE								
BUCK KIT RABBIT															
	BUNNY LITTER TATTOO														
DEWLAP NEST WEANIN							G								
DEVVLAP						INEOI									



Showing Your Rabbit

One of the best things about raising a 4-H project rabbit is the shows! When you take your rabbit to a show the judge might ask you some questions so it's best to be prepared and know the answers before you get to a show. Answer each question below so you'll be ready to show!

In the spaces below write down questions a judge has asked you that you didn't know, so you can use them to study for the next show! Don't forget to find out the answers!



A photo of each project animal can be attached to this page.

