Big Sarah's Little Boots Unit Study



Printable Pack

© 2014 by Tabitha Philen — Meet Penny

www.MeetPenny.com

All rights reserved. No part of this book may be reproduced, stored in a retrieval system, or transmit- ted in any form by any means—electronic, mechanical, photocopy, recording or otherwise—without prior permission of the publisher, except as provided by U.S. copyright law.

YOU MAY:

- W Use these files for personal use ONLY.
- M Download the files to your personal computer.
- Print as many copies as you would like to use.
- M Direct others to our shop on CurrClick.com.


YOU MAY NOT:

- M Edit any of the printables.
- M Share my files with anyone else.
- Store them on any website or forum.
- M Claim them as your own.
- Print and sell/distribute to others.


Water Words

Can you make a list of words that help us imagine the different sounds water can make?

squish	, ker	splat,	<u>, </u>	



Matching and Memory Game



My Story

Write a story about a time when you grew out of a favourite thing or lost something very special to you. How did you feel? What happened? How did you solve the problem?

Title	

Making Comparisons


One of the reasons that Sarah loves her boots is the way they look. "They were as shiny as a wet slicker and as yellow as a bathtub duck." When we share our special stories with other people we often compare things to help people understand us better. Practice making your own comparisons.

is loud as	e soft like	
It was as loud as	They were soft like	He was as red as

Making Size Comparisons

How do you change a word so that you can use it to compare sizes? You add different endings to the words. Let's look at how adding the endings "er" and "est" change the meaning of the words and help you compare things. The first one is done for you.


big	bigger	biggest
small		
short		
tall		
hard		



COLORING BOOK



Clip Art credit - Dollar Photo Made by Marching To A Different Drummer exclusively for Meet Penny



(Draw a picture of your family and line them up from tallest to shortest as you draw them.)